capetown Resilence Strategy





CITY OF CAPE TOWN ISIXEKO SASEKAPA STAD KAAPSTAD



Table of contents

Introduction What is resilience? Prioritised shocks and stresses Learning resilience lessons from the drou Profile of Cape Town 100RC: A network of cities building resilie Inspiration from the network Developing the Resilience Strategy Overview of the strategy developme The City Resilience Framework Our resilience challenge Organisational commitment to resilient Capetonian commitment to resilient Strategy overview. Guide to reading the resilience action

Pillar 1: Compassionate, holistically-hea

Goal 1.1: Increase awareness, Acce Goal 1.2: Embrace a more holistic a the cycle of violence and Goal 1.3: Combat discrimination an Goal 1.4: Promote a culture of health

Pillar 2: Connected, climate-adaptive ci

Goal 2.1: Grow partnerships that stree Goal 2.2 Engage communities and Goal 2.3: Build climate resilience..... Goal 2.4: Innovate for improved cor settlements.....

Pillar 3: Capable, job-creating city

Goal 3.1: Foster green economic gra Goal 3.2: Enable enterprise develop Goal 3.3: Connect the workforce wit Goal 3.4: Collaborate with business

Pillar 4: Collectively, shock-ready city....

Goal 4.1: Future-proof urban system Goal 4.2: Strengthen individual, fam Goal 4.3: Encourage responsible inv Goal 4.4: Explore expanded options shock events.....

Pillar 5: Collaborative, forward-looking

Goal 5.1: Develop and approve por dividend Goal 5.2: Mainstream resilience in c Goal 5.3: Enhance knowledge man Goal 5.4: Monitor and evaluate resil

Annexures

Annexure 1: The City Resilience Fran Annexure 2: The City Resilience Inde Annexure 3: Interdependencies of th Annexure 4: Summary of actions inc Annexure 5: Qualities of a resilient of Annexure 6: Alignment with other pl Annexure 8: List of abbreviations Annexure 9: End notes.....



The Resilience Strategy was approved by Council on 22 August 2019 (Item C04/08/19)

Unless otherwise noted, all photos are courtesy City of Cape Town.

ught: A whole city responds	
ence	
ence	
ent process	
en process	
ience	
ce	
	26
ions	28
Ithy city	30
ess to, and uptake of mental health support	32
approach to policing and crime prevention to break	
l decrease recidivism rates and trauma	36
nd build social cohesion	44
th that increases well-being and decreases trauma	49
ity	54
engthen transportation systems and improve mobility	
the private sector to improve public spaces	60
	67
nditions, service delivery, and wellbeing in informal	
owth	
oment in the informal economy	
ith a changing economy	
to achieve a resilient local economy	
15	
nily & community resilience	
s for accessing funding mechanisms for	12
s for accessing funding mechanisms for	15
City	
rtfolios of projects that maximise the resilience	10
	20
tity decision-making	
agement and data use	
lience outcomes1	
	38
mework	38
ex (CRI)1	39
he resilience-building actions in the strategy1	41
cluding alignment with SDGS1	
:ity1	
lans and strategies1	52
	54

Acknowledgements

The City of Cape Town is grateful to 100 Resilient Cities (100RC), pioneered by the Rockefeller Foundation, for a grant that supported the development of the Cape Town Resilience Strategy. The City is proud to have been selected from over a thousand cities from around the world to be part of this network committed to building urban resilience.

City Resilience Department

Gareth Morgan	Megan Williams
Cayley Green	Lerato Skade
Strategy partner	
Arup	
City Stakeholders	
Section 79 Committee on	City Department of
Sustainability and Resilience	Policy and Strategy City Department of
Section 79 Committee on Corporate Services	Organisational Effectiveness and Innovation
The Mayoral Committee Member for Corporate Services	City Department of Communication
The Executive Directors of the City of Cape Town	City Public Participation Unit

Community, business and academic stakeholders

The Cape Town Resilience Strategy is a product of considerable stakeholder engagement both during the development of the Preliminary Resilience Assessment for Cape Town and in the validating of the draft Cape Town Resilience Strategy. The Resilience Department is appreciative to the more than 11 000 Capetonians who agreed to be interviewed in the face-toface interviews during January and February 2018, and to the approximately 200 thematic experts from community-based organisations, non-governmental organisations, business, academia and other spheres of government who shared their insights and advice during various stages of the strategy development process.


Organisations that supported the strategy development process

African Centre for Cities, University of Cape Town	GreenCape
	Cape Investor Centre
Western Cape Economic Development Partnership	Slum Dwellers International

The City interacted with the following 100RC cities during the strategy development process

The Hague; Boulder; Los Angeles; Mexico City; Accra; Paynesville; Lagos; Salvador; Chennai; Montevideo; Addis Ababa; New York; San Francisco; Greater Manchester; Miami and the Beaches

A message from the Executive Mayor



Governance in the urban environment is becoming increasingly complex and Cape Town is not unique in this regard. Cities around the world are confronted by multiple challenges including climate change, rapid urbanisation, technological advancement and globalisation. Within this environment characterised by volatility and uncertainty, we are compelled to respond to a number of critical duties, including creating an enabling environment for job creation and overcoming the spatial injustices of our divided past.

We have a range of important projects and programmes laid out in the City's Integrated Development Plan (IDP) which attempt to meet the aspirations and needs of all the residents of our city. We are sometimes faced with unpredictable challenges, like we were with the drought. Thanks to our implemented water-saving strategies and the collective effort of over four million Capetonians, we were able to safely navigate that difficult time, with Cape Town displaying high resilience capabilities. However, we need to constantly work at improving resilience as the nature and impact of other shock events in our future may test us in different ways. For this reason, we need to continually build resilience into our governance systems to ensure that we become better at adapting and thriving.

Resilience is a guiding principle of the IDP. I welcome the approval by Council of the first ever Cape Town Resilience Strategy, which gives guidance on how the City and the whole of society can build resilience to shocks and chronic stresses relevant to Cape Town. Contained in this strategy are actions that government, households, businesses and civil society organisations can contribute to.

With this strategy we join a unique group of cities around the world under the 100 Resilient Cities (100RC) Network, committed to confronting the environmental, social and economic challenges of the 21st century. I am grateful to 100RC for its support in developing this strategy.

Alderman Dan Plato EXECUTIVE MAYOR OF CAPE TOWN



The Cape Town Resilience Strategy is an innovative roadmap for a city that is simultaneously responding to the challenges and opportunities of globalisation, urbanisation, rapid technological advancement and climate change. It is the culmination of years of effort and testing of resilience-practice methodologies in a range of ways, not least during Cape Town's recent drought. From a governance perspective, this strategy implores us to improve our understanding of the interdependencies

between shocks and stresses in our city and work on robust programmes to not only ameliorate their effects but find the resilience dividends within our actions.

I wish to acknowledge the support and contributions of the Executive Mayor, the Mayoral Committee Member for Corporate Services, the Mayoral Committee, the City Manager, my fellow Executive Directors, the Chairperson of the Portfolio Committee on Corporate Services, the Chairperson of the former transversal Committee on Sustainability and Resilience, as well as all councillors who have served on these committees, for enriching the strategy development process. Further, while this strategy was led by the City, it included the insights of a range of partners and stakeholders from across society, all of whom I wish to thank for their significant contributions.

I am appreciative of the hard work of the members of the Resilience Department, under the leadership of Gareth Morgan. Director: Resilience, to produce this world-class strategy document. I am grateful for the support that we received from 100 Resilient Cities, pioneered by the Rockefeller Foundation, over the past two years. The City has benefitted significantly from the tools and city-to-city connections offered by 100RC for the purpose of developing a robust strategy. In particular, I would like to pay tribute to Dana Omran, Liz Agbor-Tabi, Martine Sobey, and Katrin Bruebach from 100RC who provided constant advice and friendship during this journey. They will always be friends of Cape Town.

I am confident that the actions contained in the Cape Town Resilience Strategy, when implemented, will tangibly improve both the resilience of the City of Cape Town metropolitan government and the households and businesses of our city.

> Craig Kesson CHIEF RESILIENCE OFFICER CHIEF DATA OFFICER AND EXECUTIVE DIRECTOR: CORPORATE SERVICES



This Resilience Strategy takes the critical step of recognizing Cape Town's numerous and attractive assets and leadership to date, while simultaneously acknowledging the spatial, economic and social legacy of its apartheid past. When we embarked on this journey, we set the goal of developing an inclusive strategy that was written for and by Capetonians and I am tremendously proud of the result. This work is the product of broad engagement with over 11 000 local residents (mostly living in informal settlements), community leaders, and other stakeholders from across different sectors, and represents a blueprint for a more inclusive way of urban planning.

With the Cape Town Resilience Strategy, the city has set itself on a course to foster thoughtful and strong systems and planning that account for the city's entire urban ecosystem. It addresses not only the known and potential shocks, such as drought, fire and civil unrest, but also its chronic stresses, such as crime, violence, poverty, inequality and climate change - continuous pressures that erode the urban fabric and exacerbate the major shocks when they do occur.

As you will see in the pages that follow, the Cape Town Resilience Strategy offers new, tangible ideas for placing Capetonians and the environment at the center of governance and growth. Five pillars, 20 goals and 75 actions put forth an ambitious agenda for becoming a more resilient city. A number of important initiatives will set the city on a path for success - including increasing awareness about non-psychotic mental illness through a targeted communications campaign, growing the number of neighborhood safety teams, supporting a Greater Cape Town Water Fund to augment the water supply, and leveraging special economic zones to cultivate the green economy while promoting economic mobility, among others.

This work would not have been possible without the leadership and dedication of Chief Resilience Officer Craig Kesson, Director of Resilience Gareth Morgan and their wider team. We are also grateful for the support of senior leadership from across the City of Cape Town. Their collective efforts helped to produce a best in class strategy that is an example for the region and our entire global network.

While the release of the Cape Town Resilience Strategy marks a critical milestone in the city's resilience journey, we recognize that the work is far from over. Great commitment from government, partners and residents is required to implement these actions, and we look forward to watching this work continue in the months and years to come.

On behalf of the entire 100 Resilient Cities team, congratulations to Mayor Plato and the City of Cape Town on the release of the Cape Town Resilience Strategy. This roadmap for resilience is a major milestone for the City, offering a bold vision for a Cape Town that is compassionate, connected, capable, and which leverages the collective wisdom of its residents, communities, and institutions to respond to current and future challenges.

> Dana Omran MANAGING DIRECTOR 100 RESILIENT CITIES

Introduction

The Cape Town Resilience Strategy is being adopted in the aftermath of the worst drought that the city-region has confronted in recorded history. Three years of dramatically low rainfall, exacerbated by climate change,¹ presented the possibility of Cape Town running out of water. This episode severely tested the resilience of our city and its people. Through a comprehensive societal response, mainly due to the heroic efforts of households and businesses to reduce consumption, the worst-case scenario was avoided.

While Cape Town showed a strong capacity for resilience in the face of drought, it would be less easy to argue that the city is objectively resilient to drought. What if there had been a fourth year of low rainfall? What if certain sectors, already strained by chronic issues such as food insecurity and unemployment, suffered from an unprecedented collapse in the midst of the drought? We must reflect and learn from our challenges, take new actions to improve resilience, and apply new knowledge and innovative solutions to future shock events.

It is in this context that the Cape Town Resilience Strategy offers a roadmap for a 21st century metropolis. Cape Town is a vibrant city, home to a diversity of people, many of whom were born and raised here, and many of whom migrated here, drawn by the opportunities that our city has to offer. Cape Town is also the destination of hundreds of thousands of visitors every year who come to experience our world class beaches, mountains, vineyards and culture. Tempering this vibrancy and opportunity are a range of system-wide challenges posed by one-time shocks



PILLAR 1: Compassionate, holistically-healthy city

Apartheid, high crime rates, substance abuse, and poverty. The legacies of these challenges

have culminated in a base level of trauma faced by Capetonians in all parts of society. This has resulted in a high incidence of mental health disorders – which often exacerbates the quadruple burden of disease. This pillar focuses on a more holistic approach to building a healthier city, including improving access to mental health services and affordable, nutritious food, strengthening social cohesion, and ensuring that children have the best possible start to life, with the intention of disrupting the intergenerational transfer of trauma.



Five pillars form the core

of Resilient Cape Town:

PILLAR 2: Connected, climate-adaptive city

Cape Town's unique geography makes our city very vulnerable to the impacts of climate change.

These impacts, which can manifest as a variety of shock events, are known to be multiplied by existing societal stresses such as poverty, food insecurity and a lack of social cohesion. In this vein, the residents of informal settlements and backyards are often the most vulnerable to climate-related shock events. This pillar focuses on overcoming the spatial legacies of our divided past through partnership at all scales – community, city and regional – allowing us to enact climate adaptive measures that simultaneously build urban resilience, with co-benefits that include improved mobility, place-making and social cohesion. and continuous stresses. We see the legacy of apartheid manifested in high inequality, spatial divides and a lack of social cohesion. At the tip of Africa, we are a city exposed to extreme weather and our 307 km of coastline lies at the mercy of the ocean. As climate change intensifies, we are becoming increasingly vulnerable to weather-related shock events, in particular increased heat and decreased rainfall, and the chronic stresses in our city will exacerbate the effects of these shocks when they do occur.

Since the dawn of democracy in 1994, we have made great progress as a city to improve the lives of Capetonians. Yet, the future is ever-changing and more action is needed. A central focus of this Strategy is the need to partner across government, business, community organisations, academia

PILLAR 3: Capable, job-creating city

The performance of the Cape Town economy, and its ability to create jobs, is heavily intertwined with

national and global trends. The impacts of climate change can result in resource constraints, while a variety of shock events – from a cyberattack to infrastructure failure – can affect supply chains and productivity. Rapid technological change has the potential to exclude more work seekers from the economy, while globalisation and increased connectivity makes the environment for attracting new investment more competitive. This pillar focuses on building resilience for the purpose of sustaining and growing new opportunities in the context of change. A resilient city, working to overcome its risks and turning them into new market advantages, is an attractive city for growth and new investment.

PILLAR 4: Collectively shock-ready city

The nature of a rapidly changing urban environment impacted by climate change, urbanisation, rapid

technological change and globalisation means that the nature of shocks that can impact Cape Town are varied beyond those that we are commonly prepared for, and they can be more complex in terms of scale and impact considering the continuous stresses that are pervasive in our city. This pillar focuses on preparing capabilities for some new, known shocks that could impact us in the future, but more broadly works to build the capacity of individuals, households and communities to respond to shocks, no matter what kind of shocks may occur, with particular focus on vulnerable households and communities.² and households to build our collective resilience. This is a Strategy for everyone, by everyone. It is a Strategy which aims to strengthen Cape Town against the sudden potential shocks of the future – from storm surge and flooding to cyberattacks – while addressing the underlying chronic stresses which weaken our ability to respond, such as unemployment, climate change and trauma.

The pages that follow reflect the input of thousands of Capetonians who were consulted over the past two years. This is our invitation and our commitment to partner with each Capetonian as we build a more resilient future together.



PILLAR 5: Collaborative, forward-looking City

The City government operates in a complex legislative environment with limited resources. It has an

extensive service offering to Capetonians and a number of transformational goals set out in the Integrated Development Plan (IDP), but is cognisant of the fact that shocks and stresses can negatively affect its ability to deliver these services and goals. This pillar focuses on how the City government will work with other spheres of government and organisations to improve the functioning of certain key city systems. It also focuses on how the City government will work with partners such as data and technology providers, modelers and researchers, to be reflective after shock events and to mainstream resilience into planning and decision-making.

What is Resilience?

Resilience is "the capacity of individuals, communities, institutions, businesses and systems in a city to survive, adapt and thrive³ no matter what kind of chronic stresses and acute shocks they experience."4



city on a day-to-day or cyclical basis, that threaten a city, for example, for example, high unemployment, drought, fires, floods, diseases inadequate public transport systems, endemic violence, food insecurity and substance abuse.

4

Chronic stresses weaken the fabric of a Acute shocks are sudden sharp events outbreaks and infrastructure failure.⁵

Disruptions or disasters of any sort, whether regional or distinctly local in scope, short or long in time scale, can be costly to those they impact. They can result in the loss of livelihoods, severely impact citizens' mental health, result in injuries and death, and drive apart communities. Where Capetonians are already living with chronic challenges, the negative effects of a disaster or calamitous event are compounded, and in some cases the underlying challenge of a stress may trigger a shock if left unaddressed.

Building urban resilience therefore requires looking at a city holistically, understanding the interdependencies between shocks and stresses. Resilience is what helps cities adapt and transform in the face of these challenges, helping them to prepare for both the expected and the unexpected. Recognising this, resilience is a guiding principle and expected outcome of the most recent IDP.⁶

Cape Town's Resilience Strategy is a commitment to ensure that we thrive in the future regardless of the challenge. It does not seek in itself to direct how resilience should be built across all systems or thematic areas in the city, nor does it replace any existing City government strategy. It is a commitment to work together, with a common vision, across government departments, spheres of government and with individuals and organisations across the city as a whole.

Capetonians are at the heart of building resilience. We have emerged out of hundreds of years of racial oppression under colonialism and apartheid, and continually grapple with overcoming the legacies of our traumatic past. There is much work still to be done, especially with

regard to building city-wide social cohesion. Yet, at times we have been able to come together to confront a collective challenge, like our city did to drive down water consumption during the drought.

Building resilience is a dynamic process in a reality where the only thing that can be predicted with certainty is constant change. In this sense resilience differs from sustainability, for which there are objective measures of attainment. Resilience is hence better understood as a process, encompassing aspects of sustainability such as climate change adaptation, smart city development, integrated risk management and disaster preparedness. It cannot in reality be measured before a shock event and is best understood in the aftermath of such an event. A city, using all available knowledge and with the best available predictive capabilities, can only strive to overcome its vulnerabilities in order to be increasingly more resilient, making adjustments as and when new realities emerge.

Taking action to proactively manage our city's challenges and interdependencies and leveraging our resources and investments towards resilience-building initiatives, will ultimately produce multiple benefits. This is known as "the resilience dividend", the "sum of the benefits, over time, from project investment based on resilience principles compared to one that is not. It is the difference in value between a resilience approach and business-as-usual the 'bonus' we receive from investing in a project designed to build resilience."7 Using an integrated approach to planning for disruptions, even if they do not occur, can create new opportunities that offer social, environmental and economic benefits for our city and people.



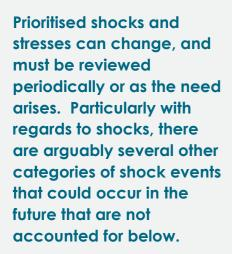
Prioritised shocks and stresses

Urbanisation, globalisation, rapid technological advancement and climate change mean that Cape Town's key systems are increasingly interdependent with other parts of the region, the country and the rest of the world, and are also potentially more vulnerable to disruption. A holistic approach to risk is required – not simply preparing for shocks, but understanding how stresses impact on the ability of our city to thrive and respond in moments of shock.

Below is a list of prioritised shocks and stresses to which the Resilience Strategy most acutely responds. A longer list of shocks and stresses, determined after extensive public participation at the beginning of the strategy development process features in the Preliminary Resilience Assessment (PRA) for Cape Town.⁸

PRIORITISED STRESSES

PRIORITISED SHOCKS



This does not imply that the **Resilience Strategy has no** response. Many of the actions in this strategy are intended to respond to both known and unknown shock or stress events.



In an increasingly connected world we face the reality of exponential advances in the mechanisms of a cyber-attack. Our utilities are specific high-risk areas, as is the personal-, individual- and household level information that the City aovernment holds. The impact of cyber-attack on small businesses is also particularly severe.



From 2015 to 2018, Cape Town experienced the worst drought in its recorded history. Climate change has increased the likelihood of more frequent and intense droughts in the future.

INFRASTRUCTURE FAILURE

Cape Town must maintain a balance between building new infrastructure for growth as well as servicing and replacing existing gaing infrastructure. Some of this infrastructure is owned by spheres of government other than the City. At the moment the most critical failures in operations are being experienced by Metrorail.



CIVIL LINRES

Service delivery-related issues, illegal land occupations, and income inequality between Capetonians can manifest in unrest and protest action. These protests are usually localised in their reach, but the prospect of widespread, simultaneous, multiple location protests is an increasing risk when one overlays a variety of shock events and continuous stresses at the same time.



Cape Town has experienced the devastating effects of load shedding in recent years due to the inability of the national electricity utility, Eskom, to match supply with demand. Cape Town's electricity supply comes almost entirely from Eskom, hence it is vulnerable to that entity's chronic operational and sustainability issues.



RAINFALL FLOODING

Flooding affects a large number of Capetonians living in informal settlements. Due to climate change. Cape Town is expected to have more frequent and intense flood events in the future, which can impact large tracts of the city.

డ్సి:

GALE-FORCE WINDS

Gale-force winds are common in Cape Town. South-easterly or southerly agle-force winds may blow for days in a row during the summer months and can also be severe during winter storms. They can uproot trees, tear down power lines, blow roofs off and knock people down in streets. People living in informal settlements are most vulnerable to agle-force winds.



ECONOMIC CRISES

Cape Town's economy is fully intertwined with the national and alobal economies. The direct impacts of financial crises in a alobalised world are most acutely experienced by the poorest segments of our population through job losses and inflation.



The threat and impact of fires in Cape Town are most acutely experienced through informal settlement fires, which displace large portions of communities, and through wildfires in the mountainous areas that surround Cape Town, on which the urban edge interacts frequently.



Increased incidences of extreme heat events as a result of climate change are a distinct possibility for Cape Town. The impact of heat waves on vulnerable people, particularly the elderly and young children, can be particularly severe. Multi-day heat events can result in deaths and are a contributing factor to wildfires.



CLIMATE CHANGE

Climate change impacts Cape Town in a number of ways and exacerbates the occurrence and severity of extreme weather events such as droughts, heat waves and storms. Cape Town also has large coastal areas and low-lying residential areas that may be impacted by future sea level rise.

0	5

CRIME AND VIOLENCE

Cape Town ranks among the top 15 most violent cities in the world.⁹ Areas in Cape Town like Nyanga and Khayelitsha have some of the highest murder rates in the country. Rape, murder and serious contact crimes are very high in the city. Gang violence is high in certain communities with innocent bystanders sometimes killed or injured in crossfire.

INFORMAL SETTLEMENTS

A large portion of Cape Town's population resides in more than 200 informal settlements. Providing formal housing opportunities is relatively slow, and there is a significant backlog, hence there is now a concerted effort going into upgrading informal settlements. However, informal settlements continue to expand and their residents are particularly prone to the negative impacts of shock events.



continues through the legacy of apartheid spatial planning and high income inequality, making interaction between people of different races and socio-economic classes more challenging.

(!) FOOD INSECURITY

For many poor and vulnerable Capetonians, the ability to put food on the table is a daily challenge. At the same time, in light of climate change-related shocks, like the recent drought, ongoing food security is of crucial importance to Cape Town's resilience.



INSECURE MUNICIPAL FINANCES

The sustainability of municipal revenue is a constant challenge and is impacted upon by City resource constraints. technological change and rapid urbanisation. Off-grid water and energy solutions, which are desirable for the purposes of enhancing household and business resilience reduce revenue streams to the City. Unfunded mandates from other spheres of government also increase pressure on the City fiscus.

POVERTY AND INEQUALITY

The proportion of households living in poverty¹⁰ stands at 28,2%¹¹. Poverty has multiple dimensions, and consists of several aspects that contribute to deprivation, including inadequate and/or insecure income, poor health, a low living standard, and disempowerment. Coloured and black African Capetonians predominate among the poorest households.



With sustained inward migration into Cape Town, more and more people are looking for opportunities in the urban centre. This puts additional strain on the ability of people to access services. jobs and housing opportunities.

Cape Town's lack of social cohesion





SUBSTANCE ABUSE

Drug and alcohol abuse are both very prevalent in Cape Town. This is especially true in poorer residential areas and is often linked to high levels of unemployment and poverty. Drug abuse also has a direct link to crime, while alcohol abuse is linked to domestic violence



TRAFFIC CONGESTION

Cape Town is the most congested city in South Africa and ranks 48th in the world.¹² This is exacerbated by the fact that safe and reliable public transport is not offered uniformly across the city. It can be further worsened by shock events such as rainfall flooding and storm surges.



TRAUMA

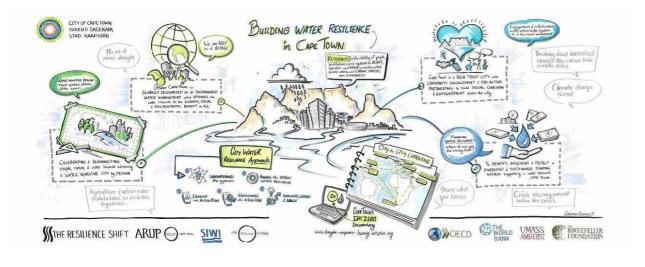
Given the high rates of crime, violence and poverty experienced on a daily basis by many citizens, trauma and mental health conditions are prevalent. There is still a significant stigma associated with mental health challenges and there are insufficient support mechanisms in the public sector for people living with these challenges. As a result, we have a lack of psychological resilience in our society.



UNEMPLOYMENT

Even though Cape Town's unemployment figure at 21,2% is slightly better than the national figure, when compared to global cities in both developed and emerging economies, it remains very high and is of significant concern.

Learning resilience lessons from the drought: A whole city responds



The extreme drought shock from which Cape Town is emerging has tested the adaptive capabilities of the cityregion since 2015. It was during this period that the City government contemplated the prospect of turning off parts of the reticulation system, a scenario which came to be known as Day Zero. Capetonians responded to the challenge – driving down water consumption by more than 50% when compared with pre-drought levels, an overwhelming contribution to avoiding the projected Day Zero of 2018.13 With the crisis contained, the entire experience has served as a strong wake-up call for the extremity of drought events that are expected to become more frequent in the south-western Cape in the years ahead, particularly under conditions of climate change. The drought also offers much to reflect upon when considering the broader resilience challenges of Cape Town.

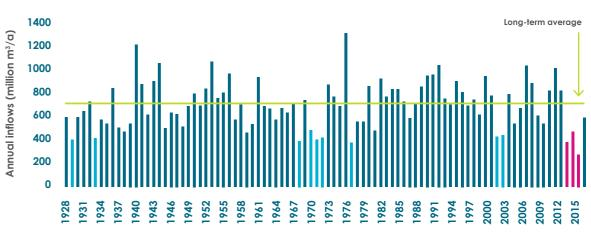
The shock to Cape Town's water system can be traced back to a complex confluence of events. From 2015 to 2017, the dam catchment area, known as the Western Cape Water Supply System (WCWSS), suffered its driest three-year period since the 1930s (see figure 1). It was a particularly rare event in severity; the best estimate of the return interval of a similar drought is over 300 years.¹⁴ See figure 1 to locate the recent drought within other rainfall years.

Near exclusive reliance on surface water from rainfall makes Cape Town and its surrounds very vulnerable to drought shocks of this extremity. The City's predominant lever of response was to increase water restrictions, which were first instituted at the beginning of 2016 and progressively increased into early 2017.¹⁵ However, the drought increased in intensity, and by mid-2017 it was clear that there would be a third consecutive year of very low rainfall.

The City government began to grapple more intently with uncertainty in the system. Developing a portfolio response to the drought, the City analysed a wide variety of risks and proposed a comprehensive set of emergency, tactical and strategic actions, including interventions related to both water demand and supply. A highly ambitious consumption target of 500 mega litres a day was set and several new small-scale augmentation projects were packaged and implemented, which resulted in a small amount of additional water being brought into the system relatively quickly.

Meanwhile Capetonians, in households and businesses, were doing remarkable things to contribute to the drought response. We replaced lawns and water-sensitive plants with alternatives requiring less water. We took very short showers and collected the arevwater for use in toilet flushing. We invested in water-saving devices such as low-flow taps, water-efficient shower heads, and smaller toilet cisterns. Capetonians who had the means to do so, installed rainwater harvesting tanks and drilled boreholes. A few corporates even went entirely off-grid, turning to groundwater or desalination. New businesses emerged that offered water saving solutions, demonstrating a noteworthy entrepreneurial spirit. This impressive collective response led to consumption levels below 600 mega litres a day towards the end of 2017.

The goal of 500 mega litre total consumption nevertheless remained elusive and Day Zero marched forward. This necessitated business continuity planning by all spheres of aovernment, businesses and communities for what would need to happen should the reticulation system be turned off. The City and provincial governments worked tirelessly with businesses to share available information, hear concerns and tweak plans. Business groups developed



their own task teams. Neighbourhood watches and other community organisations developed responses unique to their own communities. Cape Town was becoming a shock-ready city.

Far from seamless, this process relied on Capetonians across the private sector, communities and government to operate under some degree of uncertainty. Information was not always readily available, and government accepted regular criticism. But the public sector was also becoming better at partnering.

Beginning in late 2017 and continuing through 2018, the City government increased its investment in mechanisms to manage water pressure on a zone-by-zone basis using smart process controllers. This led to a reduction in water consumption by a further 50 megalitres a day by early 2018, and as much as 70 megalitres a day by the end of that year. It was one of the final pieces of the response that enabled the consumption to drop below 550 meag litres a day by February 2018, a position held fairly consistently throughout 2018.

The Day Zero campaian, which heightened in intensity in January 2018, along with higher water tariffs, contributed to restrictions were gradually lessened. Water consumption is even further reductions in water consumption. At this point, unlikely to return to pre-drought levels. improved information sharing on a weekly basis allowed Capetonians to understand dam behaviour and the Many of the lessons from the drought are valuable when relationship between consumption against various rainfall applied to any shock or stress event. The challenge we face scenarios. This also coincided with the first publication of is whether Cape Town can become a permanently shockthe Water Outlook, which allowed business in particular to ready city. Can we take lessons from the drought while make more improved investment decisions of their own. they are still fresh and use them to address other societal Capetonians were becoming more empowered, even stresses? In the below table, lessons from the drought are though Day Zero was still a high possibility. positioned against the five pillars of the Resilience Strategy.

12

Hydrological year (starting year)

By February 2018 the adaptive capabilities of Cape Town were stretched to the maximum. Nearly every resident understood the implications. By partnering with other large users in the water system, the City received a considerable water transfer from a private agricultural association good fortune that revealed the value of collective action. This, along with the regular attainment of daily water consumption of close to 500 mega litres, as well as a few early rains, resulted in the prospect of Day Zero being called off for 2018. And soon thereafter it was removed as a possibility for 2019 as well.

It was a trying time for all Capetonians. Negative international press hurt the city's investment profile, and tourist arrivals reduced. The City government's investment grade was downgraded by a major international credit rating agency off the back of driving down consumption and an expected revenue gap for the water utility.¹⁶

We will never know how Cape Town would have responded if indeed Day Zero had arrived. Thankfully Capetonians working together helped to avoid it showing strong resilience. During the whole of 2018, and into the early months of 2019, water-saving and efficiency behaviours endured, even as

esilience Pillar	Drought impacts multiplied by stresses	Successful actions by Capetonians and government to prepare for and defeat Day Zero	Lessons learnt from the drought relevant to most shock events
1 Compassionate, holistically- healthy city	Trauma Poverty and inequality	 Activation of neighbourhood watches, with focus on assisting vulnerable groups Donations of bottled water to vulnerable groups 	- Invest in people and communities
		- Household installation of rainwater tanks	- Integrate climate change into
2 Connected, climate-adaptive city	Climate change Food insecurity Rapid urbanisation	 and boreholes Capetonians driving down consumption in homes through conservation and use of grey water Creation of spring water collection points in communities Greater understanding of climate risk Advanced pressure management in the City reticulation system New water augmentation systems rapidly installed by the City 	planning - Build spare capacity for times of disruption
3 Capable, job- creating city	Unemployment	 Business continuity planning by businesses Innovative water saving products brought to market for consumers Increased use of treated effluent water for business processes Business driving down consumption and encouraging customers to do so too 	- Understand resource constraints and turn them into opportunities
4 Collectively, shock-ready city	Lack of social cohesion	 Critical Water Shortages Disaster Plan Disaster declarations and joint operations by local, provincial and national governments Day Zero communications campaign 	 Invest in partnerships Practice responding to worst case scenarios
5 Collaborative, forward-looking City	Insecure municipal finances	 City communications materials made open-source for business and community use Water restrictions and high water consumption tariffs Partnering with agricultural users to receive emergency transfer of water Sharing of regularly updated Water Outlooks by the City for improved decision making by partners 	 Strengthen leadership to enable flexible, adaptive decision-making Share information to build public trust Build systems and relationships of mutual accountability between spheres of government



Profile of Cape Town

Cape Town, located in the Western Cape province, is the legislative capital of South Africa. World renowned for its stunning beauty and biodiversity, it is one of the most popular tourist destinations in the world. It is the location of the iconic Table Mountain, one of the New7Wonders²² of Nature and the location of two UNESCO World Heritage sites, the Cape Floral Region and Robben Island.

It is the second most populous city in South Africa and the 10th most populous city in Africa. In 2018 the population of Cape Town was 4 322 031. From 2011 to 2016, Cape Town had the fourth highest annual population growth of all the metropolitan municipalities in South Africa, increasing from 1,5% between 2011 and 2012, to 1,6% between 2015 and 2016. This rapid urbanisation is largely the result of inward migration of South Africans, particularly from the Eastern Cape, Gauteng and other parts of the Western Cape.²³ A significant number of new migrants to Cape Town find residence in one of the city's many informal settlements.

Cape Town's continued growth will intensify the range of challenges it already faces including high levels of unemployment, substance abuse and crime. Simultaneously, Cape Town needs to overcome its inequitability, which is a legacy of the former apartheid system. Hence Cape Town requires a continued focus on physical and economic infrastructure as well as human capital development.

City size 2016	2 456 sq. km.
Population 2018	4 322 03117
Gender 2018	
Male	2 129 594 (49%)
Female	2 192 438 (51%)
Languages 2017	
Afrikaans	32%
isiXhosa	31%
English	31%
Other	2%
No. of households 2016	1 264 849
Household size 2016	3,17
Households living in poverty 2017	20%18
Median household income 2017	R8 000 ¹⁹
Unemployment 2018	21%20
Life expectancy ²¹ (Western Cape) ²⁰¹⁸	
Males	66%
Females	72%
Gini coefficient for Cape Town 2017	0,61

WESTERN CAPE PROVINCE

- StatsSA (2018), '2018 Mid-year Population Estimates', Statistics South Africa. Available at: http://www.statssa.gov.za/publications/P0302/P03022018.pdf, [Accessed: 21 January 2019]
- 2 This is the percentage of households with a monthly income of R3 500 or less. Source: 2017 General Household Survey, Statistics South Africa
- 3 StatsSA (2018), '2017 General Household Survey', Statistics South Africa. Available at: http://www.statssa.gov.za/publications/P0318/P03182017.pdf. [Accessed 21 January 2019]
- 4 StatsSA (2018), 'Quarterly Labour Force Survey Quarter 4: 2018', Statistics South Africa, 31 July, Available at: http://www.statssa.gov.za/publications/P0211/P02114thQuarter2018.pd [Accessed: 28 February 2019]
- StatsSA (2018), '2018 Mid-year Population Estimates', Statistics South Africa. Available at: http://www.statssa.gov.za/publications/P0302/P03022018.pdf. [Accessed: 21 January 2019].

Dakar senegal Lagos nigeria Paynesville Liberia Accra ghana

100RC: a network of cities building resilience

Cape Town was selected to be part of the 100 Resilient Cities (100RC) network, pioneered by the Rockefeller Foundation, in May 2016. This network comprises 100 cities from across the world that are each committed to building city resilience around the social, economic and physical challenges of the 21st century. Cape Town is one of ten African cities in the network. The other cities include Accra, Addis Ababa, Dakar, Durban, Kigali, Lagos, Luxor, Paynesville and Nairobi.

The 100RC network supports cities by financing and providing technical assistance, access to the services of global organisations, opportunities to exchange experiences and best practices among member cities, and access to tools for building resilience.



CITY OF CAPE TOWN



Durban SOUTH AFRICA

Cape Town SOUTH AFRICA

100RC CITIES IN AFRICA

Inspiration from the network

As a member of 100RC, Cape Town is exchanging ideas with cities worldwide about the most effective ways to build resilience. The development of the Cape Town Resilience Strategy and its associated actions has been enriched by various engagements with other cities across the 100RC network.

The cities listed below each have a resilience strategy in place and are taking actions relevant to the challenges we face in Cape Town.

> **Boulder** is conducting a food security assessment to ensure the resilience of the local food system.

Los Angeles is advancing collaborative policies that ensure immiarants, miarants and refugees feel welcome in all neighborhoods.

> Mexico City is developing methodologies for the inclusion of resilience in large infrastructure projects such as allocating 10 percent of the expenditures budget to building resilience.

in a Data CoLab in New York City along with San Francisco and Greater Manchester during which tangible data-related resilience actions were formulated.

Cape Town also participated

Boston is launching the Racism, Equity and Resilience Leadership Programme to incorporate racial equity and resilience into City policies and processes. **New York**

Data CoLab

Atlanta is documenting and sharing the stories of its 242 neighborhoods.

> Medellin is organising direct talks between communities and actors in conflict in order to strengthen scenarios of peace and achieve reconciliation.

Cali is developing programmes that use sport as an educational tool to help children and young people build social-emotional skills, avoid violence and lead healthy, peaceful lives.

Montevideo is developing a sustainable drainage network that will contribute to managing urban waters with a drainage approach.

around cyber security and are committed to an ongoing **Glasgow** is creating move into implementation of our opportunities for young respective strategies. resilience ambassadors to develop leadership skills, share learning and champion new resilience ideas. Thessaloniki is establishing a safe routes to school scheme using e-participation tools to crowdsource data, a set of physical measures, and policies to improve urban conditions along Rotterdam is school routes. developing a 21st century skills curriculum that provides a method for Amman is developing embedding resilience small-scale, low-cost into key city place-making curriculums. interventions that improve livability of the city and promote long-term change Addis Ababa Accra is developing Network Exchange supporting initiatives for enhancing the circular economy. Cape Town - SDI Network Exchange - Water Resilience CoLab

Also on the theme of water resilience, a collaboration laboratory (CoLab), was hosted in Cape Town in September 2018, during which local stakeholders engaged with stakeholders from Addis Ababa, Los Angeles and Mexico City and formulated several concrete actions that form part of this strategy.

co-developing the measures of urban water resilience, in a process called

Collaborations included

the City Water Resilience Framework and Approach, with several other cities including Amman, Greater Manchester, Mexico City, Miami, Rotterdam, and Thessaloniki.

Cape Town has developed an ongoing partnership with **The Hague**, which was selected to join 100RC at the same time as Cape Town was. In particular, we have shared knowledge and learnings

engagement and partnership as we

Cape Town also benefited from collaboration with Accra, Addis Ababa, Chennai, Lagos, Paynesville, Montevideo and Salvador at a **Network** Exchange in Addis Ababa around building resilience in the informal sectors in cities. Cape Town has thus far led this conversation within the network, and several actions in the Resilience Strategy intend to impact positively on building resilience in informal settlements and in the informal economy.

Surat is developing urban design and landscape interventions for increased permeability, reducing water runoff and facilitating groundwater recharge.

> Christchurch is developing community events and local information resources to help new residents build connections with people in their immediate communities.

Melbourne is undertaking urban greening and re-vegetation projects.

Developing the resilience strategy

The development of Cape Town's Resilience Strategy has gone through a number of phases and milestones. The process has been robust and inclusive. The processes and tools used in the development of the Strategy are similar to those used in other cities in the 100RC Network.

MAY

17 MAR

		Resilience Officer appointed in Mara Management Tea reports to the City champion of resili of the Resilience S Deputy Chief Resi members at prese	Chief Resilience Officer (CRO) was ch 2017. The CRO serves on the Executive am of the City government, the team that Manager. The CRO is the main ience, and has guided the development Strategy. The CRO is supported by a lience officer and four additional staff ent. The City has committed to a or this department with aims to increase ment over time.		Agenda setting workshop
'18	JAN-FEB	FEB			MAR
	Extensive public engagement to develop the Preliminary Resilience Assessment (PRA) and the City Resilience Index	Throughout the development of the Si stakeholder engagement has been u process over 11 000 face-to-face inte Capetonians living in informal settlem in order to understand the key shocks local citizens. In addition, over 140 the engaged across nine focus groups a interviews. Further, two community co obtain insights into how resilience cho community to community.	ndertaken. At the start of the erviews were conducted with tents and backyard dwellings s and stresses relevant to ematic experts were nd a number of one-on-one onversations were held to		PRA boot camp
	JUL	SEPT		ОСТ	NOV
		Resilience in Ser CoLab in and for Cape Town laid the the suresilier	RA for Cape Town was publicly launched otember 2018. It identified four enablers our discovery areas. ²⁴ This framework he foundation for the work conducted in ubsequent phase during which ence-building actions and pillars were ified and prioritised.	Data Colab in New York City	Opportunity Assessment Workshop
'19	JAN-FEB	MAY-JUN		AUG	
	Production of the draft Resilience Strategy	Public participation on the draft Resilience Strategy	The draft Resilience Strategy went through a public participation process in May and June 2019, which included validation workshops with many of the stakeholders who were engaged with at the start of the strategy process.		Resilience Strategy approved by Council on 22 August

SEPT

Strategy process launch



MAY-JUN

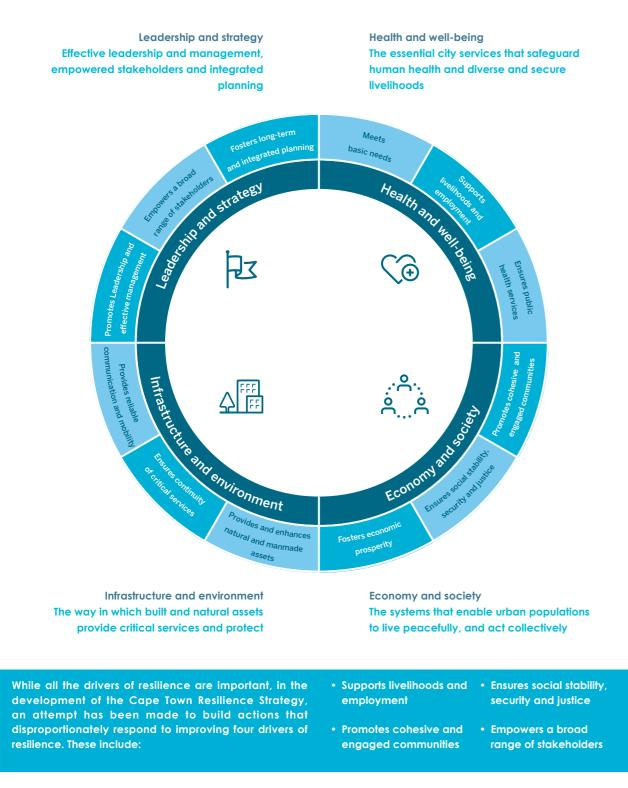
PRA presented to the Executive Management Team, Section 79 committee and Mayoral Committee

DEC

Informality Network Exchange in Addis Ababa

City Resilience Framework

The City Resilience Framework (CRF) is the conceptual lens through which a city can assess its resilience challenges and opportunities. The CRF consists of four dimensions, 12 drivers and 50 sub-drivers. See Annexure 2 for a visual representation of the CRF. The dimensions and drivers are explained below:



These drivers which require particular focus for resilience building in Cape Town were highlighted in a comprehensive qualitative and quantitative analysis performed using the City Resilience Index methodology (See Annexure 2).

Leadership and strategy

and effective urban management within government and civilcapable, and involved in their city. coordinproject coordin	ectoral plans and individual s with the city's vision to be nated and appropriate to address 's needs.

(A) Health and well-being

Meets basic needs	Supports livelihoods and employment	Ensures public health services
Particularly in times of crisis, ensure that people have access the basic resources necessary to survive.	Assist individuals to access diverse livelihood and employment opportunities, including access to business investment and social welfare.	Provide access to effective public healthcare and emergency services to safeguard physical and mental health.

Infrastructure and environment

Provides and enhances natural and manmade assets

Maintain protective natural and man- made assets that reduce the physical vulnerability of city systems.

Economy and society

communities

Ensures social stabi Promotes cohesive and engaged justice

Create a sense of collective identity and mutual support.

Ensure a comprehe approach to law er justice that fosters a and just society.

Ensures continuity of critical services	Provides reliable communication and mobility
Actively manage and enhance natural and man-made resources.	Provide a free flow of people, information, and goods.

ility, security and	Fosters economic prosperity
ensive and inclusive nforcement and a stable, secure,	Ensure the availability of funding and a vibrant economy as a result of diverse revenue streams, the ability to attract business investment, and contingency plans.

Our resilience challenge


A resilient Cape Town is a compassionate, connected, and capable city, where **Capetonians collaborate across** households, communities and institutions, to build collective responses to the current and future social, environmental and economic challenges.

In building a resilient Cape Town, we are cognisant that Cape Town is a city with complex underlying challenges that play out in the form of continuous stresses in society. We need to understand how shocks intersect with these stresses, resulting in the magnification of the impacts of shocks, particularly for the most vulnerable Capetonians.

Capetonians are at the center of building resilience in the city. While there are particular roles and responsibilities for the various spheres of government, most notably the City government, there are also roles for Capetonians whether in individual households, businesses or communities. It is the combined effort of all stakeholders that will contribute to overall city resilience.

Capetonians will be best prepared to respond to acute shocks and chronic stresses if there is stronger social cohesion in the city. This means Capetonians working together within and across communities. There is a huge effort required to overcome the legacies of apartheid, but ultimately social cohesion is achieved by the actions and attitudes of Capetonians. It is the ability to see the humanity in each other, to appreciate the numerous ways our lives are intertwined and to understand that pulling in the same direction makes us stronger. Building social cohesion means we have to make deliberate steps to break down real and perceived barriers that keep us apart. A few key questions arise here:

- How can we become a more welcoming and accepting city to people who differ from ourselves in one way or another?
- What can we do to increase equality in our city?
- What can each one of us do to mitigate the many continuous stresses like crime, food insecurity and unemployment that weaken the fabric of our society?



Capetonians showed during the worst periods of the recent drought that they are capable of rising together to confront a significant city-wide shock. The combined efforts by households and businesses to reduce water consumption helped to avoid Day Zero. As a city we cannot afford to lose the lessons learnt in the drought, both good and bad. They are relevant to responding to any number of other possible shocks. Two further key questions are therefore necessary to contemplate going forward:

- How can we learn from the drought to become a permanent shock-ready city?
- How can we replicate the same collective effort we displayed in responding to the drought shock to respond to continuous stresses like poverty and unemployment?

Organisational commitment to resilience

We invite all spheres of government, business, academia and community-based organisations to pledge to build their capacity to understand and manage vulnerabilities, interdependencies and risks for everyone in Cape Town.

By making this commitment you will ensure continuity and safety for local communities as well as customers and employees during disruptions. You will demonstrate innovation and leadership, and improve the wellbeing and prosperity of our city and its residents. You will reduce potential revenue and continuity impacts to your organisation.

You will also contribute to building Cape Town's resilience when your organisation acts to:

- Investigate and understand how shocks and stresses create city-wide and local place-based risks for your organisation
- Clarify your role in building Cape Town's resilience
- Engage in training and capacity building across your organisation
- Engage with the people in the city who are most impacted by your decisions

We invite all residents of Cape Town to actively participate in this strategy by taking simple actions to build our city's resilience. Everyone can understand and reduce their exposure to the risks arising from the shocks and stresses of Cape Town. You will contribute to building Cape Town's resilience when you:

- Establish a quick and easy network of support with three key contacts and neighbours
- Volunteer to support your community by joining a local community group or neighbourhood watch
- Use checklists of actions to make an emergency plan and share it with your support network
- Organise or participate in a community or neighbourhood event and get to know someone you do not already know

Organisational leaders are invited to lead these changes by taking up our 'city resilience commitment'. By adopting these directions, you and your organisation will manage risks and potential impacts arising from the key shocks and stresses of Cape Town.

- Develop an action plan for your organisation and adopt the directions for resilience
- Undertake action and investment in initiatives which strengthen resilience

Capetonian commitment to resilience

• Learn a new skill, such as first aid, that can help you, your family and community during a shock event

Strategy overview

The Resilience Strategy is comprised of five pillars, 20 goals and 75 actions. These actions are varied in intent and scope. Some actions are new, others have already been piloted and are worthy of further support and upscaling, while others are pre-existing and are being reframed to increase the resilience dividend.



opportunities.

resilient.

systems and silos.

Capetonians feel welcome, safe and accepted in our city and neighbourhoods.

Goal 1.1: Increase awareness, access to and uptake of mental health support

Goal 1.2: Embrace a more holistic approach to policing and crime prevention to break the cycle of violence and decrease recidivism rates and trauma

Goal 1.3: Combat discrimination and build social cohesion

Goal 1.4: Promote a culture of health that increases well-being and decreases trauma

Connected, climate-adaptive city

Capetonians work together to create place-based responses to shocks and stresses.

Goal 2.1: Grow partnerships that strengthen transportation systems and improve mobility

Goal 2.2: Engage communities and the private sector to improve public spaces

Goal 2.3: Build climate resilience

Goal 2.4: Innovate for improved conditions, service delivery, and well-being in informal settlements

Capable, job-creating city

Capetonians turn the challenges of resource constraints and rapidly evolving technology into new

Goal 3.1: Foster green economic growth

Goal 3.2: Enable enterprise development in the informal economy

Goal 3.3: Connect the workforce with a changing economy

Goal 3.4: Partner with businesses to achieve a resilient local economy

Collectively, shock-ready city

Capetonians prepare for, respond to, and recover from disasters while building back stronger and more

Goal 4.1 Future-proof urban systems

Goal 4.2 Strengthen individual, household and community resilience

Goal 4.3 Encourage responsible investment in household and business resilience

Goal 4.4 Explore funding mechanisms for shock events

Collaborative, forward-looking City

Our City government works collaboratively to mainstream applications of resilience across

Goal 5.1: Develop and approve portfolios of projects that maximise the resilience dividend

Goal 5.2: Mainstream resilience in decision-making

Goal 5.3: Enhance knowledge management and data-use

Goal 5.4: Monitor and evaluate resilience outcomes

Guide to reading the resilience actions

PILLAR

GOAL

The 75 actions in Cape Town's **Resilience Strategy follow a consistent** format. Each action has a title, desired outcome, a description and identifies the relevant acute shocks and chronic stresses it is responding to.

Each pillar is presented in a separate section, with the associated goals and actions thereunder. Actions are presented in individual tables.

A summary of the all actions in the strategy can be found in Annexure 4.

DESIRED OUTCOME

Each action has a desired outcome and a description, which includes why the action is needed and what steps will be taken.



in the strategy:

FLAGSHIP ACTION An action which has the potential to significantly change the resilience value of a whole system.

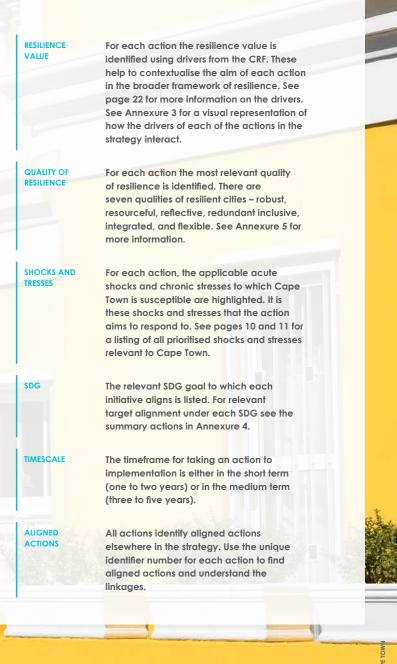
DEMONSTRABLE ACTION

ENABLING ACTION

There are three types of actions

An action which serves to show the high resilience value and impact of a concept or idea that has the potential to be replicated or scaled in the future. Often these ideas have been passed over before because of difficulty to assess the value or because they lack champions.

An action which seeks to mainstream a resilience lens or other resilience application across an existing system or thematic area.



PILLAR 1

Compassionate, holistically-healthy city

VISION

Capetonians feel welcome, safe and accepted in our city and neighbourhoods

The health of Capetonians, both physical and mental well-being, is a critical component of building a resilient city. At the very heart of Cape Town's resilience capabilities are its people, households and communities. The best measure of how we are doing in building resilient Capetonians is the extent to which our children are nurtured, included, active, healthy, achieving and safe. The thriving child is a good indication that we are overcoming intergenerational trauma in our city.

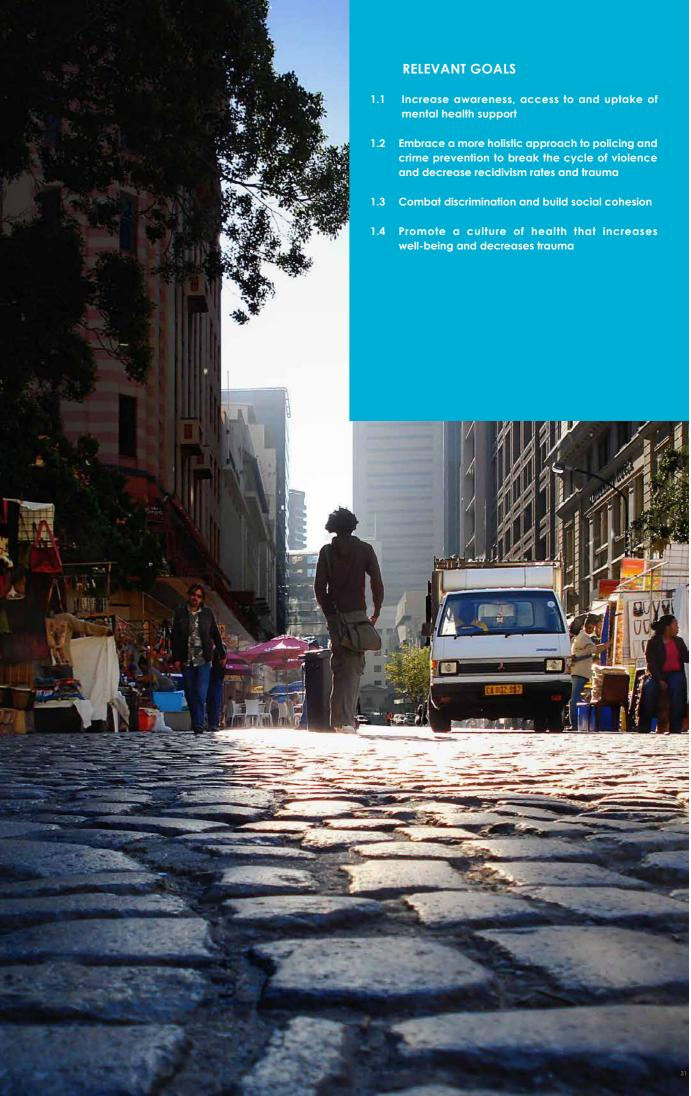
Particularly during times of extreme shock events, it is the strength of a city's social fabric that allows the city to survive, adapt and thrive. No matter how highly capacitated the state is to respond to shocks, it is ultimately ordinary people doing extraordinary things that determines how resilient a city is.

Various spheres of government, most notably the Western Cape Provincial Government (WCG) for which health is one of its formal constitutional mandates, have extended access to quality primary, secondary and tertiary healthcare in Cape Town since 1994. The Healthcare 2030 vision of the WCG lays out the future provision of health services in the province. This pillar therefore does not focus on secondary and tertiary healthcare, which is addressed in other strategies, however it does touch on basic healthcare due to the need for increased efforts in health promotion and disease prevention at the household and community level.

This pillar places a strong emphasis on trauma and the need for improved mental health. For a variety of reasons, including the injustices of apartheid, the high exposure of Capetonians, including our children, to crime and violence, and the pervasiveness of inequality and high unemployment, the burden of trauma and mental disorders is high and unacknowledged by most Capetonians. We need to find more creative ways to use resources and to increase access to support networks.

This pillar also includes goals on improving safety and diverting young people away from crime for the purpose of building healthy communities in the broader sense. Policing resources of the South African Police Service (SAPS) in Cape Town are too small, as they are in other parts of South Africa as well, and in many cases are inequitably distributed. While the inequitable allocation of resources must be addressed, we need to focus on innovatively harnessing the power of people, networks and societal resources to make our communities safer.

While healthy people and communities will contribute to building social cohesion in our city, we need to be more deliberate about addressing some of the other barriers to cohesion including various forms of discrimination that keep us apart. There is an urgent need for Capetonians to get to know each other, to understand each other's stories and to have empathy for each other's life experiences. Social cohesion, the agglomeration of healthy people working together across healthy communities, is the cornerstone of a resilient Cape Town.



GOAL 1.1


Increase awareness, access to, and uptake of mental health support

Mental health includes our emotional, psychological, and social well-being. It affects how we think, feel, and act. It also helps to determine how we handle stress, relate to others, and make choices. Mental health is important at every stage of life, from childhood and adolescence through adulthood.²⁵ Strong psycho-social resilience is an important building block of a resilient Cape Town.

Studies²⁶ suggest that the prevalence of mental disorders is relatively high in South Africa, compared with other countries that took part in the World Mental Health Survey, reporting a 12-month prevalence of 16,5% and a lifetime prevalence of 30,3% for depression and anxiety disorder in the adult South African population.²⁷ Many of the prioritised stresses faced by Capetonians, including trauma, crime and violence, poverty, unemployment and food insecurity, can both contribute to or exacerbate mental disorders. However, there is a severe treatment gap for mental health in South Africa. This gap especially affects vulnerable Capetonians who cannot afford access to private healthcare.

Under HealthCare 2030, mental health services will be integrated into community-based, primary healthcare and acute hospital platforms. This is a significant new vision for the city and province, and will go some way to bridging the treatment gap. Nevertheless, there are multiple opportunities to augment both these efforts by government and the numerous existing, ongoing contributions by non-governmental organisations (NGOs) and community-based organisations (CBOs).

In order to counter the stigma around mental health, all Capetonians are challenged to confront this issue and to raise awareness and acceptance around mental health. This will go hand in hand with efforts to find innovative solutions to bridge the treatment gap, which will be done in partnership with communities and will include improving referral mechanisms to professional health practitioners. If we can confront mental illness together, increase awareness, bolster access and ensure greater uptake of services, then we can make a significant contribution towards building Cape Town's resilience.



FLAGSHIP ACTION

RESILIENCE VALUE	 Promotes cohesive and engaged communities Ensures public health services Promotes leadership and effective management
QUALITY OF RESILIENCE	Flexible
SHOCKS	All
STRESSES	Trauma, substance abuse, poverty & inequality, food insecurity
SDG	3 – Good health and well-being
STATUS	New
TIMESCALE	Short
ALIGNED ACTIONS	1.1.2 1.1.3 1.2.2 1.2.3 1.2.4 1.3.1 1.4.1 1.4.2 1.4.4 3.3.2 3.4.1

1.1.1

Develop an anti-stigma, mental health public messaging campaign

DESIRED OUTCOME: Decreased stigma of mental disorders in Cape Town and more awareness, education and community support around the issue for the purpose of building psychological resilience in society.

DESCRIPTION: There is a lack of awareness around mental health challenges in our city. For many, mental disorders, particularly depression, are viewed as a sign of weakness and disgrace. Further, depression and mental disorders are generally underrecognised by men because of the large stigma attached. Research suggests that men are less likely to seek treatment and also shows that while women may make more attempts at suicide, men die by suicide at four times the rate of women.²⁸ The effects of depression are seen in an uptick of substance abuse, especially alcohol abuse by adult men.

Analyses show the positive impact of education (countering myths with facts) and contact with persons with lived experience of mental illness on public stigma toward mental disorders.²⁹ In this initiative, various departments in the City will partner with the Western Cape Government (WCG), NGOs and CBOs to:

- Design and develop an anti-stigma communication strategy that can educate Capetonians about mental disorders and also speak to the linkages between depression and anxiety and the abuse of alcohol and other drugs;
- Identify individuals who are living with mental disorders to become spokespersons for the campaign;
- Develop practical questions and conversation guides that Capetonians can use to check in with each other in order to scale impact and ensure wide-scale ownership; and
- Roll-out the campaign through digital advertising, local newspapers, radio, community organisations and events.



1.1.2

Extend mental health training to include traditional healers and unlicensed herbalists

DESIRED OUTCOME: Increased mental health literacy amongst traditional healers and unlicensed herbalists, resulting in decreased stigma around non-psychotic mental illness and greater access to treatment for patients.

DESCRIPTION: Traditional healers and unlicensed herbalists are for many the first choice of health care for both cultural and economic reasons. Results of small studies conducted in South Africa investigating individuals with a mental illness report that approximately one-half (41–61%) of patients have consulted a traditional healer.³⁰ Studies have also shown that traditional healers often recognise psychotic illness as a mental disorder requiring treatment, but disregard non-psychotic illnesses, such as depression, and therefore do not provide treatment.³¹ Given the significant burden of mental disorders in South Africa, interventions aimed at increasing the mental health literacy of traditional healers are essential.

In this initiative, City Health will further its existing partnership with the Knowledge Translation Unit (KTU) to:

- Identify traditional healers for outreach;
- Develop a tailored set of diagnostic guidelines; and
- Develop and roll out a training program and follow-up support for traditional healers.



provides health literacy training and resources in primary health clinics in partnership with the City of Cape Town and the WCG. It has trained 30 000 health workers since it was established in 2005.

The Knowledge Translation Unit

VALUE	Ensures public health services Empowers a broad range of stakeholders Promotes cohesive and engaged communities
QUALITY OF RESILIENCE	Integrated
SHOCKS	All
STRESSES	Trauma, substance abuse, crime/violence, poverty and inequality, unemployment
SDG	3 – Good health and well-being
STATUS	New
TIMESCALE	Medium
ALIGNED ACTIONS	1.1.1 1.1.3 1.2.3

The Practical Approach to Care Kit (PACK) is a diagnostic training resource designed by the KTU to support the work of primary care health workers (like doctors, nurses, midwives, health officers and community health practitioners) in underserved communities to strengthen the health services in which they work and thereby achieve the best possible patient outcomes.

RESILIENCE VALUE	 Promotes public health Empowers a broad range of stakeholders Promotes cohesive and engaged communities
QUALITY OF RESILIENCE	Resourceful
SHOCKS	All
STRESSES	Trauma, substance abuse, crime/violence, poverty and inequality, unemployment
SDG	3 – Good health and well-being
STATUS	Existing
TIMESCALE	Medium
ALIGNED ACTIONS	1.1.1 1.1.2 1.2.3 1.3.2 1.4.3

1.1.3

Expand mental health training for primary health clinics and lay counsellors

DESIRED OUTCOME: An increased number of community healthcare workers and lay counsellors who are trained and equipped to diagnose and provide support for Capetonians living with mental disorders, resulting in a reduction of the mental health treatment gap and the co-morbidity impacts of mental disorders.

DESCRIPTION: It is estimated that 75% of people with a mental disorder in South Africa do not receive treatment.³² This is commonly referred to as 'the mental health treatment gap'. Addressing this is key to ensuring equitable access to health care for people with mental illness.

In response to this gap, there are growing calls for integrating mental health care into the primary health care system, and the training and use of lay counsellors – working under the guidance of psychiatric nurses and doctors – in order to extend the reach of mental health service access.

At present HIV training is given priority in primary health clinics despite the link between diseases like HIV and mental illness. This initiative will seek to increase and broaden the number of health workers who are trained on mental illness. This will be done through partnership between City Health, the KTU and the WCG to:

- Expand the roll-out of the PACK "mental health training and diagnosis" module in all primary health clinics; and
- Scale up the KTU's mental health integration programme to extend training to lay counsellors.



GOAL 1.2

Embrace a more holistic approach to policing and crime prevention to break the cycle of violence and decrease recidivism rates and trauma

By partnering across neighbourhoods, CBOs, and government departments there is an opportunity to increasingly divert the youth from crime and to strengthen our resilience in times of shock. We need to break the cycle of violence by preventing people from entering the criminal justice system in the first place. If we want to lower our rates of recidivism and of trauma, in general, then we need to take a more holistic approach to crime prevention.

Policing should not be seen as a stand-alone intervention but rather as a pivotal cog in a much larger wheel together with health and social services. Instead of taking a silo approach, police, health and social services need to partner together around diversionary support for at-risk individuals, especially the youth. The police, law enforcement officials and the criminal justice system can play an important diversionary role as an early intervention mechanism – linking individuals in-need to health and social support networks, such as mental health support or substance abuse rehabilitation, provided there are sufficient organisations and programmes to receive individuals in need of support

Cape Town has an active network of registered neighbourhood watches and other safety-related organisations which play a very important role in the fight against crime at the local level. These networks provide an opportunity to build resilience by creating formal connections in order to pool resources in times of shock and for responding to continuous stresses. Given the direct interactions that members of these grassroots organisations have with at-risk individuals, they are well positioned to be of assistance in diverting people to support services if networks are well established and if adequate training is in place.

Key to disrupting intergenerational trauma is the way we protect and develop our children, especially those in vulnerable communities. Our children must be able access education without becoming victims of crime or being targets for recruitment into criminal activity.



FLAGSHIP ACTION

Neighbourhood Safety Team

The NST programme combines various interventions which have been pursued in Cape Town to address crime in the most vulnerable communities in recent years. These include the Stabilisation Unit, School Resource Officers, Neighbourhood Safety Officers, and the Gang and Drug Task Team. Through this integrated intervention approach, the NSTs target high crime precincts with the deployment of additional law enforcement personnel who focus on enforcement as well as social development projects. The programme was first piloted in Delft in 2017, with the second being established in Bonteheuwel in 2019.

VALUE	 Ensures social stability, security and justice Promotes cohesive and engaged communities Promotes leadership and effective management
QUALITY OF RESILIENCE	Integrated
SHOCKS	All
STRESSES	Crime/violence, substance abuse, trauma, unemployment
SDG	16 – Peace, justice and strong institutions
STATUS	Pilot
TIMESCALE	Short
ALIGNED ACTIONS	1.2.2 1.2.3 1.2.4 1.2.5 1.2.6 1.2.7 1.4.3 2.1.2 2.2.1 2.2.2 4.2.4

ESILIENT CAPE TOWP

1.2.1

Grow the number of Neighbourhood Safety Teams across Cape Town

DESIRED OUTCOME: Increased safety in communities through a holistic approach to law enforcement which includes social as well as enforcement interventions and which produce multiple resilience dividends including decreased trauma.

DESCRIPTION: Reducing crime means tackling a number of social and trauma-related issues which often result in crime and violence. Early intervention is key to these approaches.

The Neighbourhood Safety Team (NST) model takes a broadbased neighbourhood safety approach which can be deployed in areas of Cape Town living with high degrees of social disruption, violence and urban decay.

It combines existing programmes into an integrated intervention that is sustained for at least three years. It is supported by various other social development programmes such as the "Women for Change" and "Strengthening Families" programmes; an integrated task team in each police sector called a Focus Table; as well as social workers deployed by the WCG Department of Social Development.

The NSTs provide a constant presence on the ground with enforcement officers operating on rolling shifts. Enforcement officers are able to build relationships and knowledge of the dynamics at the neighbourhood level which can inform their approach to a variety of shocks and stresses.

This initiative will:

- Expand the NST initiatives to 8 additional policing districts;
- Provide focus areas for NST officers including public transport interchanges, shopping areas and hotspots within the areas identified through crime pattern analyses; and
- Maximise the participation of multiple partners across government and private organisations.



1.2.2 Re-establish the Ceasefire programme in Cape Town

ENABLING ACTION

DESIRED OUTCOME: Diversion of high-risk youths from gangs through social interventions and community engagement that result in increased alternative, positive opportunities for the targeted youths, and a decrease in violence and trauma.

DESCRIPTION: Gang violence is a considerable stress confronted by many communities in Cape Town. In some communities the impact of gangs can even be regarded as a shock. The prevalence of gangs not only places the lives of gang members at risk but also the residents of communities in which gangs operate, due to the high incidence of innocent bystanders hurt or killed in the crossfire between rival gangs.

There is an urgent need to re-establish the Ceasefire programme, which was a successful social intervention which worked directly with high-risk youth to counsel them out of gangs.

The long-term objective is to reduce the number of gang-related shootings and killings in a targeted area and promote public education for affected youth regarding viable and realistic alternatives to violence. The programme includes community mobilisation, mass media exposure, and the deployment of Violence Interrupters and Outreach Workers who are recruited from the communities in which they are deployed.

Violence Interrupters engage with gang leaders and high-risk individuals and participate in mediation and conflict resolution, while Outreach Workers are trained and deployed to provide identified high-risk individuals with direct access to support services and to positive alternatives with a view to helping them to get on, and stay on, a positive path.

This initiative will:

- Re-establish the Ceasefire programme drawing on lessons learnt from the pilot project in Hanover Park;
- Deploy the programme to multiple communities with a high prevalence of gang activity.



The Ceasefire programme was piloted in Hanover Park in January 2013, based on the Cure Violence model that originated in the USA.

By 2016, there had been a 31% reduction in murder (according to SAPS statistics for one of the categories that is considered to be very reliable) during the course of the pilot compared with the same period in the preceding years.

VALUE	 Ensures social stability, security and justice Promotes cohesive and engaged communities Provides leadership and effective management
QUALITY OF RESILIENCE	Resourceful
SHOCKS	All
STRESSES	Crime/violence, substance abuse, trauma, unemployment
SDG	16 – Peace, justice and strong institutions
STATUS	New
TIMESCALE	Short
ALIGNED ACTIONS	1.1.1 1.2.1 1.2.3 1.2.4 1.2.5 2.2.1 2.2.2

RESILIENCE Ensures social stability, security and justice VALUE Promotes cohesive and engaged communities Promotes leadership and effective management QUALITY OF Resourceful RESILIENCE SHOCKS STRESSES Crime/violence, substance abuse, trauma SDG 3 – Good health and well-being STATUS New TIMESCALE Shor ALIGNED 1.1.1 | 1.1.2 | 1.1.3 | 1.2.1 | 1.2.3 | ACTIONS 1.2.4 | 1.2.5 | 1.3.2 | 1.4.2 | 1.4.3 | 1.4.4. | 3.3.2

1.2.3 Create a live database of referral networks

DESIRED OUTCOME: Easily accessible, up-to-date information of referral networks for at-risk individuals, victims or crime and Capetonians living with substance abuse or mental illness.

DESCRIPTION: While there are many referral network databases across the city there is no central coordination of these and as such it can be difficult to source information. This is especially important for front line responders, including the police, health and social services. Alongside professional services, it is also difficult for ordinary citizens to know where to look for referral networks.

This initiative proposes a partnership between the City's Social Services department, the WCG and NGOs to:

- Develop a central database of referral information;
- Create a live online portal which is accessible to professionals and citizens alike; and
- Promote the availability and usefulness of this resource.

If law enforcement, social workers and teachers are empowered with information and materials to provide at-risk individuals, especially youths, with appropriate assistance, the higher the likelihood of early intervention and therefore avoidance from entry into the criminal justice system.



ESILIENT CAPE TOWN

1.2.4

Encourage cross-societal support for diversionary programmes in Cape Town

DESIRED OUTCOME: Increased support across society for CBOs and NGOs delivering diversion programmes for people at risk which create alternate pathways that can increase social cohesion and decrease violence and trauma.

RESILIENCE

QUALITY OF

RESILIENCE

SHOCKS

STRESSES

SDG

STATUS

TIMESCALE

ALIGNED

ACTIONS

VALUE

DESCRIPTION: The stresses that some Capetonians confront, including substance abuse, violence and homelessness, are often compounded one on top of another. Diversionary programmes can help people to overcome various stresses and avoid contact with the criminal justice system, although there is a chronic shortage of available options for diversion in Cape Town.

Notwithstanding the existing diversionary programmes supported by government, there is insufficient funding available to respond to the extent that is required.

The lack of availability of a sufficient number of diversionary programmes can result in at-risk individuals repeatedly coming into conflict with law enforcement officials, diverting already scarce resources.

There is an opportunity to develop partnerships with a greater number of stakeholders in society to grow the number of diversionary programmes. This initiative will work in combination with other initiatives such as the Business Commitment to Resilience action to:

- Raise awareness about the value of diversionary programmes and the multiple benefits that they have for communities;
- Build a coalition of organisations across sectors which are prepared to support, whether financially or otherwise, CBOs and NGOs that provide diversionary programmes.



ENABLIN	IG ACTION	0

Ensures social stability, security and justice

Crime/violence, substance abuse, trauma,

16 – Peace, justice and strong institutions

1.1.1 | 1.2.1 | 1.2.2 | 1.2.3 | 1.4.3 |

Promotes cohesive and engaged

Promotes leadership and effective

communities

management

Resourceful

unemployment

ΔII

New

Short

3.4.1

School resource officers

School resource officers (SROs) are an existing initiative run through a partnership between the City, the Provincial Department of Education and the SAPS. It allocates law enforcement officers to schools to help address the causes of ill behaviour, ill-discipline and crime. They also play a role in identifying at-risk youths ensuring early intervention and diversion from crime. Additionally, they play a social support role in schools where a permanent social worker is not available.

VALUE	 Ensures social stability, security and justice Promotes leadership and effective management Promotes cohesive and engaged communities
QUALITY OF RESILIENCE	Resourceful
SHOCKS	Fire, heat wave, drought, civil unrest
STRESSES	Crime/violence, lack of social cohesion, substance abuse
SDG	16 – Peace, justice and strong institutions
STATUS	Existing
TIMESCALE	Medium
ALIGNED ACTIONS	1.2.1 1.2.2 1.2.3 1.2.6 1.3.1 1.3.2 1.4.4 2.2.2

LIENT CAPE TOWN

1.2.5

Increase the number of School Resource Officers across the city

DESIRED OUTCOME: Increased ability of children to safely uptake learning opportunities and increased identification and diversion of at-risk individuals from negative influences within the school environment.

DESCRIPTION: A safe learning environment for children is crucial to ensuring that learners can reach their full potential without being exposed to violence, intimidation or gang recruitment. However, for many children across Cape Town, particularly in the most vulnerable areas, schools are not a safe environment for learning.

This initiative will continue and expand the existing partnership between the City, the WCG Education Department and the SAPS to:

- Increase the number of SROs around the city, focusing on schools in the most vulnerable areas first.

Not only do SROs help secure the school precinct and surrounds, but they help create positive interactions between learners and law enforcement with the goal of reducing crimes committed by juveniles and young adults.



1.2.6 Increase the number of "walking buses" across the city

DESIRED OUTCOME: A greater number of children in vulnerable communities are able to safely walk to and from school without being affected by crime, gang activity, and sexual violence through joint efforts of community members to occupy space.

DESCRIPTION: For many children, walking to school is the only means available and due to economic pressures, their parents or guardians are often not able to accompany them. The journey to and from school can often be an unsafe one, making school children vulnerable to becoming victims of crime.

Through the involvement of various City departments and the WCG, this initiative will:

- Increase the number of communities where walking buses are operational;
- Increase the volunteer base for these walking buses; and
- Provide training and support to volunteers.

Not only will this improve the safety of school children, but it will result in improved social cohesion among communities who participate.



Walking bus

The walking bus is a community initiative which operates in areas where children have to walk to school but where that walk makes them vulnerable to becoming victims of crime or violence. To help ensure safety on school routes parents and community members take it in turns to physically walk children to and from school – providing safety in numbers. This has been piloted by the WCG with high levels of involvement to date.

VALUE	Ensures social stability, security and justice Promotes leadership and effective management Promotes cohesive and engaged communities
QUALITY OF RESILIENCE	Resourceful
SHOCKS	Civil unrest
STRESSES	Crime/violence, lack of social cohesion, substance abuse
SDG	16 – Peace, justice and strong institutions
STATUS	Existing
TIMESCALE	Short
ALIGNED ACTIONS	1.2.1 1.2.3 1.2.5 1.3.2

RESILIENCE - Ensures social stability, security and justice VALUE Promotes leadership and effective manaaement Promotes cohesive and engaged communities QUALITY OF Resourceful RESILIENCE SHOCKS Civil unrest STRESSES Crime/violence, lack of social cohesion, substance abuse, unemployment SDG 16 - Peace, justice and strong institutions STATUS Existing TIMESCALE Short ALIGNED 1.2.1 ACTIONS

1.2.7

Maximise the resilience dividend of facility protection officers across the city

DESIRED OUTCOME: Decreased vandalism of City government facilities and improved protection of City officials offering frontline service delivery to communities while providing co-benefits to the surrounding communities in terms of crime prevention and assistance in times of shock.

DESCRIPTION: City government-run facilities are distributed across every area of Cape Town, offering a wide range of services to Capetonians that help to strengthen resilience. These facilities, such as libraries, clinics and sports grounds, require ongoing protection against vandalism, usually by private security providers.

In 2016 the Safety and Security Directorate piloted a Facilities Protection programme which recruited and deployed neighbourhood watch members in good standing together with auxiliary law enforcement officers to facility protection officers (FPOs) at 10 sites in Nyanga and Gugulethu. As a result, the monetary cost of vandalism of facilities decreased from R800 000 to R73 800 in a six-month period.

Following the success of the initial pilot, the programme has seen expansion to other areas, and there is potential to scale the programme further.

The benefit of recruiting people to protect facilities in communities in which they live is that they have a firm understanding of the local issues. This programme offers multiple resilience dividends as besides the primary goal of protecting facilities, the FPOs are also able to assist with other safety and security concerns and by-law transgressions.

This initiative will:

- Increase the number of FPOs recruited to protect a wider selection of City government facilities;
- Ensure that FPOs form part of other relevant community-based safety initiatives such as NSTs.
- Maximise the way that FPOs augment their primary facility protection duties by, for example, patrolling adjacent walkways, assisting with community responses during shock events and conducting crowd control at public pools and beaches during the busy holiday periods.



GOAL 1.3

Combat discrimination and build social cohesion

Various forms of prejudice and discrimination are prevalent in our city, including racism, sexism, xenophobia and homophobia. All forms of discrimination, in whatever form they may take, weaken the fabric of society and undermine efforts to build social cohesion, a vital enabler for any societal response to stresses and shocks.

While the right to equality has been entrenched in both the Constitution of the Republic and in a swath of empowering legislation and various other measures, greater effort needs to be made by Capetonians to live the values of the Constitution in their households and workplaces. A 'whole of society' effort is required to fight discrimination, and ordinary Capetonians, from wherever they stand, need to lead this fight. This is particularly relevant to gender-based violence and patriarchy which both persist in our society.

Fighting discrimination in all its forms cannot and should not be led exclusively by spheres of government, although government can play a role in empowering Capetonians with knowledge of legal rights and protections, and of what to do when rights are violated. However, these same roles can be amplified by CBOs, schools and businesses.

There is a need to create more spaces across society and within organisations for dialogue and storytelling which seeks to break down misperceptions, defeat confirmation bias and build greater understanding and acceptance between people and communities in Cape Town. We need to each play our part in building mutual respect for fellow Capetonians in our daily interactions. In so doing, we are better placed to look out for each other, particularly as we work together to respond to shocks and overcome chronic stresses.



ENABLING ACTION

VALUE	 Promotes cohesive and engaged communities Supports livelihoods and employment Empowers a broad range of stakeholders
QUALITY OF RESILIENCE	Reflective
SHOCKS	None
STRESSES	Racism, lack of social cohesion, trauma
SDG	10 – Reduced inequalities
STATUS	New
TIMESCALE	Short
ALIGNED	1.2.5 1.3.3 1.3.4 3.4.1

LIENT CAPE TOW

1.3.1

Launch a public messaging campaign and public dialogue series to address discrimination

DESIRED OUTCOME: Increased awareness of discrimination and its negative impacts on individual Capetonians and efforts to build a cohesive city, and more emboldened Capetonians willing and able to stand up against discrimination where it impacts themselves and others.

DESCRIPTION: Too many Capetonians stay silent when they encounter discriminatory behaviour, in whatever form it takes, whether it be in public, the workplace or in households. Some Capetonians are even blind to their own discriminatory views and practices. We need more Capetonians to take a stand against such behaviour, and to call it out and confront those people or institutions perpetuating it. Victims of discrimination need to know they are not alone in this battle.

This initiative will build on the lessons learnt from a previous City campaign titled "Don't Let Racists Speak for You" which lost momentum by not sufficiently sharing roles and responsibilities for action in Cape Town.

This initiative will:

- Build a coalition of organisations across sectors which wish to be part of an anti-discriminatory campaign;
- Co-design messaging toolkits and actions with schools, community organisations and citizens that help build momentum with concrete actions that ordinary Capetonians can take;
- Launch a public campaign to increase awareness and encourage action against discrimination utilising a broad spectrum of platforms including radio, print and social media, bill boards and events; and
- Pilot a public dialogue series across and between communities aimed at sharing stories and co-building actions that people, communities and organisations can take.



1.3.2

Launch a campaign to reduce violence against women and children through education and early intervention

DESIRED OUTCOME: Increased awareness of the legal rights and protections around violence against women and children, and knowledge of avenues and support available when responding to this violence.

DESCRIPTION: Violence against women and children is widespread. In a recent study it was found that 99% of the children in the sample had experienced or witnessed some form of violence and almost 40% had multiple experiences of violence in their homes, schools and communities. At the same time, there is growing evidence that violence against women and children co-occur in the same households and share the same drivers, and that sexual abuse is prevalent among boys as well as girls. The intergenerational transfer of trauma is also clear, with childhood trauma increasing the risk of men perpetrating physical/sexual inter-personal violence (IPV) and women experiencing IPV.

There is a need to empower Capetonians with greater knowledge of their legal and Constitutional rights and to intervene and riskscreen as early as possible. In this initiative the City will:

- Work in partnership with the WCG Department of Education, NGOs and CBOs to provide information and knowledge sharing from early childhood development (ECD) level right through school. This will cover issues of consent, differentiation between different types of violence or abuse and avenues for support. This will also focus on targeting both girls and boys and will include topics such as gender norms and patriarchy more broadly;
- Establish a gender-based violence (GBV) ambassador programme where victims of abuse can volunteer to become ambassadors in their communities, speaking out and providing support to other victims;
- Combine screening for risk factors with other regular interventions for pregnant women, young children and adolescents; and
- Facilitate discussions with men around fatherhood using a trauma-based approach.



RESILIENCE VALUE	 Promotes cohesive and engaged communities Ensures social stability, security and justice Empowers a broad range of stakeholders
QUALITY OF RESILIENCE	Resourceful
SHOCKS	None
STRESSES	Racism, lack of social cohesion, trauma, crime/violence
SDG	5 – Gender equality 16 – Peace, justice and strong institutions
STATUS	New
TIMESCALE	Medium
ALIGNED ACTIONS	1.1.3 1.2.3 1.2.5 1.4.4 4.2.2

ENABLING ACTION

O ENABLING ACTION

VALUE	 Promotes cohesive and engaged communities Ensures public health services Promotes leadership and effective management
QUALITY OF RESILIENCE	Flexible
SHOCKS	All
STRESSES	Trauma, substance abuse, poverty and inequality, food insecurity
SDG	3 – Good health and well-being
STATUS	New
TIMESCALE	Short
ALIGNED ACTIONS	1.1.2 1.1.3 1.2.2 1.2.3 1.2.4 1.3.1 1.4.1 1.4.2 1.4.4 3.3.2 3.4.1

1.3.3

Celebrate diversity and build cohesion and inclusion through art and community storytelling

DESIRED OUTCOME: Increased appreciation for the different cultures and histories of the diverse people of Cape Town as a contributor to greater social cohesion for the purpose of responding to acute shocks and chronic stresses that confront us.

DESCRIPTION: The spatial legacies of Apartheid and pervasive high degrees of inequality are contributing factors to Cape Town's lack of social cohesion. We are a richly diverse city, yet we do not have sufficient knowledge and appreciation for each other's stories or for how people different to ourselves confront the daily challenges of life.

Through this initiative, the City will work with societal partners to:

- Capture, through inclusive engagement, stories told by communities in multi-media formats;
- Facilitate engagements between communities for mutual storytelling and appreciation; and
- Work with artists and performers to turn these stories into pieces of artwork, including murals in public spaces.

Increased social cohesion means that we are more likely to pull together during times of shock, and to provide each other with support during day to day stresses.



1.3.4 Develop programmes that foster welcoming neighbourhoods

DESIRED OUTCOME: Increased sense of belonging and acceptance for foreign nationals who choose to make Cape Town home, and a greater degree of social cohesion.

DESCRIPTION: More and more foreign nationals are migrating to Cape Town to pursue new lives. Our city is an attractive destination for large numbers of Zimbabweans, Malawians, Ethiopians, Somalis, Bangladeshi and Pakistanis as well as people from other countries of origin. These foreign nationals are making a significant contribution to the local economy, and enrich our already diverse city with new skills, cultures and traditions.


Xenophobia has, however, flared up on occasion in the city's recent past, leading to violence and displacement of foreign nationals. The worst violence was recorded in 2008.³³ Misconceptions about foreign nationals are widespread and in some cases are actively propagated through the rhetoric of organisations.

This initiative will involve the City working in partnership with CBOs, neighbourhood watches, faith-based organisations, small business associations and school governing bodies to foster a culture that is welcoming to foreign nationals. The initiative will:

- Counter misconceptions by showing the value of investments and job-creating opportunities created by foreign nationals;
- Work with foreign-trader and business associations to help their members navigate City by-laws and approval processes for business activity;
- Work consciously to include foreign nationals in community networks and organisations that focus on safety and crime prevention; and
- Celebrate the rich diversity and traditions of foreign nationals through storytelling, festivals and events.



RESILIENCE VALUE	 Promotes cohesive and engaged communities Supports livelihoods and employment Empowers a broad range of stakeholders
QUALITY OF RESILIENCE	Inclusive
SHOCKS	Civil unrest
STRESSES	Racism, lack of social cohesion, trauma
SDG	10 – Reduced inequalities
STATUS	New
TIMESCALE	Medium
ALIGNED ACTIONS	1.3.1 1.3.3 2.1.1 2.2.1 3.2.1



GOAL 1.4

Promote a culture of health that increases well-being and decreases trauma

Healthy Capetonians are best positioned to confront acute shocks and chronic stresses. There have been great strides since 1994 in providing access to quality healthcare. The WCG has a longterm strategy to further improve access and quality in line with demographic shifts in the city. However, we need to increase our efforts to address the underlying causes that reduce well-being and increase illness in our city.

Food insecurity is a significant stress facing many Capetonians which multiplies in magnitude in a variety of ways – from links to increased incidence of mental illness, to decreased cognitive development in children. Several shocks and stresses, including drought, poverty, and unemployment impact the ability of Capetonians to access affordable and nutritious food. The complexities of the food system are not fully understood by government and societal partners which means we are highly vulnerable to food system failure, particularly in vulnerable communities, during certain shock scenarios. Building our understanding of the food system and designing targeted interventions is a pivotal resilience building action.

We also need to enable a greater culture of well-being, improving access to facilities and information on exercise and healthy nutrition and providing early intervention for health risks and negative behaviours like substance abuse. Increased well-being will decrease the incidence of non-communicable diseases (NCDs) in Cape Town, will provide additional avenues to decrease the levels of trauma in our city and will help to bolster the mental health and quality of life of Capetonians.

1.4.1

Establish a food systems programme to improve access to affordable and nutritious food

DESIRED OUTCOME: Strengthen the Cape Town food system by focusing on improving access to affordable and nutritious food for Capetonians, particularly those living in vulnerable communities, using high quality data and focused interventions.

DESCRIPTION: Despite a growing body of food systems knowledge being produced by regional universities, the City of Cape Town does not have a governance approach to managing food systems. The various parts of the food value chain that the City does contribute to including safety, disposal and urban agriculture are not brought together under a consolidated vision, and there is little appreciation for systemic risks, including the possible disruptions to food supply that could be caused by a range of shock events, such as flooding, infrastructure failure, drought or civil unrest.

This initiative will:

- Research the feasibility, gaps and resourcing requirements of an integrated food systems programme within the City, including proposals for where a food programme should be located within the City government;
- Work with societal partners and other spheres of government to agree on a vision and strategy for food in Cape Town;
- Consolidate previous research to identify relevant practical interventions that the City should be taking to improve the food system; and
- Improve disaster responses relating to food system disruption for a number of shock scenarios.



RESILIENCE VALUE	 Meets basic needs Fosters long-term and integrated planning Promotes cohesive and engaged communities
QUALITY OF RESILIENCE	Redundant
SHOCKS	Financial/economic crises, drought, flood, infrastructure failure
STRESSES	Food insecurity, poverty and inequality, unemployment, informal settlements
SDG	2 – Zero hunger
STATUS	New
TIMESCALE	Medium
ALIGNED ACTIONS	1.1.1 1.4.2 2.2.1 2.2.5 2.2.6 1 2.3.4 2.4.2 3.2.2 3.2.1 4.1.1 1 4.1.3 4.1.4 4.1.5 4.1.6 4.2.1 1 4.2.2 5.3.4 1 1 1 1

FLAGSHIP ACTION

The 'Live Well Challenge' is an existing initiative run by the Social Development Directorate which integrates all four of its departments in running a holistic eight-week programme for communities, including exercise, education and support to promote healthy living. This integrated approach allows for example for City Health to provide educational materials and training, while Recreation and Parks facilities are used for organised exercise routines.

VALUE	 Ensures public health services Meets Basic Needs Promotes cohesive and engaged communities
QUALITY OF RESILIENCE	Integrated
SHOCKS	Financial/economic crises, drought, flood, infrastructure failure
STRESSES	Food insecurity, poverty and inequality, informal settlements
SDG	3 – Good health and well-being
STATUS	New
TIMESCALE	Short
ALIGNED ACTIONS	1.1.1 1.2.2 1.4.1 1.4.4 2.1.1 2.1.2 2.2.1 2.2.2 2.2.5 3.4.1 4.2.1 4.2.2

1.4.2

Scale up the Live Well Challenge through promotion and partnerships

DESIRED OUTCOME: More Capetonians participating in regular exercise and healthy eating, who thus have improved overall levels of health, with increased ability to confront the challenges of shocks and stresses when they occur.

DESCRIPTION: NCDs like cancer, diabetes and heart disease are on the rise in South Africa and the Western Cape and are playing an increasing role in defining our health profile. In 2010, NCDs accounted for 36% of the total number of deaths in South Africa, comparable to the number of deaths from HIV, Aids and TB combined. NCDs also accounted for a much larger proportion of deaths in the Western Cape than nationally, with current estimates indicating that NCDs account for 38,9% of all deaths nationally and δ 1% in the Western Cape.³⁴

This initiative will:

- Scale up the existing 'Live Well Challenge' programme so that more people can be reached;
- Augment the 'Live Well Challenge' programme with resources from other initiatives, such as mental health awareness and support materials; and
- Explore partnerships with business and philanthropic organisations to create incentive schemes for participants to complete the eight-week challenge.

Increasing exercise and healthy eating habits are crucial to decreasing the burden of NCDs in our city. Improved healthy living will lower the overall burden of disease and will have multiple additional benefits such as improved mental health.



1.4.3

Increase the number and distribution of Matrix clinics in Cape Town

DESIRED OUTCOME: Increased opportunities for Capetonians to access programmes to support treatment and recovery from substance abuse.

DESCRIPTION: Substance abuse is a significant stress in Cape Town and is linked to other stresses including poverty, unemployment and crime, most notably gangsterism. Substance abuse causes negative social, economic, health and crime impacts. For instance, 67% of domestic violence in the Cape metropolitan area is alcohol related. Of women abused by their spouses, 69% identified alcohol and/or harmful drug use as the main cause of conflict leading to the incident of physical abuse. Further, more than half of all male prisoners had consumed alcohol or drugs at the time of, or before committing, their most recent crime.

At present there are only six Matrix sites and there is a need to expand these sites to further areas of need.

This initiative will:

- Scale up the Matrix programme by increasing the rate at which new Matrix sites are opened; and
- Promote the availability of the Matrix programme as a treatment option to a larger audience of Capetonians.

There are many benefits to decreasing substance abuse, including associated reductions in crime, ensuring individuals can positively contribute to their families and the economy, and strengthening our social fabric in responding to shocks and stresses.



Matrix Programme

The Matrix programme is an outpatient substance abuse programme currently run by the City of Cape Town. Through a facilitated programme patients are given support and guidance to quit their substance abuse and dependency.

VALUE	 Ensures public health services Fosters long-term and integrated planning Promotes cohesive and engaged communities
QUALITY OF RESILIENCE	Robust
SHOCKS	Financial/economic crises
STRESSES	Food insecurity, poverty and inequality, unemployment, informal settlements
SDG	3 – Good health and well-being
STATUS	Existing
TIMESCALE	Medium
ALIGNED ACTIONS	1.2.1 1.2.2 1.2.3 1.2.4

ACE scoring

ACE scoring is an evidence-based mechanism that looks at 10 types of childhood trauma: physical, emotional and sexual abuse; physical and emotional neglect; living with a family member who's addicted to alcohol or other substances or who's depressed or has other mental illnesses; experiencing parental divorce or separation; having a family member who's incarcerated, and witnessing a mother being abused. The higher someone's ACE score – the more types of childhood adversity a person experienced – the higher their risk of chronic disease, mental illness, violence, and being a victim of violence.

RESILIENCE VALUE	 Promotes public health Empowers a broad range of stakeholders Promotes cohesive and engaged communities
QUALITY OF RESILIENCE	Resourceful
SHOCKS	All
STRESSES	Trauma, poverty and inequality, substance abuse, crime/violence
SDG	3 – Good health and well-being
STATUS	New
TIMESCALE	Medium
ALIGNED ACTIONS	1.1.1 1.1.3 1.2.3 1.2.5 1.3.2 1.4.2

1.4.4 Utilise a screening tool to identify youth at risk

DESIRED OUTCOME: Improved identification of individuals who have been subject to adverse childhood experiences for the purpose of identifying the most appropriate interventions that can be made to improve well-being and decrease trauma and for prioritising scarce resources.

DESCRIPTION: Multiple layers of trauma negatively affect the safety, health and well-being of an individual. When traumas accumulate over time, they may be associated with more severe and complex psychological reactions. Such experiences not only produce long term consequences themselves, but they are also risk factors for re-victimisation in the future and for responding to later traumas with more extreme symptoms.

There is a particular need to leverage tools which can identify trauma in children and young adults, resulting in early intervention in order to break the cycle of intergenerational trauma. Adverse Childhood Experiences (ACEs) have been linked to risky health behaviours, chronic health conditions, low life potential and early death. As the number of ACEs increase so does the risk of these outcomes.

While it is of critical importance to address the conditions that put children and families at risk of ACEs in the first place, there is a need to offer targeted support and interventions to children and families living with multiple traumas. For this to happens there needs to be an efficient and practical means to screen for traumas.

This initiative will be piloted by the City's Community Services and Health directorate to:

- Adopt a screening tool to detect ACEs in children;
- Work with societal partners and other spheres of government to pilot the use of ACE scoring in a community to identify children at highest risk of multiple ACEs;
- Use the data to inform evidence-based decisions around particular areas of need;
- Determine whether the ACE scoring method can be expanded to a greater number of communities.



SILIENT CAPE TOWN

PILLAR 2

Connected, climateadaptive city

VISION

Capetonians work together to create place-based responses to shocks and stresses

Cape Town's natural assets and biological diversity are part of what makes the city a unique and desirable place to live, work and visit. However, the benefits are not equitably shared between Capetonians, due to, among other things, the spatial legacies of apartheid which have positioned many communities, largely inhabited by poorer Capetonians, far away from opportunities for leisure and work. At the same time, the city is very vulnerable to the impacts of climate change. The recent drought revealed just how severe the impacts of climate change can be, causing significant disruption across a wide variety of city systems. Similar extreme climatic events are expected to become more frequent and intense in the future. The impacts of climate change, which can manifest as a variety of shock events, have the ability to be amplified by existing societal stresses such as poverty, food insecurity and a lack of social cohesion. These impacts, as they manifest, will be most severe in poorer communities, particularly informal settlements.

Although the City has been taking steps to reduce its climate vulnerability and carbon emissions, these have been insufficient to address the pace of climate change impacts increasingly affecting Cape Town.

Several long-term city-wide transformations are underway, each with unique goals, that are delivering new investments and actions each year. Many deliver co-benefits that contribute to building adaptive capacity to climate change. For example, the Built Environment Performance Plan (BEPP) is guiding a variety of spatial targeting initiatives, public investment programmes and regulatory reforms in order to improve urban productivity and inclusivity. The Transport-Orientated Development (TOD) Strategic Framework is implementing mechanisms for a variety of role players to have a collective impact on urban development in order to progressively move towards a more sustainable, compact and equitable urban form.

However, while long-term city-wide transformations are underway, shocks, including climatic events, can strike at any time and continuous societal stresses such as traffic congestion and unemployment persist. There are hence opportunities to ramp up ambition in supporting actions that build resilience. Many of these opportunities rely heavily on partnering between the City government and Capetonians, while others seek to maximise community or city-wide impact by relying on the agglomeration of actions by households, businesses and communities.

Climatic changes confronting Cape Town:

a decrease in annual average rainfall and changed seasonality of rainfall.

 \bigcirc

an increase in mean annual temperature: higher maximum temperatures, more hot days, and more frequent and intense heat waves.

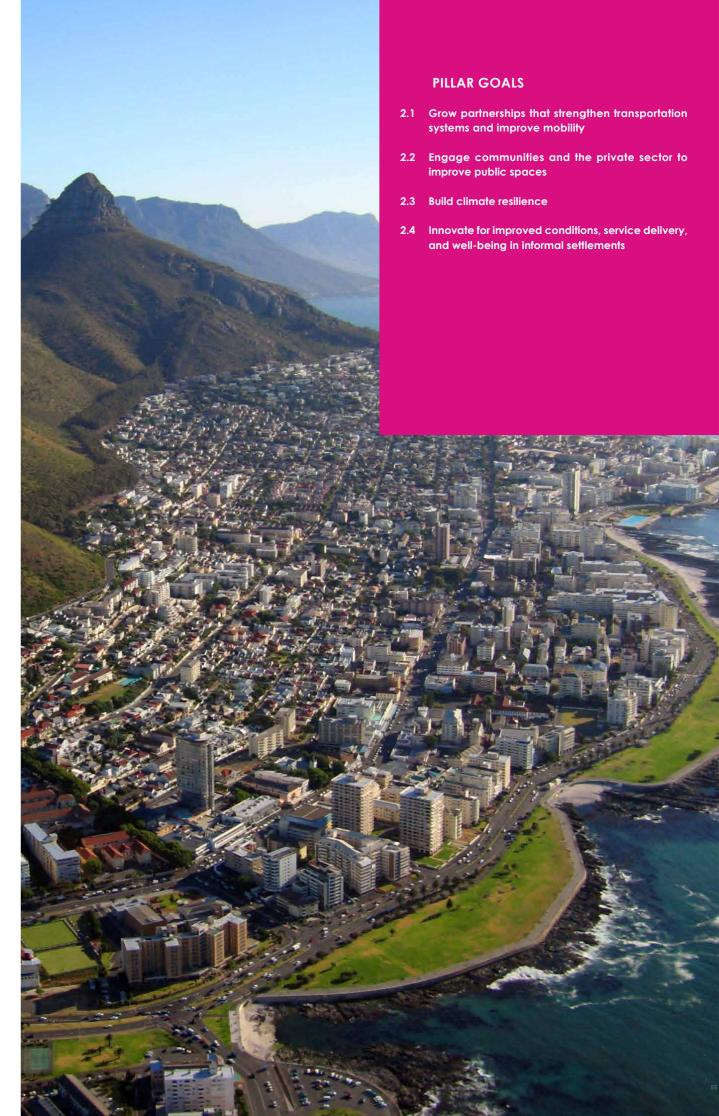


an increase in average wind

speed and maximum wind

strenath


an increase in both the intensity and frequency of storms: short, high-intensity rainfall events and increased size and duration of coastal storms



GOAL 2.1

Grow partnerships that strengthen transportation systems and improve mobility

The spatial form and social fabric of the city has been negatively affected by the legacy of apartheid urban planning and the racially divisive policies of the country's past. As a result, poorer Capetonians largely reside further away from economic hubs, with uneven access to a variety of services. The ability of Capetonians to easily move between places in Cape Town in order to access work opportunities, leisure and personal human connections is negatively affected by a number of chronic stresses including traffic congestion and an inadequate public transport system. The rail system, which falls under the control of a national government entity, is decreasing in efficiency, and fails on occasion due to vandalism and security issues. When the rail system does fail it adds to the burden of traffic congestion. Climatic shocks, most notably localised flooding and power outages, also have the ability to disrupt transport networks and contribute to further traffic congestion.



ENABLING ACTION

RESILIENCE VALUE	 Provides reliable communication and mobility Promotes cohesive and engaged communities Ensures continuity of critical services
QUALITY OF RESILIENCE	Resourceful
SHOCKS	Infrastructure failure, rainfall flooding, power outage
STRESSES	Traffic congestion, climate change, inadequate public transport systems
SDG	11 – Sustainable cities and communities
STATUS	New
TIMESCALE	Medium
ALIGNED ACTIONS	1.3.4 1.4.2 2.1.2 2.1.3 3.4.1

ILIENT CAPE TOWN

CONNECTED, CLIMATE'ADAPTIVE CI

2.1.1

Grow partnerships with local employers to change commuter behaviour and deliver sustainable mobility

DESIRED OUTCOME: Increased commitment from large institutions to alleviating traffic congestion through innovative working arrangements and behavioural change resulting in the reduction in single occupancy vehicles on the roads during peak times, with a resilience dividend of decreased carbon emissions.

DESCRIPTION: Cape Town is the most congested city in South Africa, and the 48th most congested city in the world.³⁵ This is due to a historic lack of substantial investment in public transport and, as a result, overreliance on the private car. This means that as the population grows, so does vehicle ownership. With 80% of the peak traffic currently made up of private car users, and peak travelling hours in the morning now recognised to be between 06:00 and 10:00, this stress negatively affects productivity.

Leveraging off the City government's own implementation of various Travel Demand Management interventions for its own staff, the City is in a position to show increased leadership on partnering for alleviating traffic congestion with other employers in Cape Town.

The City will:

- Work with partners like the local chamber of commerce, business associations, and large public and private sector employers to create a coalition of change;
- Develop tools to help employers understand the travel patterns of their employees and to assess the feasibility and acceptability of alternative travel arrangements;
- Obtain increased commitments from employers to promote flexi-time work conditions and remote working models for employees, and to promote the use of car-pooling, public transport and non-motorised transport such as cycling; and
- Work with partners to track outcomes, share best practice and celebrate success.



2.1.2

Collaborate with other spheres of government to ensure the safe and reliable operation of local trains

DESIRED OUTCOME: Increased confidence in a safe, reliable and efficient Metrorail as a commuting option for Capetonians and a reduction in vandalism and arson attacks, thus contributing to improved productivity, an increased number of train commuters and less traffic congestion.

DESCRIPTION: Rail is the most efficient mode of transport in Cape Town when operating optimally. Sustained attacks on rail infrastructure and rolling stock assets, acts of sabotage of the urban rail network and thefts and violence affecting commuters and rail staff have seriously compromised the operations of the rail service,³⁶ sometimes resulting in entire lines being closed for extended periods of time.³⁷ This contributes to increased traffic during peak times as affected commuters have to find alternative transport.

Metrorail is run by the Passenger Rail Agency of South Africa (PRASA), a national government entity, however the City has a keen interest in the functioning of the rail system as it is a vital component of the developing of an integrated transport system.

This initiative intends to:

- Extend the life of the Rail Enforcement Unit: The City, WCG and PRASA partnered to form the Rail Enforcement Unit in 2018. 100 additional law enforcement officers have been brought into service to complement PRASA's regional Protection Services Unit. In the first months of operation, the unit has been lauded for dozens of arrests and confiscation of several hundreds of kilograms of stolen signalling cable.³⁸ The long-term existence of the unit is insecure, as funding commitments to date are on a year-by-year basis. The City will work with the project partners to ensure the partnership is extended and scaled.

- Explore the implications of the devolution of the rail service:

The City will explore the feasibility of devolution of the rail service to a sub-national sphere of government. Devolution will help to improve the achievement of a fully integrated transport system and investment into new rail connections between underserviced parts of the city. A feasibility study will consider the legal implications, operational and funding requirements and partnering mandates for the purpose of developing a case to national government for devolution.



O ENABLING ACTION

RESILIENCE VALUE	 Ensures social stability, security and justice Fosters economic prosperity Provides reliable communication and
	mobility
QUALITY OF RESILIENCE	Integrated
SHOCKS	Infrastructure failure
STRESSES	Inadequate public transport system, crime/violence, traffic congestion
SDG	11 – Sustainable cities and communities
STATUS	Pilot
TIMESCALE	Medium
ALIGNED ACTIONS	1.2.1 1.4.2 2.1.1 5.2.2

VALUE	 Provides reliable communication and mobility Fosters economic prosperity Provides leadership and effective management
QUALITY OF RESILIENCE	Resourceful
SHOCKS	Infrastructure failure, power outage
STRESSES	Inadequate public transport systems, traffic congestion, poverty and inequality
SDG	11 – Sustainable cities and communities
STATUS	New
TIMESCALE	Medium
ALIGNED ACTIONS	2.1.1

CONNECTED, CLIMATE'ADAPTIVE CI

2.1.3

Leverage data and mapping applications to improve integration of informal transportation systems

DESIRED OUTCOME: Improved integration of all forms of transport in Cape Town, with an emphasis on integrating informal minibus taxis with rail, bus, cycling and walking routes in order to bring down the cost of public transport and lure more commuters away from private cars.

DESCRIPTION: About 12% of passenger journeys in Cape Town are performed by minibus taxis. They make up an informal transport network of over 12 000 licenced taxis, transporting about 300 000 passengers along more than 1350 routes.³⁹ They perform a vital role of transporting commuters to work opportunities, particularly those commuters who live in areas not sufficiently serviced by public transport.

In addition, minibus taxis perform an important role, not often acknowledged, of absorbing extra capacity of passengers when other modes of transport fail, for example when the rail lines cease to operate, or when there are bus strikes.

The City's transport plans intend for the City to become the single authority over all road-based transport. Currently responsibilities are shared between the City and the WCG. Integration efforts are concentrated on integrating the bus services and rail.

Cape Town is the first city in the world to have both its informal and formal transport sectors mapped. There is significant data available but it is not being optimally leveraged to improve transport outcomes. There is an opportunity to further integrate informal transport, made up of minibus taxis, into the public transport network by using data and tech applications.

The City will:

- Work with tech providers and minibus taxi operators to encourage the development of useful products, based on reliable data, that can improve the integration of formal and informal transport networks by providing real time information to plan journeys,⁴⁰ thus positively improving the commuter experience; and
- Use data derived from the informal transport network to determine future investments in supporting infrastructure.




GOAL 2.2

Engage communities and the private sector to improve public spaces

Place-making can inspire people to collectively re-imagine and re-invent public spaces in communities. Cape Town has a significant number of public and private space where people gather. However, in many cases spaces are not being optimally used. Some spaces are degraded or unsafe, others are not well connected to transport or walkways. Most are designed with only one or two primary objectives in mind, missing out on the numerous functions that spaces can perform, and few spaces are effectively activated.

Whether the spaces are parks, Central Business Districts (CBDs), markets, streets, rivers, public buildings, campuses, or sports fields, there are multiple opportunities to improve resilient placemaking. Well-designed places can bring people together from different communities to improve social cohesion, they can create economic opportunities, they can reduce crime, and they can ameliorate shock events such as floods and heat waves.

Place-making presents opportunities for partnerships between community organisations, businesses and the City government.



ENABLING ACTION

RESILIENCE VALUE	 Promotes cohesion and engaged communities Ensures social stability, security and justice Fosters economic prosperity
QUALITY OF RESILIENCE	Integrated
SHOCKS	Rainfall flooding, heat wave
STRESSES	Lack of social cohesion, crime/violence, rapid urbanisation, unemployment
SDG	11 – Sustainable cities and communities
STATUS	Pre-existing
TIMESCALE	Medium
ALIGNED ACTIONS	1.2.1 1.2.2 1.3.3 1.3.4 1.4.1 1.4.2 1.2.2 2.2.2 2.2.4 2.2.6 2.4.2 3.2.1 3.2.2 1.1.1 4.1.1 4.1.5 4.2.1 4.2.3 5.2.5 5.4.3 1.1.1

ILIENT CAPE TOWN

CONNECTED, CLIMATE'ADAPTIVE CIT

2.2.1 Grow the Urban Regeneration Programme to all parts of the city

DESIRED OUTCOME: Infrastructure improvements in large urban areas like CBDs, including transport linkages, safety enhancements, and trading and leisure spaces, created in partnership with local stakeholders, which result in multiple resilience dividends including improved safety and economic opportunities, and adaptive capabilities to flooding and heat waves.

DESCRIPTION: The Mayoral Urban Regeneration Unit (MURP) in the City of Cape Town has a strong history of co-creating comprehensive, transversal urban regeneration interventions with stakeholders in approximately 13 identified neighbourhoods in the city. One of the primary focuses has been on violence prevention through urban upgrading, although a multitude of co-benefits are realised during such transformations.

Key to urban regeneration is the co-creation of a Community Action Plan (CAP) for the targeted area, identifying required investment into both people and infrastructure. MURP then works to coordinate various line departments within the City government through Area Coordinating Teams (ACTs) to ensure the delivery of the CAP through initiatives such as co-location of public facilities, improved lighting, trading spaces and the like. Improving coordination between MURP and the Safety and Security Directorate must be an important focus moving forward.

MURP is a key component of building a resilient city because it is people and place focused. The City will:

- Integrate a broader resilience lens into the programme, in order to maximise the resilience dividends, with a particular focus on improving safety and creating an enabling environment for job creation;
- Work with sub-councils to identify and establish 24 MURP areas in the city; and
- Evolve each MURP area into a flagship project within five years.



2.2.2

Address social ills and create opportunities in Manenberg through a Youth and Lifestyle Campus

DESIRED OUTCOME: Increased economic opportunities and decreased social ills such as gangsterism, crime, violence, and substance abuse for the youth of Manenberg by way of improved placemaking, infrastructure upgrades, and social support, which achieves multiple resilience dividends.

DESCRIPTION: Manenberg is a community located approximately 20km from the Cape Town CBD. Many of its inhabitants were moved to the area during the period of brutal forced removals under Apartheid. The community lives with a number of social ills including a high murder rate and high substance abuse. Of the adult population only about 33% of people are employed and only 20% have completed matric or a higher qualification.

Following extensive consultation, a CAP was agreed to by the City of Cape Town, the WCG and the Manenberg Steering Committee in November 2018. The CAP commits to a number of infrastructure upgrades and makes a strong commitment to youth empowerment, most tangibly expressed through the concept of a Youth and Lifestyle Campus. It will take considerable effort and alignment of multiple partners to realise this vision which connects multiple precincts in the community into a zone of opportunity and safety. The City government, WCG and community partners, working together, will:

- Develop up to six precincts in the community including an ecological precinct, innovation, economic and skills development precinct, a wellness precinct and a sports precinct and connect them with safe, vibrant walkways.
- Increase the scope of and improve interconnections between a number of supporting programmes including ECD centres, counselling services and SROs.
- Apply a resilience lens to all efforts to ensure a maximisation of the resilience dividend.
- Monitor and evaluate the impacts of interventions using high quality data.



VALUE	 Promotes cohesive and engaged communities Ensures social stability, security and justice Supports livelihoods and employment
QUALITY OF RESILIENCE	Inclusive
SHOCKS	Financial/economic crises
STRESSES	Lack of social cohesion, crime/violence, substance abuse, trauma
SDG	11 – Sustainable cities and communities
STATUS	Pilot
TIMESCALE	Medium
ALIGNED ACTIONS	1.2.1 1.2.2 1.2.4 1.2.5 1.3.3 1.4.2 2.2.1 2.4.2

O DEMONSTRABLE ACTION

RESILIENCE

ACTIONS

FLAGSHIP ACTION

VALUE communities - Ensures social stability, security and justice - Fosters economic prosperity QUALITY OF Innovative RESILIENCE SHOCKS ΔII STRESSES Unemployment, crime/violence, lack of social cohesion SDG 11 - Sustainable cities and communities STATUS New TIMESCALE Shor ALIGNED 1.2.1 | 1.2.7 | 1.4.1 | 2.1.1 | 2.1.2

Promotes cohesion and engaged

IN CAPE IOWN

2.2.3

Roll-out the Precinct Management Model to multiple areas of Cape Town

DESIRED OUTCOME: Precincts which are improved in a sustainable manner to make them clean, safe, functional and attractive, increasing economic activity and decreasing crime in the area.

DESCRIPTION: Urban decay in several areas of Cape Town is resulting in a decrease of productive business and economic activity and an increase in crime and other social ills. Having learnt from various previous attempts at urban regeneration, a precinct management approach has been developed which will utilise Expanded Public Works Programme (EPWP) workers to improve areas so that they are clean, safe, functional and attractive.

This methodology shows particular promise for areas like the Bonteheuwel CBD where there is not enough of a business rates base to create a City Improvement District (CID). This model will utilise EPWP workers over a two-year period (as opposed to the standard three-month contract). These individuals will be provided with accredited training in a variety of skills from safety and security, cleaning skills and rudimentary maintenance that are integral to the upkeep of buildings and spaces used by the public. to waste management and events logistics. This model will also work together with existing initiatives like the NSTs. In addition, a series of different types of events and activations of various scales will take place, aimed at building social cohesion and drawing positive energy into the area. The overarching aim is to increase footfall and get people to reconnect with the space so that they visit it more frequently. This holistic approach will utilise existing MURP methodologies in an innovative way by focusing resources on a small but significant area which can then be built on and expanded over time.

This initiative will:

- Pilot the precinct management model in the Bonteheuwel CBD;
- Consider additional sites for pilot projects before expanding to other areas in Cape Town; and
- Investigate a mechanism to connect the EPWP workers with permanent employment opportunities after the initial two-year period.



SILIENT CAPE TOW

2.2.4

Rejuvenate our rivers and the spaces around them to create liveable urban waterways

DESIRED OUTCOME: Healthy, safe and productive urban waterways which produce multiple resilience dividends, including flood attenuation, new work and recreation opportunities, improved water quality and crime reduction.

DESCRIPTION: Cape Town has 21 river catchments. Most of the rivers in these catchments, if not all, have been negatively affected over many years by development, urbanisation, pollution and changing land use. In particular, many of what were once natural rivers have been modified into concrete lined channels or canals or buried in pipes and culverts. The total length of rivers and streams in Cape Town is 1 900 km and the total length of canals and channels is 480 km.

A demonstration project will be developed along a part of the Diep River building on the conceptual work of the 'Source to Sea' initiative. The initiative will:

- De-canalise part of a river and rehabilitate a surrounding wetland in partnership with the local community;
- Re-connect the river with the groundwater and the surrounding wetland; and
- Foster long-term engagement, collaboration, and educational opportunities together with the surrounding community.

The demonstration action will identify specific locations to replicate and scale similar projects around the city. This action aligns with the long-term vision of the city to become a water sensitive city, as outlined in the new Cape Town Water Strategy.



VALUE	 Promotes cohesive and engaged communities Ensures continuity of critical services Provides and enhances natural and manmade assets
QUALITY OF RESILIENCE	Redundant
SHOCKS	Rainfall flooding, heat wave
STRESSES	Lack of social cohesion, crime/violence, climate change
SDG	6 – Clean water and sanitation
STATUS	New
TIMESCALE	Medium
ALIGNED ACTIONS	2.2.4 2.3.4 2.4.2 4.1.1 4.1.3 4.1.5

DEMONSTRABLE ACTION

VALUE	 Promotes leadership and effective management Fosters economic prosperity Promotes cohesive and engaged communities
QUALITY OF RESILIENCE	Integrated
SHOCKS	Heat wave, rainfall flooding
STRESSES	Insecure municipal finances, crime/ violence, lack of social cohesion
SDG	11 – Sustainable cities and communities
STATUS	New
TIMESCALE	Short
ALIGNED ACTIONS	1.3.3 1.4.1 1.4.2 2.2.1 2.2.6 2.3.5 3.2.1 4.1.1

Promotes leadership and effective

2.2.5 Establish a transversal public spaces

work group

DESIRED OUTCOME: Increased private investment and collaboration in the design and use of public spaces for the purpose of realising multiple resilience dividends, including adaptation to climate change and improved social cohesion.

DESCRIPTION: It can be frustrating for community organisations, developers, and urbanists to contribute both ideas and investment for the upgrading or redesign of public spaces. Red tape, unclear decision-making, and restrictive municipal legislation and policy can result in the goodwill from Capetonians wanting to contribute being diminished. Cape Town has a huge opportunity to maximise the resilience dividend of public spaces. Just considering parks, there are over 3 500 community parks in the city.

The City has a strategic intent to crowd in private investment into places, particularly in places aligned with the new public transport investments. There need to be more mechanisms for facilitating private support. A new public spaces transversal work group, inclusive of all relevant departments, will be established in the City government to create mechanisms to harness private investment and collaboration in place-making and public facility investment.

The workgroup will:

- Review barriers to private investment and relevant processes and by-laws by consulting with key stakeholders;
- Provide advice on approval mechanisms, and develop easily understood guidelines for Capetonians who want to collaborate in place-making in public spaces;
- Celebrate and share success stories through case studies and presentations at urbanist events seeking constant feedback from stakeholders; and
- Embrace reflective learning for a constantly changing environment.

Emphasis will be placed on encouraging investment into spaces that can enhance cultural activities for the purpose of enhancing social cohesion, while at the same time contributing to climate adaption and other resilience challenges.



2.2.6 Use a resilience lens in the development of new district plans

DESIRED OUTCOME: Improved robustness of district plans for the purpose of better informing public and private investment initiatives that can adapt to and thrive in the context of relevant acute shocks and chronic stresses.

DESCRIPTION: District plans are ten-year plans that guide spatial development processes and land use management within each of the eight planning districts in Cape Town. They translate the Municipal Spatial Development Framework (MSDF) into detailed plans at the sub-metropolitan scale and include an Integrated Environmental Framework. Among other things, the District Plans provide a spatial informant to strategic public and private investment initiatives.

The development of new district plans commences in the 2019/20 financial year. This presents a good opportunity to include a resilience lens in the development of these plans and is a powerful way to enable the growth in projects with strong resilience-considerations across Cape Town in partnership with local communities.

The initiative will:

- Empower city councillors and community leaders about the importance of building resilience and the opportunity to create new resilience dividends through integrated spatial planning;
- Use shocks and stresses mapping methodology to allow Capetonians to inform the relevant shocks and stresses in their own communities;
- Use scenarios to stress test district plans against a selection of possible shock events to determine robustness.



 Promotes leadership and effective management Fosters long-term and integrated planning Empowers a broad range of stakeholders
Robust
All

RESILIENCE


QUALITY OF

RESILIENCE

SHOCKS

VALUE

STRESSES	Insecure municipal finances, climate change, rapid urbanisation, informal settlements
SDG	11 – Sustainable cities and communities
STATUS	New
TIMESCALE	Medium
ALIGNED ACTIONS	1.4.1 2.2.1 2.3.1 2.4.1 4.1.1 4.2.1 5.1.1 5.1.2 5.2.1 5.2.4 5.2.5 5.3.3 5.4.3



CONNECTED. CLIMATE'ADAPTIVE CIT

GOAL 2.3 Build climate resilience

Adaptive responses to the impacts of climate change are spread across a multitude of government, organisational, and community plans. Building climate resilience requires cross-sectoral and multi-scale responses. While there is a moral imperative to mitigate climate change, and Cape Town must deliver its fair contribution to the global effort, we need to understand that a considerable number of the impacts of human-induced climate change are already locked into the climatic system. We have no choice but to adapt to the impacts that are already occurring and to those that will occur in the future, while at the same time contributing to national and global targets to stabilise and reduce greenhouse gas (GHG) emissions.

Irrespective of the magnitude or frequency of the impacts of climate change, Cape Town's greatest vulnerability to climate change is that its impacts will be multiplied due to the high degree of chronic stresses that weaken the fabric of society. There are a multitude of actions across the pillars of the Resilience Strategy that seek to address these vulnerabilities and which will produce dividends of enhanced climate resilience. Due to the often universal applicability of resilience building actions to any shock, there are additionally a multitude of actions in this strategy that respond specifically to climatic shocks like drought, flooding and heat waves.

This goal highlights areas that require particular focus in building climate resilience, with an emphasis on areas of high vulnerability identified in the context of the recent drought.

2.3.1

Strengthen the capacity to interpret and integrate climate impacts into planning

DESIRED OUTCOME: Improved data and insights of likely climate change impacts and projections applicable to the city-region level for the purpose of improving the robustness of long-term planning, and the associated benefit of reducing vulnerability and increasing adaptive capacity to climate change.

DESCRIPTION: For Cape Town to be able to prioritise and invest in climate adaptation and mitigation measures that are suitable to our context, relevant information is needed about climate patterns impacting on the city and GHG emissions profiles over time, historically and into the future.

Climate change models and projections have steadily increased in sophistication and downscaled applicability over the years. Critical to its use in decision-making is the translation of climate and GHG emissions information into knowledge of the knock-on effects of climate impacts on the economic, social and physical functioning of the city and an understanding how significant (and costly) these cumulative effects might be under various scenarios.⁴¹ There is a need at the city-region level to attempt further downscaling in order to bridge the gap between global and local effects by layering local-level data over larger-scale climate models.⁴²

There is a wealth of scientific and technical abilities in forecasting and modelling that has been developed in regional universities and research institutions which the City can tap into, however there is value in developing internal resources to supplement external efforts.

The City will:

- Develop an internal resource to develop scenarios on impacts of climate change at a downscaled level using a range of data sets important for long-term City planning;
- Grow awareness among City planners and project managers to consider the impacts of climate change at a downscaled level; and
- Collaborate with universities and research institutions to turn climate change projections into useful policy briefs for local decision-makers working in urban management.



RESILIENCE VALUE	 Fosters long-term and integrated planning Ensures continuity of critical services Empowers a broad range of stakeholders
QUALITY OF RESILIENCE	Robust
SHOCKS	Drought, rainfall flooding, heat wave
STRESSES	Climate change, unemployment, informal settlements, poverty and inequality
SDG	13 – Climate action
STATUS	New
TIMESCALE	Short
ALIGNED ACTIONS	2.2.6 2.3.4 2.3.5 4.1.1 4.1.3 4.1.4 4.1.5 4.1.6 4.2.1 4.2.2 4.4.1 4.4.2 5.2.1 5.3.3 5.3.4 5.4.3

VALUE	 Promotes leadership and effective management Empowers a broad range of stakeholders Meets basic needs
QUALITY OF RESILIENCE	Inclusive
SHOCKS	Drought, rainfall flooding, infrastructure failure
STRESSES	Climate change, insecure municipal finances, rapid urbanisation
SDG	6 – Clean water and sanitation
STATUS	Pilot
TIMESCALE	Short
ALIGNED ACTIONS	2.3.3 3.4.1 4.3.1 5.2.2 5.3.1 5.4.2

ENABLING ACTION

O ENABLING ACTION

2.3.2

Enhance partnerships for improved water governance and holistic water resilience

DESIRED OUTCOME: Strengthened relationships with large water users in the Western Cape Water Supply System (WCWSS) and ongoing collaboration and engagement with civil society, academic, and business partners in the urban water system for the purpose of collective ownership of roles and responsibilities in water governance.

DESCRIPTION: The recent drought experienced by Cape Town brought to the fore the need for extensive partnering around water governance. This is true for both the urban water system and the broader WCWSS, the latter of which includes a range of large water users. Significant efforts to build trust need to be pursued as we exit the drought period and there needs to be greater partnering across the system to become better prepared for future shocks.

The City will:

- Extend the life of the Section 80 Water Resilience Advisory Committee. This committee which was specifically created by Council to support the various City efforts to respond to the recent drought. The committee, which is unique in terms of committees of Council, is made up of both councillors and external experts from academia, NGOs, business and commercial agriculture. The committee will going forward work on the broader suite of responses required to achieve a water resilient and water sensitive city, including a special focus on the quality of water in our urban waterways.
- Use partnering solutions to improve trust building and benefit sharing among users of the WCWSS. The WCWSS steering committee is administered by the national Department of Water and Sanitation, and includes large users like commercial agriculture, the City and neighbouring municipalities. It is an inclusive system based on rules, which sets abstraction amounts based on dam level projections. Outside of the formality of steering committee meetings, there exists an opportunity to partner with other large users in the system to understand each other's needs, to solve problems before they arise and to agree on shared benefits and risks.



2.3.3 Protect water sources by supporting the Greater Cape Town Water Fund

DESIRED OUTCOME: Increased collective support by a range of stakeholders to clear alien invasive vegetation from the catchments around the large dam system for the purpose of augmenting water supply in the bulk water system.

DESCRIPTION: Over two-thirds of the sub-catchments supplying the WCWSS are affected by alien plant invasions, reducing the amount of water that reaches the rivers and dams that feed the region by 55 billion litres (55 Mm³) per year.⁴³ Invasive alien plants alter soil ecology, increase the frequency and severity of wildfires and significantly impact river flow and aquifer recharge.

Contributing towards the clearing of catchments, particularly in high mountainous areas, is not easily possible for the City because these areas fall out of the City's municipal jurisdiction and hence the City cannot expend funds in these areas. This makes this resilience challenge a complex one because it must be confronted at a regional level with the support of multiple partners. Alien invasive clearing is however acknowledged as a necessary and costeffective way of augmenting water supply in the new Cape Town Water Strategy. It has the additional resilience dividend of reducing the impact of wild fires in the catchment area.

A Water Fund is a funding and governance mechanism that enables water users to provide financial and technical support collectively in catchment restoration alongside upstream communities.⁴⁴ The Nature Conservancy, a global platform partner of 100RC, launched such a fund in November 2018, called the Greater Cape Town Water Fund, to address the problem of alien invasive species at scale.

In this initiative, the City will:

- Join other partners such as CapeNature, the National Department of Water and Sanitation, and World Wildlife Foundation (WWF) in serving on the steering committee of the Fund.
- Contribute to collective efforts to clear catchments around its own dams in the large system; and
- Support efforts of the Fund to raise donations from corporate donors and philanthropic organisations.

VALUE	 Promotes leadership and effective management Enhances natural and manmade assets Supports livelihoods and employment
QUALITY OF RESILIENCE	Resourceful
SHOCKS	Drought, fire
STRESSES	Climate change, unemployment, insecure municipal finances
SDG	6 – Clean water and sanitation
STATUS	New
TIMESCALE	Short
ALIGNED ACTIONS	2.3.2 3.4.1 5.2.2

FLAGSHIP ACTION



RESILIENCE Ensures continuity of critical services VALUE Provides and enhances natural and manmade assets - Fosters long-term and integrated planning QUALITY OF Redundant RESILIENCE SHOCKS Rainfall flooding, infrastructure failure, drought STRESSES Climate change, rapid urbanisation, food insecurity SDG 6 – Clean water and sanitation STATUS New

TIMESCALE Medium ALIGNED 1.4.1 | 2.2.4 | 2.3.1 | 4.1.5 | 4.3.1 | 5.2.2 ACTIONS | 5.4.2 |

2.3.4 Protect water sources through managed aquifer recharge

DESIRED OUTCOME: The long-term health and sustainability of the Cape Flats Aquifer through the responsible recharge thereof as a complementary action to the limited abstraction from the aquifer to augment bulk water supplies.

DESCRIPTION: The City is planning to abstract water from the Cape Flats Aquifer by up to 45 megalitres per day by 2020. This is part of the City's plan as outlined in the new Cape Town Water Strategy to reduce the reliance of the city on surface water in the dam system which is susceptible to low rainfall during drought shocks. Key to maintaining a sustainable yield from the aquifer and reducing the possibility of salt water intrusion is a programme of managed aquifer recharge.

- Deliver the required capital infrastructure to conduct safe and responsible aquifer recharge using effluent water treated to the required standard;
- Work with research partners to develop a demonstration project of stormwater recharge of the aquifer using a detention pond, and ultimately produce a framework of possible sites to scale the use of stormwater recharge;
- Grow awareness among Capetonians about the critical value of the aquifer and how to protect it, including maintenance of infiltration capability for aquifer recharge; and
- Subject itself to rigorous scrutiny from the National Department of Water and Sanitation regarding the terms of the licences relating to abstraction and recharge.



2.3.5 Create multiple coastal management forums

DESIRED OUTCOME: Empowering partnerships between coastal stakeholders to co-own risks related to impacts on the coast and surrounding infrastructure, and networks of resources able to both prepare for and respond to coastal shocks.

DESCRIPTION: The integrity and value of Cape Town's 307 km coastline is dependent upon the interaction of numerous biophysical processes. Storms are drivers of rapid coastal change, often leading to abrupt erosion events and inundation of coastal areas.⁴⁵

Historic planning decisions made without the guidance of a Citywide integrated coastal management framework have resulted in the interference with dynamic coastal processes and degraded coastal environments which now form a source of risk to human settlements located in these spaces. Risk may be physical, social or financial and can be transferred to coastal stakeholders over periods of time and over space.⁴⁶

The City has a comprehensive Coastal Management Programme, informed by a Coastal Management Policy. Interventions to reduce risk and secure the safety of the coast for all stakeholders are costly, and requires ongoing work over multiple years. However, the coast is prone to shock events such as storm surge at any time.

The City will:

- Work with relevant stakeholders, including coastal property owners, to create coastal management forums;
- Use the forums to allow stakeholders to share risks, and co-design preparedness for and responses following shocks; and
- Use the forums to assign roles and responsibilities to all stakeholders for the mutual protection of the coast and those impacted upon by shock events; and
- Ensure that forums align with and complement the Coastal Management Programme.



RESILIENCE VALUE	 Empowers a broad range of stakeholders Provides and enhances natural and manmade assets Ensures continuity of critical services
QUALITY OF RESILIENCE	Inclusive
SHOCKS	Storm surge, gale-force wind
STRESSES	Climate change, rapid urbanisation, insecure municipal finances
SDG	14 – Life below water
STATUS	New
TIMESCALE	Medium
ALIGNED ACTIONS	2.2.4 2.3.1 4.1.5 4.2.3 5.2.1 5.3.4 5.4.2



Innovate for improved conditions, service delivery, and well-being in informal settlements

There are at least 204 informal settlements in Cape Town that have been established in response to rapid inward migration. They are mostly located on City-owned land. The challenges of daily stresses and intermittent shocks are exponentially higher for Capetonians living in these settlements.

Informal settlements are characterised by a lack of formal tenure, insufficient public space and facilities, inadequate access to municipal services and poor access ways. Some informal settlements are built on dangerous sites such as unplanned landfills, wetlands or retention and detention ponds which intensify the likelihood of disasters such as flooding. From a social point of view, these areas often overlap with high social vulnerability such as poverty, unemployment and high crime rates.

The City government has various initiatives to re-block informal settlements that will, among other things, aim to create a safer public realm, access for emergency vehicles, safe and convenient paths for movement on foot, and were possible, open space for essential community facilities that precede formal upgrading processes. This requires intensive participation processes in order to achieve outcomes that are acceptable to communities.

The City government provides access to basic services in informal settlements, including electricity, water and waste services. This provision of basic services is however legally complex when informal settlements are located on privately owned land. There is significant scope to innovate with mechanisms to deliver basic services, particularly on privately owned land.

2.4.1

Explore alternative, innovative and financially feasible mechanisms of service delivery in informal settlements which are acceptable to local residents

DESIRED OUTCOME: Innovative means of provision of basic services in informal settlements including energy, water and waste services, that have multiple resilience dividends including empowering residents, improving health outcomes and reducing the occurrence of shocks such as fire and flooding.

DESCRIPTION: The number of new home builds in informal settlements in Cape Town on an annual basis is nowadays almost equivalent in number to the number of home builds provided by the private and public sectors. The extent of required basic services to informal settlements is hence growing in extent and complexity, particularly where new settlements are being established on private land or far away from bulk infrastructure. This places major pressure on municipal finances, particularly as the services to informal settlements are free, and hence do not generate income.

There is a need to innovate with multiple different methodologies of basic service provision in informal settlements, including decentralised solutions, in order to ensure continued supply of acceptable basic services in way that ensures the sustainability of municipal finances.

The City will:

- Embrace demonstration projects to test methodologies of alternative, innovative and acceptable basic service delivery in informal settlements:
- Work with receiving communities to ensure that methodologies are socially, technically and financially feasible;
- Explore whether it is possible to more holistically integrate water, renewable energy, waste treatment, and food technologies and processes in the delivery of services;
- Explore whether it is possible to enable new job opportunities in the informal economy through processes related to provision of basic services;
- Adopt new solutions once proved to be feasible for wider delivery across informal settlements.



VALUE	 Meets basic needs Provides and enhances natural and manmade assets Ensures continuity of critical services
QUALITY OF RESILIENCE	Resourceful
SHOCKS	Fire, power outage, rainfall flooding
STRESSES	Informal settlements, poverty and inequality, insecure municipal finances
SDG	11 – Sustainable cities and communities
STATUS	In development
TIMESCALE	Medium
ALIGNED ACTIONS	2.2.6 2.4.2 3.1.4 4.1.3 4.1.5 4.3.2

DEMONSTRABLE ACTION

O ENABLING ACTION

RESILIENCE VALUE	 Empowers a broad range of stakeholders Promotes cohesive and engaged communities Fosters long term and integrated planning
QUALITY OF RESILIENCE	Inclusive
SHOCKS	Rainfall flooding, fire, civil unrest
STRESSES	Informal settlements, poverty and inequality, insecure municipal finances
SDG	11 – Sustainable cities and communities
STATUS	Pilot
TIMESCALE	Short
ALIGNED ACTIONS	1.4.1 1.4.2 2.2.1 2.2.2 2.2.4 2.4.1 3.2.1 4.1.1 4.1.3 4.1.5 4.2.1 5.2.5 5.3.1

2.4.2

Co-design for informal settlement upgrading projects with local residents

DESIRED OUTCOME: Empowered residents of informal settlements working in collaboration with the City government and other societal partners to design acceptable, safe and dignified informal settlement upgrading projects.

DESCRIPTION: Informal settlements are expanding rapidly, and the pace and complexity of basic service provision and upgrading is difficult to address. Projects move more quickly when Capetonians living in informal settlements and the City government find alignment on goals and methods.

People living in informal settlements understand the risks and vulnerabilities of these areas best. They therefore must be as fully integrated and empowered as possible to participate in decisions that affect them. Central to empowering people is good quality data that all decision-makers can agree on as a starting point of design and implementation.

- Collaborate with NGOs working in informal settlements to build accurate, mutually agreed upon data sets of relevant information in informal settlements and work together to interpret the data;
- Use geospatial information systems (GIS) technology to create powerful spatial interpretation of data for engagement purposes;
- Improve facilitation capabilities of staff to ensure engagement and participation processes for projects which can more easily move to co-design and co-ownership of upgrading projects; and
- Explore the possibility of rolling out Community Register Offices in Cape Town. Such offices have been piloted by VPUU, a locally-based NGO. The office functions as a database driven tenure administration system allowing residents of informal settlements to register their personal details on the database.



PILLAR 3

Capable, job-creating city

VISION

Capetonians turn the challenges of resource constraints and rapid technological change into new opportunities.

Cape Town's economy has progressively shifted towards a predominantly service-driven one with growth in tertiary sector industries outpacing growth in both primary and secondary sector industries in the last decade. The local economy has recently grown faster than the national economy primarily because it is not heavily dependent on the mineral sector, which has experienced a recent downturn.


Cape Town's unemployment rate at the end of 2018 was 21,2% on the narrow definition and 23,1% on the broad definition.⁴⁷ While Cape Town's narrow unemployment rate is significantly lower than the country as a whole, and the broad unemployment rate is the lowest out of all metropolitan municipalities, the hard truth is that 429 000 Capetonians are unemployed.⁴⁸ High unemployment is a significant stress in Cape Town, and is a contributing factor to high levels of poverty and inequality. Unemployment levels are stubbornly stuck. Increasing employment Cape Town is a crucial component of building resilience to shocks.

We need to be aware of the risks to our economy, emanating from regional, national and even global sources. While the local economy has outperformed the national economy, it is still inextricably linked to the national economy and international investor sentiment. Policy uncertainty at the national level and the weakening of state institutions have been sighted in recent times

by ratings agencies for declining credit ratings. The recent drought placed an international spotlight on water constraints in Cape Town, compromising the city's international image. Other resource constraints, such as occasional load shedding by Eskom, places further pressure on local businesses to maintain productivity. Globally, dollar strength,49 emerging protectionism,50 and possible trade wars⁵¹ are all risks to emerging economies like South Africa.

We need to build resilience to risks facing our local economy. Both government and businesses have limited levers to do this within an interconnected economy subject to the impacts of globalisation, climate change, rapid technological change and urbanisation. There are however several actions that can be taken. On the upside, in collectively understanding our risks we can create new opportunities for Capetonians, and can improve our economic performance relative to other cities in South Africa and around the world.

For Cape Town, the key opportunities include the creation of a cross-section of jobs from highly skilled to semi-skilled and unskilled; addressing the skills mismatch and high youth unemployment: overcoming our resource constraints: establishing infrastructure for a knowledge economy; attracting foreign direct investment; and supporting Small Medium and Micro-enterprises (SMMEs) within the local economy.



Foster green economic growth

While there are many constraints facing Cape Town and the region's resources, specifically water and energy, these can also be capitalised upon to create new economic opportunities in the green economy.

There are numerous opportunities to facilitate an increase in domestic and foreign investment in the local production and assembly of green products, and the provision of green services, and there are a multitude of resilience dividends in doing so. Besides creating new jobs and helping to ensure a just transition for workers who may be negatively affected by changes in the future economy, the new products and services produced can contribute to ensuring the ongoing sustainability and cost-competiveness of local businesses.

What is the green economy?

The working definition for the green economy as it relates to Cape Town is: "expanded economic opportunities created through the provision of goods and services and the use of production processes that are more resource efficient, enhance environmental resilience, optimise the use of natural assets and promote social inclusivity."



The Atlantis SEZ

The 124-ha site, specifically declared a green technology SEZ, was launched in December 2018. It is a partnership between the City of Cape Town, the WCG, and the National Department of Trade and Industry. Both the City and the national government have a suite of investment incentives for the zone. A one-stop shop for investors works to reduce red-tape.

RESILIENCE VALUE	 Fosters economic prosperity Supports livelihoods and employment Provides and enhances natural and manmade assets
QUALITY OF RESILIENCE	Integrated
SHOCKS	Financial/economic crises, power outage, drought
STRESSES	Unemployment, climate change, poverty and inequality
SDG	8 – Decent work and economic growth
STATUS	New
TIMESCALE	Short
ALIGNED ACTIONS	3.1.2 3.1.3 3.1.4 3.3.1 3.3.2 3.4.2 4.1.3 4.3.2

3.1.1

Leverage the newly created Atlantis Special Economic Zone to cultivate the green economy while promoting economic mobility

DESIRED OUTCOME: Increased local manufacture of green technology by capitalising on new local and regional market opportunities, with the associated creation of new jobs, particularly for Capetonians displaced from fading economic sectors.

DESCRIPTION: Atlantis, 40 km north of the Cape Town CBD, was previously a major manufacturing hub for textiles, but this sector was negatively affected by trade liberalisation, resulting in thousands of job losses in the area. The Atlantis Special Economic Zone (SEZ) is therefore an important project for uplifting the Atlantis community, building on an existing skills base and strong local infrastructure. It has the potential to create 1200 direct jobs by 2022.⁵²

Importantly this project must ensure shared benefits for the community of Atlantis.

This initiative will:

- Develop long-term engagement mechanisms with the local community to promote opportunities;
- Provide skills training and aspirational experiences for at least 250 local school children and 200 local adults per year to encourage participation in the green economy; and
- Foster local enterprise development that provides goods and services to large manufacturers in the SEZ.



3.1.2 Mainstream sustainable procurement in supply chain management

DESIRED OUTCOME: An increase in public spending on green goods and services, ensuring that public procurement becomes increasingly environmentally and socially responsible, thus contributing to market innovation and potentially the increased local production and provision of green goods and services, with associated benefits for job creation.

DESCRIPTION: Many socially-responsible provisions have already been incorporated into the City's supply chain management policy and processes, including provisions related to preferential procurement for SMMEs and broad-based black economic empowerment. Sustainable procurement is included in the supply chain policy as a principle, but requires significant scaling up in order to deliver the desired outcomes.

Procurement officials have the opportunity to create new demand for green goods and services in the market by considering a lifecycle approach to products, resource efficiency requirements and the imperative to minimise or mitigate the impacts of products and services on the environment.

This initiative will:

- Ensure that tools and procedures are in place to support sustainable procurement;
- Develop guidelines and specifications for each goods commodity group;
- Establish the feasibility of developing guidelines and specifications for each utilities and transport-related materials group within the City's stock items;
- Promote the use of Requests for Information (RFIs) to understand the market offerings for new goods and services that can contribute to building resilience across a range of thematic areas;
- Encourage, wherever feasible, the procurement of green goods and services for the purpose of demonstration, and then testing viability of such products before scaling procurement; and
- Create a community of practice with the WCG and other metropolitan local government so that learnings can be shared, and the impact of sustainable procurement can be scaled, thus increasing the incentive for the local production of green products.

VALUE	 Fosters economic prosperity Supports livelihoods and employment Provides and enhances natural and manmade assets
QUALITY OF RESILIENCE	Resourceful
SHOCKS	Financial/economic crises, power oułage, drought
STRESSES	Unemployment, climate change, food insecurity, poverty and inequality
SDG	12 – Responsible consumption and production
STATUS	In development
TIMESCALE	Short
ALIGNED ACTIONS	3.1.1 3.1.3 3.1.4 5.2.2

ENABLING ACTION



WISP

The Western Cape Industrial Symbiosis Programme (WISP) is a free service that connects companies so that they can identify and realise the business opportunities enabled by utilising unused or residual resources, enhancing business profitability and sustainability.

Since 2013, the WISP has developed a network of 621 companies (70% of which are SMMEs), creating an average of 30 synergies per year (a synergy is a mutually beneficial business relationship) and diverting a total 25,000 tonnes of waste from going to landfill in the 2017/18 financial year. The return in value to WISP's members from government funding is estimated to be 5:1.

VALUE	 Fosters economic prosperity Supports livelihoods and employment Provides and enhances natural and manmade assets
QUALITY OF RESILIENCE	Resourceful
SHOCKS	Financial/economic crises, drought, infrastructure failure, power outage
STRESSES	Unemployment, climate change, insecure municipal finances
SDG	9 – Industry innovation and infrastructure
STATUS	New
TIMESCALE	Medium
ALIGNED ACTIONS	3.1.1 3.1.2 3.1.4 3.4.2 4.3.2

3.1.3

Develop eco-industrial parks using industrial symbiosis methodology

DESIRED OUTCOME: Improved resource efficiency, inclusive of materials, water, energy, logistics and expertise, within specific industrial areas using industrial symbiosis methodology, for the purpose of increasing resilience to resource constraints, and sustaining and creating jobs.

DESCRIPTION: While industrial symbiosis methodologies have been successfully implemented in a number of ways across the city-region, there are many opportunities to increase efforts, specifically by applying a spatial lens, targeting brownfield and greenfield zones towards the creation of eco-industrial parks.

This evolution will focus on high job potential industries to reduce their economic vulnerability, their legal and environmental liabilities, and their carbon intensity, while building resilience to resource-related shocks.

This initiative will:

- Select a particular industrial or light industrial area for a demonstration project;
- Work with business owners in the area to map and categorise resources going into individual production processes and waste streams produced by those processes;
- Determine whether there are potential new synergies between business owners that can be capitalised upon, and encourage action where feasible; and
- Develop a profile for the area which can be used to attract new investment into the area based on co-located resources.



3.1.4

Undertake a waste economy study to understand the opportunities of the circular economy

DESIRED OUTCOME: Detailed understanding of the multitude of waste streams in the city-region, including type, quantity, and projected changes over time, for the purpose of identifying risks to the sustainability of the waste service and new opportunities in the economy that can build resilience to resource constraints.

DESCRIPTION: A multitude of different waste streams are produced in the city-region, which place pressure on diminishing landfill space. Improved knowledge about waste streams will enable the City government to more readily make decisions in liaison with societal partners and neighbouring municipalities about minimising waste production, ensuring recycling services are widely available, ensuring large-scale composting of garden and organic waste is in place, optimising waste diversion, and maximising beneficiation within the economy.

Improved knowledge about waste streams will result in a common understanding of economic and environmental risks, particularly under conditions of climate change and rapid urbanisation. This knowledge is the basis of realising the opportunities of the circular economy, particularly for the creation of new jobs.

This action will:

- Commission a waste economy study which will inform a better understanding of risks and opportunities related to waste streams in the city-region.
- Result in improved data for the purposes of better understanding the full range of opportunities available for recovery, re-use and recycling of waste.



VALUE	 Ensures continuity of critical services Supports livelihoods and employment Fosters economic prosperity
QUALITY OF RESILIENCE	Resourceful
SHOCKS	Infrastructure failure, financial/economic crises
STRESSES	Unemployment, climate change, rapid urbanisation, informal housing/settlements
SDG	11 – Sustainable cities and communities
STATUS	New
TIMESCALE	Short
ALIGNED	2.4.1 3.1.1 3.1.2 3.1.3

ENABLING ACTION



GOAL 3.2

Enable enterprise development in the informal economy

The informal sector is a crucial and frequently overlooked part of Cape Town's economy. It incorporates a broad range of economic activities and business typologies in a diverse range of geographic locations across the city, with varying intensities of relationships with formal business.

While the informal economy in Cape Town is smaller than in other South African metropolitan areas, and significantly smaller than in large cities elsewhere on the African continent, its contribution to generating income for the most vulnerable households and its impact in terms of poverty reduction are disproportionately large.⁵³ This makes it very important from a resilience perspective as job losses within this sector can have significant ramifications for food security and the incidence of poverty within the city.

The informal sector can be regarded as being more resilient than the formal sector in times of economic down turn, often acting as an 'employer of last resort' when formal job opportunities dry up. During the last economic recession, employment in the informal economy in South Africa declined by only 1,5% compared with a decline of 3,5% in the formal economy.⁵⁴ However, recent research has suggested that informal sector employment can be more vulnerable than formal employment in the event of a prolonged recession or in the event of climatic shocks such as drought.⁵⁵

Consideration of both the opportunities and vulnerabilities of the informal sector in Cape Town requires a measured and informed approach to working with the sector. The City needs to move beyond simply viewing the informal sector as synonymous with informal trading.

What is the informal economy?

Statistics South Africa (StatsSA) uses an employment-based definition for the sector, defining it broadly as compromising of employees working in establishments employing less than five employees who do not pay income tax, as well as own-account workers whose businesses are not registered for either income tax of value-added tax.




New perspectives on the informal economy in Africa:



مر

'here to stay' and expanding with modern, industrial growth.



SALGA (2012), 'Managing Informality: Local government practices and approaches towards the informal economy

linked to the formal economy – it produces for, trades with, distributes for and provides services to the formal economy. is made up of a wide-range of informal occupations – both 'resilient old forms' such as casual day labour

in construction as well as 'emerging new ones' such as temporary and part-time jobs.

includes not only survival activities but also stable enterprises and dynamic growing businesses. FLAGSHIP ACTION

DEALUENIOF

VALUE	 Supports livelihoods and employment Fosters economic prosperity Fosters long-term and integrated planning
QUALITY OF RESILIENCE	Resourceful
SHOCKS	Financial/economic crises
STRESSES	Unemployment, Informal settlements, poverty and inequality
SDG	8 – Decent work and economic growth
STATUS	New
TIMESCALE	Medium
ALIGNED ACTIONS	1.3.4 1.4.1 2.2.1 2.2.4 2.4.2 3.2.2

Commente live libre e de sou d'accordance e d

3.2.1

Create informal economy activity hubs to support light manufacturing

DESIRED OUTCOME: The creation of informal economy activity hubs which are supported by enabling zoning regulations where light manufacturing businesses can benefit from a pooling of resources.

DESCRIPTION: Industries like manufacturing in the informal economy remain relatively undeveloped in Cape Town. The majority of economic activity in the township and informal economies revolves around trade, wholesale and services. Light manufacturing activities, including metal and wood-related work are often crowded out by restrictive zoning regulations and a lack of economies of scale. However, these types of industries have significant job-creating potential, usually more so than trading enterprises. These industries, as in the formal sector, all have unique requirements, which must be acknowledged.

Some of these industries, such as metal workers and builders would benefit from having access to work spaces where storage space, tools and facilities could be shared.

- Identify suitable local facilities or areas of land, within or close to residential areas, for development of specialised informal economic activity hubs; and
- Ensure that clustered industries in these facilities do not clash with zoning rules, and where necessary amend zoning regulations to permit such facilities.



3.2.2

Develop an informal enterprise survey to gain richer data on the informal economy

DESIRED OUTCOME: Improved insights and knowledge about enterpriselevel activity in the informal economy in Cape Town, including its value, opportunities and challenges, for the purpose of designing interventions that will make the informal economy more resilient to stresses and shocks.

DESCRIPTION: While StatsSA provides regular data on informal employment at a metropolitan level there is paucity of enterpriselevel information for the informal economy. In contrast, the formal economy has a range of confidence and climate surveys which aid economic policy makers to better understand the challenges facing formal businesses.

There is little prospect of fully understanding both the challenges and opportunities of the informal economy in Cape Town if we lack an understanding of its dynamism.


The City, in partnership with other spheres of government will:

- Undertake a biennial large-scale informal economy survey for Cape Town. It will be a first of its kind in South Africa;
- Include a focus in the survey on trader business confidence to obtain unique insights necessary for improved decision making on the trader permitting system;
- Develop a better understanding of the supply chains that informal enterprises participate in, and the goods and services they provide to other enterprises, including enterprises in the formal economy;
- Include a focus on identifying why female participation in the informal economy in Cape Town is relatively low;
- Use insights from the survey to drive powerful engagement with Capetonians participating in the informal economy;
- Use insights from the survey to show the value and opportunities of the informal economy in Cape Town.



RESILIENCE VALUE	 Empowers a broad range of stakeholders Fosters long-term and integrated planning Fosters economic prosperity
QUALITY OF RESILIENCE	Flexible
SHOCKS	Financial/economic crises, riot/civil unrest, infrastructure failure
STRESSES	Crime/violence, unemployment, lack of social cohesion
SDG	8 – Decent work and economic growth
STATUS	New
TIMESCALE	Short
ALIGNED ACTIONS	1.4.1 2.2.1 3.2.1 5.2.2

ENABLING ACTION



GOAL 3.3

Connect the workforce with a changing economy

Rapid technological change and the increasing application of digital technologies across the workplace and within households, creates new opportunities for societal advancement but also places more challenges on us all, particularly those people at risk of being marginalised by the impact of new technologies.

Artificial intelligence, robotics and cloud computing "were mere experiment(s) or visions of idealistic visionaries a few decades ago, but have now become part of day to day life."⁵⁶ A recent World Economic Forum report placed South Africa in a group of 'nascent countries' which are 'least ready for the future of production'. With regards to digital skills in the population it ranked South Africa 91st in the world.⁵⁷ We are thus already far behind the curve as a country.

A bleak future awaits workers who cannot learn new skills, adapt to new technologies, or for whom whole job functions will disappear. Rapid technological change can exacerbate existing inequality in our city. When someone's job is automated they could be unemployed for months before they retrain and find another job. Older workers may never find another job.⁵⁸ However, it is not just about workers in the economy. Capetonians who are already discouraged work seekers, may find it even more difficult to find work if they do not have the requisite skills. While Capetonians who are consumers in the economy and do not have the necessary digital skills may lose out on the benefits and potential cost savings of technological advancement.

At a minimum we need more digital literacy skills among Capetonians, inclusive of the whole population from the youth to the elderly. There needs to be a deliberate emphasis on providing digital skills to Capetonians who are vulnerable and who have historically found it difficult to be full participants in the economy, whether as a worker of a consumer. Such skills would provide a ladder to other skills offerings including Information, Communication and Technology practitioner skills, digital leadership skills and sector user skills.⁵⁹

3.3.1

Expand the reach of digital literacy programmes so that Capetonians are able to adapt to rapid technological change

DESIRED OUTCOME: A greater number of Capetonians capable of participating in the digital economy as entrepreneurs, workers and customers, and able to adapt to rapid change when it occurs, in order to build economic resilience.

DESCRIPTION: Cape Town is widely regarded as the technology capital of Africa.⁶⁰ It is also a major hub for business and financial services, business process outsourcing, film and media, animation, and tourism. All of these sectors require digital skills, even if the exact requirements may differ.

There are a range of advanced digital skills initiatives being implemented in Cape Town by the tertiary education sector, spheres of government, NGOs and business. The demand for digital skills is high and there is a necessity to scale these skills even further. However, these digital skills are built on the back of a certain competence in basic digital literacy. There is an urgent need to extend digital literacy training across the city to enable a greater number of Capetonians to become job-ready for most sectors, with the possibility of building on those digital literacy capabilities at a later stage.

A wide-reaching intervention in improving digital literacy will contribute to reducing inequality between Capetonians, and will ensure that a greater number of people are not left behind in these times of rapid technological change. It will also contribute to more people being able to participate in the digital economy as consumers and digital citizens with an increased ability to access training, knowledge, and services.

This initiative will:

- Work collaboratively with NGOs and business to expand the reach of digital literacy training to Capetonians, with a focus on communities with high levels of poverty and unemployment;
- Ensure that recipients of digital literacy training are able to use digital technology to communicate, manage information, collaborate, and create and share information in all aspects of everyday life and work; and
- Ensure that training includes basic media literacy and data literacy which is increasingly being reported by employers for entry-level digital literacy.⁶¹

VALUE	 Empowers a broad range of stakeholders Support livelihoods and employment Promotes cohesive and engaged communities
QUALITY OF RESILIENCE	Integrated
SHOCKS	Financial/economic crises, cyberattack, infrastructure failure
STRESSES	Unemployment, poverty & inequality
SDG	8 – Decent work and economic growth
STATUS	New
TIMESCALE	Medium
ALIGNED	3.1.1 3.3.2

ACTIONS

ENABLING ACTION



Outcomes-based workforce tender

The City established an outcomes based workforce tender in 2017. This innovative approach to skills development and connecting people to job opportunities, focuses on the extent to which Capetonians are placed in work, education and training opportunities, and more importantly, the extent to which they stick with those opportunities once secured. In this way the City is focused on results, while the implementing partner must focus on the associated activities that ensure the best results. The more sustained placements made, the greater the remuneration from the City.

VALUE	 Supports livelihoods and employment Fosters economic prosperity Empowers a broad range of stakeholders
QUALITY OF RESILIENCE	Resourceful
SHOCKS	Financial/economic crises
STRESSES	Unemployment, poverty and inequality, substance abuse
SDG	8 – Decent work and economic growth
STATUS	Pilot
TIMESCALE	Short
ALIGNED ACTIONS	1.1.1 1.2.3 3.1.1 3.3.1

3.3.2

Extend the incentivised employee retention programme

DESIRED OUTCOME: Increased retention of previously unemployed Capetonians through deliberate interventions by employers and NGOs including the provision of support networks.

DESCRIPTION: Capetonians living in vulnerable communities can find it difficult to find work and training opportunities for a number or reasons. Due to a weaker social fabric and spatial dislocation, work seekers may not know about opportunities, may not know how to prepare for such opportunities, and may not be able to attend interviews due to inhibitive transport costs. Other social ills such as substance abuse can make the prospect of finding and securing opportunities even more challenging.

- Extend and scale the outcomes based workforce programme, by working with NGO and business implementing partners to connect Capetonians, particularly young people from marginalised communities, with employment, education and training opportunities;
- Ensure implementing partners identify a large pool of job seekers, screen them for skills, help with CV creation and interview preparation, and assist with scheduling interviews and getting candidates to interviews; and
- Ensure implementing partners track results in order to monitor the extent to which successful candidates stick with opportunities secured.




GOAL 3.4

Collaborate with business to achieve a resilient local economy

During the recent drought, the City, WCG and businesses collaborated extensively to share information and drive down consumption of water, contributing to the 'whole-of-society' approach that ultimately helped to avoid Day Zero. Pivoting off the drought there is an opportunity to formalise these partnerships so that business can optimise its contribution to building a resilient city.

There are a multitude of opportunities that business and government can work on together, including the alleviation of traffic congestion, connecting work seekers with job opportunities, skills training, maintaining wise water use, building energy security, developing tech solutions for urban challenges, improving cybersecurity, fighting all forms of discrimination, building social cohesion, and collectively responding to humanitarian crises when they occur.

Sustained collective action directed at responding to acute shocks and chronic stresses will help to build trust between partners, it will create a more risk aware local business eco-system, and it will ultimately ensure that Cape Town bounces forward after shock events. This level of collective action will contribute to improved destination management, which will ultimately contribute to the city being a more attractive place to invest in and visit, thus sustaining and potentially growing new job opportunities in the city.



FLAGSHIP ACTION

VALUE	 Fosters economic prosperity Empowers a broad range of stakeholders Promotes leadership and effective management
QUALITY OF RESILIENCE	Integrated
SHOCKS	All
STRESSES	All
SDG	17 – Partnerships for the goals
STATUS	New
TIMESCALE	Short
ALIGNED ACTIONS	1.1.1 1.3.1 1.4.2 2.1.1 2.3.2 2.3.3 3.4.2 4.1.4 4.1.6

3.4.1 Build a business commitment to resilience in the city

DESIRED OUTCOME: Increased commitment by businesses to partner with the City government in building resilience both for their businesses and their employees so that they can collectively and rapidly respond to shocks and stresses.

DESCRIPTION: It is important to capitalise on the lessons learnt through the partnering initiatives between government and business during the drought, and to leverage these capabilities in various directions as and when great societal challenges require collective effort.

Businesses have considerable reach in terms of influence, as they have both customers and employees. They hence are influential in supporting resilience-building efforts even if only done informally. They are more flexible than government, have greater capacity for innovation and have a predisposition towards survival.

When working together towards commons goals, business can be massively impactful. This initiative will:

- Establish a business forum on urban resilience including, in the first instance, the largest employers in Cape Town, and expanding over time. The forum will convene twice a year, or more frequently when the need arises;
- Develop a pledge that corporates can sign up to that will include commitments to responding to shocks and stresses;
- Encourage businesses to commit to improved resource efficiency using benchmarked processes such as the City's water star rating certification;
- Co-design collective responses to the impacts of local, national and global risks on the urban environment; and
- Contribute to the positive resilience narrative in investment and destination marketing management of Cape Town.



3.4.2 Promote Cape Town as a resilient destination to visit and invest in

DESIRED OUTCOME: Increased investor and visitor confidence in Cape Town as a destination as a result of global awareness of the city's efforts to understand its own risk profile and to build responses that strengthen urban resilience.

DESCRIPTION: In the midst of the worst periods of the drought towards the end of 2017 and the beginning of 2018, Cape Town's international reputation took a knock despite the heroic efforts by ordinary Capetonians that were underway to defeat 'Day Zero'. Hotel reservations in peak season were significantly lower than normal⁶² and Moody's, the investment ratings agency, cited the impact of the drought on several sectors of the economy as a risk.⁶³ Interestingly, the business confidence of local businesses in the Western Cape grew at the same time, suggesting an asymmetry of knowledge and awareness about Cape Town from foreign investors and travellers when compared with local stakeholders.64

Many lessons have been learnt in Cape Town about how to communicate with interested stakeholders beyond the city during an extreme shock period. There will be other large shocks that will strike the city for which we need to be proactive about communicating with international economic stakeholders. Further, we need to be proactive about pointing out our resilience building efforts in the face of the many ongoing stresses that negatively impact on international confidence in South Africa, and by implication Cape Town, including periodic load-shedding from the national utility and the operational inefficiencies of local rail.

Proactive communication is important because investor confidence is vital if we are to bounce forward after shock events.

In this initiative, the City's Place Marketing branch will:

- Work with Wesgro, Cape Town Tourism, Invest Cape Town, InvestSA and South African Tourism to develop a compelling and authentic resilience narrative about Cape Town;
- Develop marketing materials in a variety of formats that show Cape Town's growing resilience, with a particular focus on regaining the confidence of investors and potential tourist markets following the drought; and
- Leverage Cape Town's resilience capabilities and the actions of the Resilience Strategy to national and international audiences using promotional campaigns and event activations.

VALUE	 Fosters economic prosperity Empowers a broad range of stakeholders Promotes leadership and effective management
QUALITY OF RESILIENCE	Resourceful
SHOCKS	Financial/economic crises, drought, power outage, infrastructure failure
STRESSES	Unemployment, crime/violence, climate change
SDG	8 – Decent work and economic growth
STATUS	New
TIMESCALE	Short
ALIGNED ACTIONS	3.1.1 3.1.3 3.4.1 4.1.3 4.1.5 4.4.2 5.2.1



VALUE	 - rosters economic prosperity - Supports livelihoods & employment - Empowers a broad range of stakeholders
QUALITY OF RESILIENCE	Resourceful
SHOCKS	Financial/economic crisis, cyberattack, power outage, drought
STRESSES	Crime/violence, inadequate public transport systems
SDG	8 – Decent work and economic growth
STATUS	Existing
TIMESCALE	Short
ALIGNED ACTIONS	3.4.1 3.4.2 3.4.4

Fosters economic prosperity



RESILIENCE

3.4.3

Offer support services to retain existing businesses and to prevent them from closing down

- DESIRED OUTCOME: The retention and ultimately the expansion of existing businesses in Cape Town through appropriate support services that sustain the local operation of businesses through difficult economic periods.
- DESCRIPTION: It is important to ensure that existing businesses in Cape Town are able to sustain themselves and grow. Due to the scale of the unemployment crisis we can ill afford to lose existing employers of Capetonians.
- Notwithstanding the importance of attracting new investors into Cape Town, we need to place a higher focus on business retention. Well established businesses contribute to the development of other enterprises in terms of both backwards and forwards business linkages. When such businesses are performing well they are more likely to expand their investment in the local economy and so create new jobs.
- With the local economy intertwined with the national and global economies there are a number of factors that can result in local businesses relocating elsewhere in pursuit of better operating environments or access to larger markets. Further, changing economic conditions can also cause local businesses to become distressed and face closure.
- Businesses will ultimately make decisions that are in their own best interests based on the realities they face, however, that does not mean that efforts should not be made to retain businesses wherever feasible.
- The City's Enterprise and Investment Department will partner with Wesaro and the WCG to:
- Offer support services, on a case-by-case basis, to employers who may be facing closure of operations due to business distress, and where possible, will offer solutions to assist these employers within the mandate and functions of the local and provincial governments;
- Develop market intelligence insights and industry briefs to allow businesses to plan ahead for changing circumstances or possible shocks;
- Offer opportunities for local businesses to find new markets for products and services in foreign destinations in order to build resilience against scenarios that include a reduction in regional and national demand.

3.4.4

Futurecasting for just transitions in a rapidly changing global economy

DESIRED OUTCOME: Improved insights and scenarios for proactive societal responses to changing drivers of the local and regional economies in the face of, among other things, rapid technological change, the global response to climate change, and variances in the international trade regimes.

DESCRIPTION: Cape Town has committed to achieving carbon neutrality by 2050 in line with the Paris Climate Agreement which aims to limit the increase in global average temperature to 1,5°C above pre-industrial levels. This is an ambitious yet critical target for our city if it is to play its part in avoiding a climate catastrophe. Other cities and countries are determining their own pathways of contribution to the global goal.

Government, business and labour leaders need to be aware of both the challenges and opportunities for the economy that come with the transition to a carbon neutral city, but also of the impacts of regulatory change and consumer-choice changes elsewhere in the world on the local economy. For example, what is the future of long-haul air travel under a world striving to achieve the Paris Climate Agreement? The question is relevant to the Cape Town tourism sector which relies heavily on foreign tourists from long-haul destinations. What will be the impact on locally produced goods sold in foreign markets seeking a much lower carbon input into production processes?

It is not only the impacts of the new climate economy that need to be considered, but also rapid technological change and changes in international trade regimes. Brexit for example, depending on the form it takes, could have negative consequences for businesses exporting from the Western Cape to the United Kingdom, which is the Western Cape's second largest export market.⁴⁵


There is a need for societal partners to be fully cognisant of the impacts of political, technological and climate-related decisions on our economy. In order for challenges to be turned into opportunities, and for just transitions to shepherded, there is an urgency to act early.

The City will work with Wesgro and societal partners to:

- Develop scenarios on the impact of various global economic transitions on the regional economy to allow for improved planning by economic stakeholders, with an emphasis on the creation of new opportunities;
- Host seminars and workshops for societal partners to understand key risks and opportunities of economic transition, and to influence economic policy in favour of just economic transitions.

VALUE	 Fosters economic prosperity Supports livelihoods & employment Empowers a broad range of stakeholders
QUALITY OF RESILIENCE	Integrated
SHOCKS	Financial/economic crisis, cyberattack, power outage, drought
STRESSES	Climate change
SDG	8 – Decent work and economic growth
STATUS	New
TIMESCALE	Short
ALIGNED ACTIONS	3.1.1 3.1.2 3.4.1 3.4.2 3.4.3 5.2.1 5.2.2 5.2.4 5.3.3





PILLAR 4

Collectively, shock-ready city

VISION

Capetonians prepare for, respond to and recover from disasters while building back stronger.

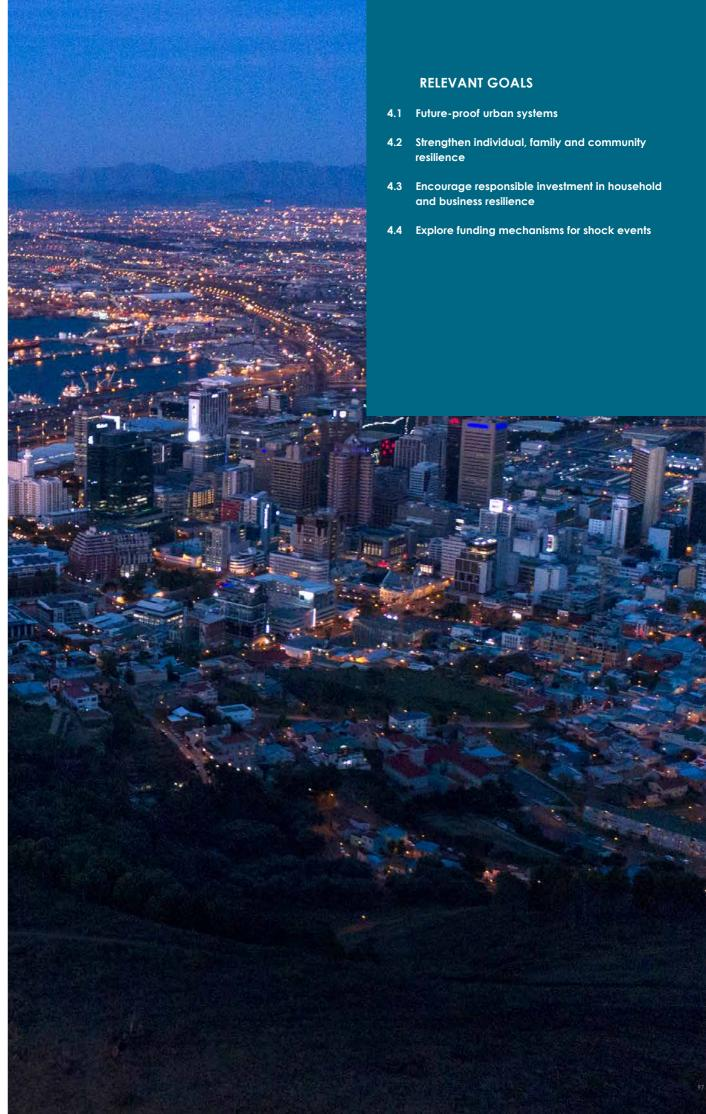
Enhancing city-wide resilience to shocks and stresses serves to complement the legislated mandates of the City's Disaster Risk Management (DRM) Centre which coordinates efforts to prevent disasters from occurring and to lessen the impact of those hazards that cannot be avoided. It is an opportunity to create awareness about risks to a much larger number of Capetonians, and it takes a far wider systems view of what drives vulnerability in the city.

The City of Cape Town has more than twenty hazard specific DRM plans⁶⁶ and an overarching municipal DRM Plan which serves to confirm the organisational and institutional arrangements within the City⁶⁷. The DRM Plan is intended to facilitate multi-agency and multi-jurisdictional co-ordination in both pro-active and re-active programmes and creates obligations for all departments in the City. At a minimum, all departments are expected to compile pro-active DRM programmes to support disaster risk reduction or elimination and disaster preparedness.

On the DRM continuum for the City (see figure 7), efforts to build resilience are most closely relevant to actions relating to rehabilitation, reconstruction, mitigation and preparedness.

Building resilience also challenges us to think about how we will respond to unknown and known shocks that present themselves at a scale not easily responded to by the DRM Centre.

This requires the wide-reaching preparedness of Capetonians for any number of eventualities. It also means that where systemic vulnerabilities present themselves, for example in energy supply or in municipal financial regulations for shock events, we must do everything possible to improve those systems.



GOAL 4.1 Future-proof urban systems


While many of the shocks that confront Cape Town are known and are experienced regularly, such as localised flooding, fire and power outages, there are many potential shocks on the horizon for which Capetonians have little experience in responding to or recovering from.

One such shock is cyberattack. The World Economic Forum has identified cyberattack as one of the top three major risks likely to occur in cities.⁴⁸ In March 2018, Cape Town's American sister-city, Atlanta, fell victim to a massive ransomware attack that destroyed data, disabled software and negatively affected millions of residents of that city.69

At the same time, Cape Town is particularly vulnerable to a range of climate change impacts. An emerging risk is the potential of sustained heat waves, such as those experienced by several Australian cities as recently as January 2019.70

The City's disaster plans and responses thus need to be aware of and prepared for future shock events like a cyberattack or a heatwave. Equally, the whole of society needs to be prepared for such shocks, particularly because of the possible large scale impact of them.

Finally, after shocks occur we need to be more deliberate about rejuvenating affected infrastructure using amended risk profiles so that it is more capable of withstanding return shock events.



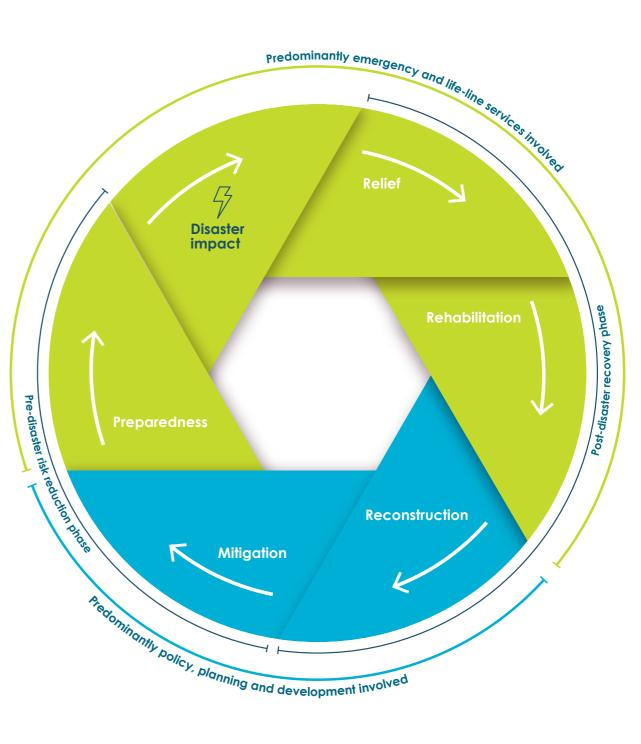


FIGURE 7: DISASTER RISK

4.1.1 Develop and implement a comprehensive city-wide heat plan

DESIRED OUTCOME: Decreased impact of heat waves when they occur through a city-wide plan, understood and owned by individuals, households, communities and businesses, allowing for the city and its economy to thrive under the circumstances, and for human life to be protected.

RESILIENCE

QUALITY OF

RESILIENCE

SHOCKS

STRESSES

SDG

STATUS

TIMESCALE

ALIGNED

ACTIONS

VALUE

DESCRIPTION: It is imperative that Cape Town understands the risk of heat waves. Temperature increases over the southwestern Cape are projected to range between 4 and 5 °C over the interior by the end of the century. Temperature increases may plausibly reach 3 °C by the 2040s. Drastic increases in the number of high firedanger days, very hot days and heat-wave days are projected across the southwestern Cape under a low mitigation scenario.71

There is a need to construct a response to heat waves as they have the potential to disrupt commerce, destroy infrastructure, and can result in fatalities, particularly when they intersect with other stresses such as poverty.

This action proposes the development and implementation of a City Heat Plan, co-designed with societal partners. It would supplement the existing DRM plan on Climate Change and Coastal Process Hazards which includes heat waves. The plan will:

- Identify gaps in knowledge;
- Develop a heat vulnerability map of people such as the elderly, sick or disabled and places of safety;
- Make recommendations on infrastructure improvements including the retrofitting of public facilities as cooling centres;
- Make recommendations on place-making, including watersensitive design, green infrastructure and tree coverage; and
- Develop education, awareness and communication protocols.



I	ENABLING	ACTION	0	

Provides and enhances natural and

Ensures continuity of critical services

Heat wave, infrastructure failure, fires

Lack of social cohesion, climate change,

1.4.1 | 2.2.1 | 2.2.4 | 2.2.4 | 2.2.6 |

2.3.1 | 2.4.2 | 4.1.3 | 4.1.4 | 4.1.5 |

4.1.6 | 4.2.1 | 4.2.2 | 4.2.3 | 4.4.2

poverty and inequality, informal settlements

Empowers a broad range of stakeholder

manmade assets

Resourceful

13 - Climate action

New

Medium

2018 Atlanta cyberattack

In March 2018 the City of Atlanta suffered a major cyberattack. It affected internal- and external-facing applications alike, forcing the manual processing of cases at the Municipal Court and stopping online or in-person payment of tickets, water bills, and business licenses. The City refused to pay the ransom and took days to restore functionality and months to recover fully. Some reports estimated that the attack cost taxpayers as much as \$17 million.

RESILIENCE VALUE	 Provides and enhances natural and manmade assets Ensures continuity of critical services Empowers a broad range of stakeholder
QUALITY OF RESILIENCE	Robust
SHOCKS	Cyberattack, infrastructure failure, power outage
STRESSES	Crime/violence, unemployment
SDG	11 – Sustainable cities and communities
STATUS	New
TIMESCALE	Short
ALIGNED ACTIONS	4.1.5 4.1.6 4.4.2 5.2.1 5.3.2

4.1.2

Develop city-wide collaboration to reduce the risks of cyberattacks

DESIRED OUTCOME: Secure systems across government, utilities, SOEs, business and households able to prevent cyberattacks and capable of responding when they do occur, for the purpose of maintaining the optimal functioning of the city at all levels.

DESCRIPTION: Recent reports have estimated that cyberattacks cost the South African economy R2,2 billion a year.⁷² While this is spread across individuals and companies, it is clear that the potential impact of cyberattacks is vast.

The impacts of cyberattack can include damaged or lost data, loss of reputation, loss of revenue, and the undermining of critical systems required to support the functions of organisations or the city as whole. A resilient Cape Town needs to confront cyberattack together as the impacts of such attacks, whether it be at the scale of a small business or a utility, affect vulnerable citizens most acutely.

This initiative will:

- Develop a community of practice around cybersecurity in Cape Town for the purpose of understanding risks and sharing best practice:
- Raise awareness across the city about the prevalence and risks of cyberattack, and methods to reduce risk;
- Encourage the development of incident response plans to cyberattack in organisations;
- Conduct regular cyber-vulnerability assessments of the City government systems; and
- Facilitate ethical hacking events to discover vulnerabilities in online web environments of organisations and government departments.



4.1.3

Prepare for the procurement of utilityscale renewable energy from IPPs

DESIRED OUTCOME: A clear and realistic understanding of the financing, procurement and legal implications of a City commitment to purchase electricity from utility scale renewable energy independent power producers (IPPs) for the purpose of improved decision-making.

DESCRIPTION: Recent load-shedding by Eskom has had a negative effect on households and businesses in Cape Town. Loadshedding decreases economic productivity, damages local infrastructure and increases traffic congestion and societal stress. The City uses a variety of means to reduce the impacts of loadshedding, but its options are constrained when Eskom removes large loads from the national grid. To build improved energy security in Cape Town, there needs to be increased local or regional generation of energy. A significant boost to local energy security would be the supply to the City of electricity produced by a regional IPPs.

The City requested the National Department of Energy as far back as 2015 for permission to purchase electricity from IPPs.⁷³ As no response was forthcoming, the City has gone to court to seek a determination, and hence legal certainty, on whether it can do so.⁷⁴ This matter is ongoing. With a number of policy developments happening in the energy landscape as of early 2019, it is reasonable to expect that the right to purchase electricity from IPPs may be forthcoming in the near future. This will increase the ability of the City to ensure stable supply of energy and therefore the City needs to get ahead of these policy changes.

The City will:

- Prepare for the likelihood of being able to procure directly from IPPs by establishing a functional area in the City's Energy and Climate Change Directorate to establish the implications of an IPP project;
- Consult with the National IPP office to learn best practice;
- Examine the financing and tariff implications for Capetonians with an aim to ensuring affordability; and
- Examine the possible methodologies of procurement and contracting to ensure cost effectiveness and the minimisation of legal risk.

VALUE	- Meets basic needs - Fosters economic prosperity - Ensures continuity of critical services
QUALITY OF RESILIENCE	Redundant
SHOCKS	Financial/economic crises, power outage, infrastructure failure
STRESSES	Insecure municipal finances, rapid urbanisation, climate change
SDG	7 – Affordable and clean energy
STATUS	New
TIMESCALE	Medium
ALIGNED ACTIONS	1.4.1 2.3.1 2.4.1 2.4.2 3.1.1 3.4.2 4.1.1 5.1.3 5.2.2

ENABLING ACTION



VALUE manmade infrastructure Fosters long-term and integrated planning - Ensures continuity of critical services QUALITY OF Redundant RESILIENCE SHOCKS Flooding, storm surge STRESSES Insecure municipal finances, climate change, informal settlements SDG 11 – Sustainable cities and communities STATUS New TIMESCALE Medium ALIGNED 1.4.1 | 2.3.1 | 3.4.1 | 4.1.1 | ACTIONS

Provides and enhances natural and

O ENABLING ACTION

RESILIENCE

4.1.4 Develop a portfolio of flood prevention capital projects

DESIRED OUTCOME: Inclusion of a comprehensive portfolio of capital projects designed to reduce the acute risk of flooding across Cape Town in the next iteration of the City's sector plans that can be considered for implementation over the next decade.

DESCRIPTION: Flooding, whether it occurs due to an overflow of water from water bodies, such as rivers or the sea, due to an accumulation of rainwater on saturated grounds, is a significant shock risk in Cape Town. Irrespective of the possibility of extreme rainfall events in our future as a consequence of climate change, the changing form of the city, including densification, new greenfield developments and the growth in informal settlements, all add complexities which can exacerbate flooding events.

The next iteration of the City government's sector plans, which take a long-term view of capital project development and implementation across various thematic areas, including water, transport and energy, presents the opportunity to fully include a comprehensive portfolio of flood-reduction projects for possible implementation going forward.

- Use insights from the Municipal Spatial Development Framework, building development approvals and the Flooding and Storms Task Team's annual recommendations to understand emerging drivers of flood risk;
- Use flood simulation models where feasible to understand flood risk under different scenarios in various parts of Cape Town;
- Develop a portfolio of flood reduction projects for the relevant sector plan that can be considered for implementation in the next decade and beyond;



Implement innovative solutions to reduce the devastation of fire in informal settlements

DESIRED OUTCOME: The implementation of a multifaceted range of interventions to improve detection, prevention and recovery from fires in informal settlements and backyard dwellings.

DESCRIPTION: The rapid spread of fire is a significant and frequent shock event that confronts informal settlements and backyard dwellings due to the high level of densification and flammable materials used for building. These disasters result in loss of life, the destruction of homes, possessions and in some cases livelihoods. Vulnerabilities are high in informal settlements due to the layering of several stresses. A much larger effort must be made by government, communities and societal partners to, reduce fire risk.

DRM already support a large range of emergency response interventions, including a professional fire brigade consisting of 30 stations across the city. The scale of the challenge is large though, and requires a wide selection of responses that should be supported by many partners. These interventions are clustered into four themes, known by DRM as "the four Es".

There are many interventions that need to be scaled, particularly at the household level.

This initiative will:

- Work with Sub-Councils, NGOs and CBOs to identify funding and implement interventions to improve detection, prevention and recovery from fire, specifically through the increased use of DRM's 'Guidelines to reduce fires in informal settlements';
- Work collaboratively with people living in informal settlements and backyard dwellings to report fire risks and to promote adherence to by-laws;
- Encourage insurance companies to develop innovative insurance products for households to 'build back better'.



The four Es

1. Education and public awareness interventions. The DRM team works through multiple mechanisms including direct communication, workshops and school programmes to raise awareness in communities about fire risk.

2. Engineering and technological interventions. This includes fire resistant paint, re-blocking and enhanced fires resistant starter kits.

3. Enforcement interventions. This is focused on preventing hazardous densification, illegal electricity connections and other activities which increase fire risk.

4. Emergency preparedness and response. The DRM team works with emergency personnel to ensure the full preparedness of all emergency services.

RESILIENCE VALUE	 Ensures continuity of critical services Empowers a broad range of stakeholders Meets basic needs
QUALITY OF RESILIENCE	Innovative
SHOCKS	Fire, heat wave
STRESSES	Informal Settlements, rapid urbanisation, poverty and inequality
SDG	1.5 – No poverty
STATUS	New
TIMESCALE	Medium
ALIGNED ACTIONS	2.4.1 2.4.2 4.2.1 4.2.2 4.2.3 4.2.4 5.4.3

RESILIENCE VALUE	 Provides and enhances natural and manmade infrastructure Fosters long-term and integrated planning Fosters economic prosperity
QUALITY OF RESILIENCE	Robust
SHOCKS	All
STRESSES	Insecure municipal finances, climate change
SDG	9 – Industry innovation and infrastructure
STATUS	New
TIMESCALE	Medium
ALIGNED ACTIONS	1.4.1 2.2.1 2.2.4 2.3.1 2.3.4 2.3.5 2.4.1 2.4.2 3.4.2 4.1.1 4.4.2



4.1.6

Develop 'build back better' protocols for infrastructure damaged in shock events

DESIRED OUTCOME: Transversal commitments across City departments and other spheres of government that build infrastructure and homes in Cape Town to ensure that infrastructure damaged by shock events is built back stronger as well as supporting the recovery of vulnerable people.

DESCRIPTION: On the tragic occasions that public infrastructure and homes in informal settlements are damaged or destroyed during shock events, there is an opportunity to rebuild in a way that strengthens resilience to future shock events. In Cape Town infrastructure is most commonly destroyed by fire and floods, and to a lesser extent vandalism and arson. Homes in informal settlements are particularly susceptible to damage from floods and fire.

Support efforts should also be focused on the most vulnerable to ensure that they do not experience long term negative consequences.

Recovery from shock events is more than just the responsibility of DRM. All City departments, other spheres of government and societal partners can play a part in developing resilience building initiatives to ensure that destroyed infrastructure and homes are rebuilt in a way that is more robust and safer.

This initiative will:

- Develop 'build back better' protocols for the rebuilding of infrastructure damaged in shock events that includes the consideration of new risk profiles;
- Develop 'build back better' protocols which focus on redesign which can help tackle inequality and inclusivity;
- Ensure a transversal commitment by all City departments to apply a resilience lens when considering rebuilding plans;
- Encourage the consideration of green design elements and soft engineering solutions in rebuilding; and
- Work collaboratively with other spheres of government, private developers and CBOs to scale 'build back better' interventions.

4.1.7 Roll out simulations to prepare for shock events

DESIRED OUTCOME: Increased awareness of and preparation for a wide range of shock scenarios by a broad range of Capetonians resulting in improved business continuity and recovery plans.

DESCRIPTION: Due to uncertainty regarding the likely impacts of future shock events many Capetonians do not actively contemplate what it would mean to survive, adapt and thrive in such contexts. It is often easier for people to downplay the likelihood of any particular shock occurring. Hence it makes sense to practice operating during a shock scenario.


Disaster simulations are common occurrences for DRM practitioners across spheres of government and for supporting NGOs working in the disaster response space. These are vitally important interventions where organisations test their capabilities and coordination for very specific disaster events. There is however an opportunity to multiply the number of people thinking about how shock events could affect their households, communities and businesses.

This initiative will:

- Develop a range of gamified open-source simulations of shock events relevant to Cape Town that can be conducted by organisations in their own work spaces;
- Develop an evaluation tool so that the lessons learnt from each simulation can be captured and operationalised to strengthen systems based on the gaps and vulnerabilities identified for organisational responses.
- Organise an annual multi-organisational simulation event for the purpose of profiling the impacts of possible shocks and displaying the value of 'whole of society' responses.



RESILIENCE VALUE	 Empowers a broad range of stakeholders Promotes leadership and effective management Fosters long-term and integrated planning
QUALITY OF RESILIENCE	Robust
SHOCKS	All
STRESSES	All
SDG	13 – Sustainable cities and communities
STATUS	Pilot
TIMESCALE	Short
ALIGNED ACTIONS	1.4.1 2.3.1 3.4.1 4.1.1 4.1.2 5.2.3 5.3.4



GOAL 4.2 Strengthen individual, family and community resilience

During times of shock, particularly acute natural disasters in urban areas such as fire and flooding, the State, has particular roles to play through its DRM responses. But the reach and capabilities of the State can be severely stretched if shocks are citywide in scale. Hence, the capabilities of people to survive, adapt and thrive in the face of shock events is critically important. The dominant story that emerged after Hurricane Harvey hit Cape Town's American sister city, Houston, and inundated the city with flood water, was one of ordinary people doing extraordinary things to rescue each other.⁷⁵

Pulling together in times of shock is vitally important for the resilience of a city. Capetonians did extraordinary things during the recent drought in coming together to defeat Day Zero, however we cannot be sure how we would have responded if the worst case scenario had arrived and parts of the reticulation had been turned off. Hopefully we would have maintained the collective effort. We need to be shock-ready at multiple scales, with the ability to be cohesive across those divisions that cause us to be divided in daily life.

Shock events do not make decisions, but people certainly can and do.⁷⁶ The decisions people make during shock events depends on their capabilities and the resources available to them. It is understood worldwide that people's vulnerability to risks depends to a large extent on the assets they have available, including physical, financial, human and social assets.⁷⁷ Building individual, family and community resilience requires enhancing these assets. In Cape Town, we need to place a strong emphasis on supporting the resilience-building capabilities of those people who are most vulnerable.

4.2.1 Develop and deploy the Neighbourhood Resilience Assessment

DESIRED OUTCOME: Greater awareness at a local level of shocks and vulnerabilities, more prepared communities for shock events, and the production of standardised data which will assist vulnerable groups to have a greater voice in Cape Town's resilience planning.

DESCRIPTION: In order to devise accurate interventions to build resilience at the neighbourhood level Capetonians need to understand their neighbourhood-specific issues. In some cases, this is already being done by CBOs and by specific City departments but there is an opportunity to strengthen this through standardisation and augmentation.

In moments of shock, neighbours can provide vital support to one another – this ability can be strengthened with deeper knowledge and understanding of relevant local vulnerabilities. This information can result in the development of new partnerships, co-design and investment in new resilience building-initiatives, and an increase in community participation and volunteerism. It can also provide a mechanism to bottom-up urban resilience, empowering stakeholders to link local knowledge to influence planning processes.

The City will:

- Work together with CBOs and academics to develop a Neighbourhood Resilience Assessment (NRA) which can be tailored to specific community profiles and needs;
- Develop both qualitative and quantitative indicators to take stock of the social fabric, access to public facilities and emergency services and relevant demographic markers. It will also include analysis of shocks and stresses most relevant to individual neighbourhoods;
- Use this as an avenue to increase the spread and utilisation of DRM's Family Disaster Preparedness Guidelines;
- Create a tool to generate data which can help guide and monitor local level implementation of the Sustainable Development Goals (SDGs); and
- Work with CBOs in the roll-out of the NRA to communities, linking them to appropriate line departments and resources based on the vulnerabilities which arise through the assessment.

RESILIENCE VALUE	 Empowers a broad range of stakeholders Promotes leadership and effective management Promotes cohesive and engaged communities
QUALITY OF RESILIENCE	Integrated
SHOCKS	All
STRESSES	All
SDG	1 – No poverty
STATUS	New
TIMESCALE	Short
ALIGNED ACTIONS	1.4.1 1.4.2 2.2.1 2.2.6 2.3.1 2.4.2 4.1.1 4.2.2 4.2.3 4.2.4 5.4.1 5.4.3

FLAGSHIP ACTION



The 'Women and Girls Resilience Programme' aims to train girls and women in vulnerable communities in disaster first response like first aid, fire safety and burn treatment. The programme extends further to cover topics like biodiversity, climate change, food security, leadership and career goals. In this way participants are empowered with skills that go beyond disaster response.

RESILIENCE VALUE	 Empowers a broad range of stakeholders Promotes cohesive and engaged communities Promotes leadership and effective management
QUALITY OF RESILIENCE	Inclusive
SHOCKS	Fire, rainfall flooding, disease outbreak, heat wave
STRESSES	Informal housing/settlements, poverty and inequality, climate change
SDG	5 – Gender equality – No poverty
STATUS	Existing
TIMESCALE	Short
ALIGNED ACTIONS	1.3.2 1.4.1 1.4.2 2.3.1 4.1.1 4.2.1 4.2.3 4.2.4

4.2.2 Expand the women and girls resilience programme

DESIRED OUTCOME: The empowerment of women and girls, particularly those living in vulnerable communities, with knowledge and skills that are important for surviving, adapting to, and thriving in the context of shock events.

DESCRIPTION: Women and girls often bear an unequal burden of carrying their households and communities during and after shock events. Global research has shown that, in general, women's workload, their limited decision-making power, and unequal access to and control of resources, reduces their ability prepare, adapt and respond to shock events.⁷⁸ There is evidence to suggest that even during the recent drought in Cape Town, women played a disproportionately large role in water saving initiatives.⁷⁹

Women may be considered the most vulnerable and discriminated group in shock events. For shock events that cause displacement for example, there is an increased risk of physical abuse to women.⁸⁰

A targeted approach to improving the skills and capacities of women and girls, particularly from vulnerable communities, in preparing and responding to shocks events can have a multitude of resilience dividends, including improving the resilience of households and communities against a wide array of shocks and stresses.

This initiative will:

- Expand the 'Women and Girl's Resilience Programme' currently run by the City's DRM Department through partnerships with NGOs and CBOs;
- Enhance the programme by adding new resources on empowerment, gender rights, and accessing education and training; and
- Celebrate the role played by women and girls in responding to shock events in Cape Town by elevating their stories into the mainstream media.



4.2.3

Deploy smart technology and predictive analytics to inform pre- and post- disaster planning

DESIRED OUTCOME: Better early warning systems for shock events and better information on response measures following shock events by utilising smart technology, empowered by stronger predictive analytics.

DESCRIPTION: Raising alerts in Cape Town, whether it be about traffic gridlock or risks regarding storms and flooding, is commonly done through mass media, mostly radio. As the potential shocks facing Cape Town, especially weather-related shocks, grow in likelihood and intensity, we need to improve our ability to warn Capetonians, particularly in the most vulnerable communities, about potential risks so that households and communities can be better prepared. This means attempting to increase the reach of existing efforts to raise alerts, and communicate with the public before, during and after disasters.

Capetonians in different communities currently receive their information relating to shock events in very different ways, including newspapers, radio, television and social media.⁸¹ None of these forms of media offer a reliable way for the City in general, and DRM in particular, to communicate regularly, in real time.

The proliferation of smart phones in Cape Town, even among poorer Capetonians, provides an opportunity for augmenting the messaging around general risk awareness and early warnings for potential natural disasters.

This initiative will:

- Develop a risk alert and emergency information system linked through a City 'app', downloadable by smartphone, that is able to push messages to users;
- Incorporate an emergency contact function into the app so that there is an alternative to calling the City's existing emergency landline number. This will allow people who are deaf and/or cannot communicate verbally to report emergencies and access help if they are in need;
- Develop improved indicators for predictive analytics specifically linked to the most vulnerable areas in the city for the purpose of improving targeted and spatial alerts; and
- Use drones for post-disaster damage assessment.

VALUE	 Empowers a broad range of stakeholders Provides leadership and effective management Promotes cohesive and engaged communities
QUALITY OF RESILIENCE	Integrated
SHOCKS	All
STRESSES	All
SDG	13 – Climate action
STATUS	New
TIMESCALE	Medium
ALIGNED ACTIONS	2.2.1 2.3.5 4.1.1 4.2.1 4.2.2 4.2.4 5.3.2

ENABLING ACTION



'Be a Buddy'

The 'Be a Buddy' is a communityled preparedness model that promotes social cohesion in New York City. In each neighbourhood the City is working to foster buddy systems between social service and community organisations, volunteers, and vulnerable New Yorkers, to be deployed during emergencies to conduct telephone and, if necessary, door-to-door and building level checks on vulnerable individuals.

VALUE	- Promotes cohesive and engaged communities - Promotes leadership and effective management - Supports livelihoods and employment
QUALITY OF RESILIENCE	Redundant
SHOCKS	All
STRESSES	All
SDG	13 – Climate action
STATUS	New
TIMESCALE	Short
ALIGNED ACTIONS	1.2.1 4.2.1 4.2.2 4.2.3 5.2.5

4.2.4 Launch the 'Be a Buddy' programme

DESIRED OUTCOME: Increased social networks, volunteerism and active citizenry that results in Capetonians pulling together in times of shock especially to support the most vulnerable residents.

DESCRIPTION: There are many vulnerable Capetonians across our city, including marginal, excluded or destitute people, young children, unaccompanied children, elderly people without family support and disabled persons. In times of extreme shock events these individuals are most at risk of harm and yet there is little to no coordinated information of who they are or where they live.

There are a multitude of community organisations such as neighbourhood watches, NGOs, CBOs, special interest groups, safety forums and the like that perform primary mandates, but which could be capacitated with new tools and strategies to aid in response and preparedness for shock events.

This initiative will:

- Identify a community in which to pilot the 'Be a Buddy' programme, similar to that of NYC, and encourage residents to sign-up with local organisations to become a 'Buddy' in their respective neighbourhoods;
- Develop training modules on how to 'Be a Buddy' and how to connect to a wide array of information and resources;
- Assist organisations to identify the most vulnerable residents in their area so there is knowledge of where they live and what help they would need in a time of shock; and
- Scale the initiative to more communities within two years of the pilot if successful.




GOAL 4.3

Encourage responsible investment in household and business resilience

Some shock events, like drought and power outages, result in a scarcity of resources like water and electricity. It is not uncommon during and after such events, for households and businesses to invest in alternative methods to secure these resources. For example, during recent periods of load shedding, many households and businesses invested in diesel generators and solar-power systems. Similarly, during the recent drought, some businesses went entirely off-grid and produced potable water using a variety of technologies, while many households invested in rainwater tanks, boreholes and wellpoints to augment water supply for certain uses like watering gardens and flushing toilets.

Investments into alternative resource provision for households and businesses that can afford to do so help them to withstand and even thrive during times of shock. Viewed together, the agglomeration of these investments creates redundancies for the whole system as well.

There are however associated complexities with such private investments that pose challenges for the utilities responsible for managing water and electricity. There are safety concerns for individual users, and there are safety and integrity concerns for the respective utility systems, such as, for example, grey water contamination of drinking water. Further, there are implications for the sustainability of the revenue base for each of these utilities. Substituting municipal water and electricity with private generation results in loss of revenue to the utilities, affecting the overall ability to maintain and expand the services. This is a challenge faced by cities all around the world. For this reason, there is a need to encourage responsible investment in household and business resilience, in a way that achieves multiple benefits, including redundancies, safety and sustainability.



O DEMONSTRABLE ACTION

VALUE	 Provides and enhances natural and manmade assets Meets basic needs Empowers a broad range of stakeholders
QUALITY OF RESILIENCE	Redundant
SHOCKS	Drought, infrastructure failure
STRESSES	Climate change, insecure municipal finances, lack of social cohesion
SDG	6 – Clean water and sanitation
STATUS	New
TIMESCALE	Medium
ALIGNED ACTIONS	2.3.2 2.3.4 5.2.2

4.3.1

Launch a borehole data capture and owner awareness project

DESIRED OUTCOME: Responsible use of boreholes and well-points by private owners for the purpose of protecting and sustaining groundwater by using innovate data and awareness campaigns, and collective action during times of shock to leverage individual resources for the public good.

DESCRIPTION: Cape Town has a wealth of underground water which many households and businesses make use of through boreholes and wellpoints. During the drought hundreds if not thousands more were drilled, and the City itself is developing an abstraction programme in the Cape Flats Aquifer to augment the bulk water system.

However, there is incomplete data on the number of boreholes and well-points, and there is little understanding of usage patterns. This situation is complicated by the fact that the mandate to approve and monitor boreholes and wellpoints lies with the national Department of Water and Sanitation, although borehole owners are expected to register the existence of their boreholes with the City.

Regardless of the intergovernmental complexities, there is an urgent need to ensure that our underground water sources are protected from over-abstraction and that appropriate recharge is done. This initiative will:

- Find innovative solutions to the data challenge in order to develop a comprehensive database of wellpoints and borehole locations and usage;
- Seek to achieve the devolution of the authorising and monitoring functions of wellpoints and boreholes to the City;
- Drive awareness campaigns on appropriate and safe use of wellpoints and boreholes; and
- Explore the feasibility of a community borehole demonstration project, building on an initial feasibility study funded by the Danish Government in 2018.



DILECTIVELY SHOCK-READY CIT

4.3.2 Launch a Property Assessed Clean Energy Programme

DESIRED OUTCOME: Increased ability of households and businesses to build energy security for the purposes of improving resilience to load shedding with the associated benefit of improving Cape Town's contribution to mitigating GHG emissions.

DESCRIPTION: There has been a growing uptake of small-scale embedded generation (SSEG) on residential, commercial and industrial sites in Cape Town in recent years. SSEG refers to power generation under 1 megawatt, and in the case of Cape Town, is usually generated from solar photovoltaic⁸². Regulations require the majority of electricity generated to be consumed on site.

As Capetonians seek to improve their resilience to load shedding more and more property owners are likely to install SSEG. However, the up-front capital costs are expensive, and hence many property owners will not readily consider investments into this technology.


Innovative financing mechanisms need to be explored that allow for a greater number of properties to improve energy security against shock events, while at the same time protecting City revenue streams. One possible option is Property Assessed Clean Energy (PACE), which is widely used in the United States. PACE programs allow a property owner to finance the up-front cost of improvements on a property and then pay the costs back over time through a voluntary ratings assessment.⁸³ The SSEG system is linked to the property, similar to a bond, which allows financing of the system to occur over a long period of time.

This initiative will:

- Explore the feasibility of amending the Special Ratings Areas (SRA) By-law and Policy to allow for PACE SRAs.
- Develop PACE implementation criteria; and
- Trial the implementation of a PACE model.



RESILIE VALUE		Ensure continuity of critical services Provides and enhances natural and manmade assets Meets basic needs
QUALI RESILIE	IY OF NCE	Redundant
SHOCI	(\$	Power outage, infrastructure failure
STRESS	ES	Climate change, insecure municipal finances
SDG		7 – Affordable and clean energy
STATUS	5	New
TIMESC	CALE	Medium
ALIGN ACTIO	ED NS	2.4.1 3.1.1 3.1.3



GOAL 4.4

Explore expanded options for accesing funding mechanisms for shock events

The recent drought has shone a light on how vulnerable Cape Town can be during shock events from the point of view of funding emergency and tactical responses quickly. The City was not easily able to make budgetary provision for temporary water augmentation schemes as it does not have the power to significantly adjust the budget and tariffs outside of the formal legislated time periods, as provided by the Municipal Finance Management Act (MFMA), without the prior approval of the National Minister of Finance.

City-wide and catastrophic shocks events, as unlikely as they may seem, are very different in terms of resourcing requirements compared to localised shocks for which budgetary provision is made on an annual basis. Typically, municipalities, even metropolitan municipalities, would rely on disaster relief funding from the National Department of Cooperative Governance and Traditional Affairs and the relevant provincial government to provide disaster funds, but this is limited in amount, and is not necessarily able to be paid quickly. Shock events pose a risk to the whole of South Africa, and hence there are competing needs across the country, meaning funding relief from other spheres of government cannot be relied upon.

The City cannot provide in its budget or long-term financial plan for reserves for events that might occur as this would result in taxing Capetonians for events that may not occur during their lifetime and is therefore not financially accepted practice.

Yet the issue of funding for city-wide and catastrophic shock events cannot remain unaddressed. The multitude of possible weather-related shocks due to climate change pose a real risk to Cape Town, but so do unforeseen shocks which increase in probability as the world becomes more connected.

4.4.1 Lobby national government for budget flexibility for shock events

DESIRED OUTCOME: Increased ability of the City of Cape Town metropolitan municipality to, in cases of extreme emergency during or following a shock event, commit to unforeseeable and unavoidable expenditure for the purposes of protecting human life and improving adaptive responses of the city.

RESILIENCE

QUALITY OF

RESILIENCE

SHOCKS

STRESSES

SDG

STATUS

TIMESCALE

ALIGNED

ACTIONS

VALUE

DESCRIPTION: The MFMA, section 29, allows in the case of an emergency, for the approval by the Executive Mayor of unforeseeable and unavoidable expenditure for which no provision has been made in an approved budget. In addition, the Municipal Budget and Reporting Regulations set out the prescribed percentage of the annual approved budget which can be authorised by the Executive Mayor in such an event. This limit, based on the City's total revenue, is set at R15 million. Based on the size of Cape Town, in almost every instance of a city-wide shock event, emergency expenditure would far exceed R15 million. This then requires the City to apply to the National Minister of Finance for a departure from this regulation. This cumbersome process means that the City cannot act in an agile way in times of large scale crisis.

This initiative will:

- Engage the National Treasury and the National Minister of Finance on the current approval process for expenditure during times of extreme emergency, and seek amendments thereof; and
- Work collaboratively with the WCG, South African Local Government Association and other metropolitan municipalities to build a coalition of support for possible amendments to the MFMA.



ENABLING ACTION	0	

Ensure continuity of critical services

Promotes leadership and effective

Fosters economic prosperity

Insecure municipal finances

11 – Sustainable cities and communities

management

Resourceful

All

New

Medium

2.3.1 | 5.2.2 |

CAT Bonds

CAT bonds are risk-linked securities that transfer a specified set of risks from a sponsor to investors. The structure of the CAT bond provides for a pay-out to the sponsor if a defined event which can be objectively measured occurs, such as a certain magnitude earthquake.

VALUE	 Ensures continuity of critical services Fosters economic prosperity Promotes leadership and effective management
QUALITY OF RESILIENCE	Resourceful
SHOCKS	All
STRESSES	Insecure municipal finances
SDG	11 – Sustainable cities and communities
STATUS	New
TIMESCALE	Medium
ALIGNED ACTIONS	2.3.1 3.4.2 4.1.1 4.1.2 4.1.5

116

4.4.2

Explore innovative insurance products for catastrophic shock events

DESIRED OUTCOME: Reach an understanding on the efficacy, viability and practicality of investing in innovative insurance products for catastrophic shock events such as long-term drought or city-wide flooding for the purpose of generating emergency funding, and use insights gained to determine whether or not such products should be pursued.

DESCRIPTION: Insurance products for recovery from extreme shock events have been developed by insurance companies for many decades, but more recently they have begun to be developed by government agencies around the world. They are particularly popular in the USA and Japan for purposes of insuring against hurricanes and earthquakes.

Catastrophe bonds (CAT bonds) and other types of insurance linked securities have boomed over the last decade, with the amount invested in them globally rising from US\$22 bn in 2007, to US\$98 bn in 2017.⁸⁴ Such products are very useful for funding recovery operations that cannot be provided from budgetary provisions or from relief sources from other spheres of government.

There is value in exploring the feasibility of such products when one considers the scale of shock events that could possibly strike Cape Town in the future.

The City will:

- Explore the use of innovative insurance products for citywide shock events that could result in pay-outs able to fund recovery efforts;
- Contract actuarial projections of risk to quantify City-amenity and infrastructure loss, as well as potential revenue loss (through lost tax revenue) for future shock types; and
- Consider packaging risk and tendering for insurance products for the City thus covering the payment burden incrementally over time instead of at the moment of a shock event.



SILIENT CAPE TOWN

PILLAR 4

Collaborative, forward**looking City**

VISION

Our City government works collaboratively to mainstream applications of resilience across systems and silos.


The preceding pillars of the Resilience Strategy contain a multitude of actions with very specific outcomes, intended to improve the resilience of individual Capetonians, communities, space and place, mobility, and the economy and jobs.

This pillar is about the underlying processes and behaviours required by the City government to improve resilience across a much wider portfolio of projects, and in so doing impact on the resilience of Cape Town as a whole. It is intended to build resilience considerations into the processes of municipal government, as determined by the enabling municipal legislation and to hotwire resilience thinking into decisions and planning.

The inclusion of 'Resilience' as one the guiding principles of the IDP, has kickstarted the process of mainstreaming resilience throughout the City government. This is a complex task to perform. Achieving the required changes in internal governance will require a significant change management effort on the part of all officials in the organisation who already operate in a complex legislative environment. The aim is not to add new areas of work for officials, but rather to break down silos between existing areas of work and project portfolios, in a way that will deliver a areater number of resilience dividends to Capetonians.

Key to success will be enhancing the capabilities of staff, most notably around adaptive management. In a future of uncertainty and increased disruption, the ability to solve complex problems will be even higher. Data and information will need to be harnessed toward better, more informed decisions, and long-term plans need to consider possible pathways for multiple futures. Better coordination among local regional and national systems will also prove critical for the purpose of delivering increased resilience in the urban environment.

The recent drought, and the response thereto, offers an excellent starting point for officials in the City to consider what it means to manage a system under stress with an uncertain picture of the future (in this case, the amount of rainfall). We cannot afford to lose the learnings from the drought which will prove invaluable in similar scenarios that crop up. Across Cape Town we must consider how we make City interventions more resilient, and how officials will work with Capetonians through partnerships and collaboration to improve not only outcomes, but also our city's future.



GOAL 5.1

Develop and approve portfolios of projects that maximise the resilience dividend

In recent years the City has developed a sophisticated Corporate Project Portfolio Management system which enables the alignment of projects, mostly capital projects, with organisational strategy. Results have shown this to be an effective mechanism for resource allocation and improved service delivery, achieved clear decision-support, screening, assessment and advice to senior management on the composition of the portfolio, its progress against plans and any conflicting priorities.

Cape Town's Resilience Strategy presents an opportunity to consider resilience building benefits across whole portfolio of projects rather than for individual projects. This means for example that the City can de-silo its resilience efforts, building a pipeline of projects across sectors intended to address particular shocks and stresses, or combination thereof. A multiyear pipeline of projects streamlines the City government's response, allowing for decisionmakers to make quicker choices within the context of constrained municipal budgets, to pursue new strategic directions as new information or risks emerge.



FLAGSHIP ACTION

RESILIENCE VALUE	 Promotes leadership and effective management Fosters long-term and integrated planning Fosters economic prosperity
QUALITY OF RESILIENCE	Robust
SHOCKS	All
STRESSES	All
SDG	11 – Sustainable cities and communities
STATUS	New
TIMESCALE	Medium
ALIGNED ACTIONS	2.2.6 4.1.4

5.1.1 Screen for resilience in the management of capital project portfolios

DESIRED OUTCOME: Improved alignment of major infrastructure programmes so that the resilience dividend in the built urban environment is maximised over the long-term.

DESCRIPTION: Investment in infrastructure is a core part of the City's business. In the past, infrastructure programmes have focused on largely traditional plans of isolated utility maintenance, upgrades, and expansion. Coordination requires understanding the future urban requirements of the city, especially adaptations that will be needed to manage the impacts of major shocks such as floods and fire, and stresses such as rapid urbanisation.

- Utilise a resilience lens to inform programme and design principles for long-term infrastructure plans;
- Conduct analysis across portfolios of projects to search for commonalities, gaps and potential dividends in infrastructure plans that seek to address prioritised shocks and stresses; and
- Ensure that each budget submission to the Council is based on a 15-year detailed projection of infrastructure needs focused on each sector with vetting by related infrastructure sectors and managed by a central strategy analysis team.



5.1.2

Maximise the resilience dividend at the project conceptualisation stage

DESIRED OUTCOME: Every project initiative in the City will have resilience planning as part of its methodological approach, thus increasing the opportunity for maximising the resilience dividends.

RESILIENCE

QUALITY OF

RESILIENCE

SHOCKS

STRESSES

SDG

STATUS

TIMESCALE

ALIGNED

ACTIONS

VALUE

DESCRIPTION: The conceptualisation phase of a project occurs in the initial design activity when the scope of the project is drafted and a list of the desired design features and requirements is created.

Every project, no matter what type, follows a methodology of one kind or another. Every project also requires a means for understanding whether its original objectives have been realised beyond financial or execution performance. The means of doing this is by carefully defining the value that projects wish to create.

The City will:

- Ensure that careful mapping of the benefits which need to be realised during the course of and after a project's completion is conducted;
- Seek to maximise the resilience value of projects, one of the definable categories of benefits that can be identified for projects, by searching for project co-dependencies, mechanisms for community collaboration, and interdepartmental or inter-organisational project collaboration; Strong consideration will be given to financial, economic, environmental and social resilience; and
- Assess the resilience benefits during the course of a project and at its completion, with key knowledge outcomes of what worked and what did not work feeding back iteratively into successive benefit network concepts.



Promotes leadership and effective

Fosters economic prosperity

Fosters long-term and integrated planning

11 – Sustainable cities and communities

management

Robust

All

ΔII

New

Mediun

2.2.6 | 2.2.2 | 2.2.3



122

Mainstream resilience in city decisionmaking

There are numerous governance processes that the City must follow that are rigorous in nature, ensuring that projects and programmes are delivered on time so that the annual approved municipal budget is expended in the way that it was intended. Looking ahead, there is an opportunity to run a resilience lens through these processes to improve outcomes in times of emergency and otherwise.

Central to this is better coordination among local, provincial and national systems for the purpose of delivering increased resilience in the urban environment. For the City, being fully able to respond to the prioritised shocks and stresses is sometimes hampered by certain functions in the urban environment being held by another sphere of government. Matters such as devolving the rail operations, the ability of the City to purchase electricity from IPPs and other functions to the sub-national level may take time to resolve. As we look to a more resilient future, an improvement in intergovernmental relations and greater collaboration among all spheres of government are in the interest of all Capetonians.

ENABLING ACTION

ENABLING ACTION

Incorporate resilience considerations into integrated risk management

DESIRED OUTCOME: Productive use of the data generated by the City's extensive Integrated Risk Management System to generate a multitude of new resilience-building actions and strong consideration by City risk champions of how the wide variety of shocks and stresses relevant to Cape Town can impact on operations.

DESCRIPTION: Integrated risk management includes the process designed to identify potential events that may affect the City and to identify ways of managing these, in order to provide reasonable assurance that the City is able to achieve its objectives. The City generates a significant amount of data points as part of this annual risk management process which is reviewed every quarter.

While this conventional style of risk management planning is effective for dealing with isolated departmental risks, it has limited application at the organisational level. There is hence an opportunity for innovation that enhances our resilience building efforts.

The City will:

5.2.1

- Use data analytics, from word recognition in risk plans to neural networking, to extract undetected system-wide risks by searching for commonalities and interdependencies that have yet to be explored or unpacked, and then developing approaches and responses to them;
- Conduct an annual review of prioritised shocks and stresses in partnership with societal stakeholders and integrate these into the Integrated Risk Management System for regular consideration by City risk champions; and
- Include regular feedback on relevant emerging risks to the Municipal Disaster Management Advisory Forum for consideration.



RESILIENCE VALUE	 Empowers a broad range of stakeholders Promotes leadership and effective management Ensures continuity of critical services
QUALITY OF RESILIENCE	Integrated
SHOCKS	All
STRESSES	All
SDG	11 – Sustainable cities and communities
STATUS	New
TIMESCALE	Short
ALIGNED ACTIONS	2.2.6 2.3.1 2.3.5 3.4.2 4.1.2

RESILIENCE VALUE	 Promotes leadership and effective management Ensures continuity of critical services Promotes social stability, security and justice
QUALITY OF RESILIENCE	Integrated
SHOCKS	All
STRESSES	All
SDG	11 – Sustainable cities and communities
STATUS	New
TIMESCALE	Short
ALIGNED ACTIONS	2.1.2 2.3.2 2.3.3 2.3.4 3.1.2 3.2.2 4.1.3 4.3.1 4.4.1

5.2.2

Improve intergovernmental relations for resilience

DESIRED OUTCOME: Effective and streamlined intergovernmental relations for the purpose of building resilience to prioritised shocks and stresses, particularly where the effectiveness of Cape Town's responses relies on powers and competencies beyond the control of the City government.

DESCRIPTION: Intergovernmental relations refers to the relations that arise between different governments or between organs of state from different governments in the conduct of their affairs and is governed by the Intergovernmental Framework Act, Act 13 of 2005.⁸⁵

Both the national and provincial governments have significant control over functions implemented in the urban environment that contribute to city resilience. For example, the provincial government controls the provision of basic education and national government controls SAPS.

The City has found itself at odds with the national government on a number of occasions in recent years, including the functioning of and developmental plans for Metrorail, the supply of bulk water during the context of the drought, and the inability of the City to purchase renewable energy directly from IPPs.

- Develop an Intergovernmental Relations Policy for the purpose of guiding City approaches to intergovernmental relations; and
- Create a prioritisation list of urgent intergovernmental matters that impact upon Cape Town's resilience capabilities and design tailor-made tactical responses to each issue.



5.2.3 Adaptive management capabilities for resilience

DESIRED OUTCOME: A cohort of leaders in the City government capable of managing in volatile, uncertain, complex and ambiguous environments, who are acutely aware of the shocks and stresses that confront Cape Town and how these affect their functional responsibilities, and who are committed to finding solutions to problems rooted in reflective learning and adaptation.

DESCRIPTION: Adaptive management focuses on changing a system, either by improving the existing trajectory, or by changing the trajectory altogether.

Adaptive management includes a high level of experimentation, where some initiatives will work while others will not. It includes strong monitoring processes that feed a continual flow of information that sheds light on the operating environment and the ability of the organisation to change strategies, plans and activities rapidly in response to this new information.⁸⁶

The City will:

- Include adaptive management competencies in its City Leadership Development Framework;
- Provide training and coaching to staff on adaptive management; and
- Develop a community of practice to allow leaders at all levels of the organisation to reflect and learn together.



VALUE	 Empowers a broad range of stakeholders Promotes leadership and effective management Ensures continuity of critical services
QUALITY OF RESILIENCE	Flexible
SHOCKS	All
STRESSES	All
SDG	11 – Sustainable cities and communities
STATUS	New
TIMESCALE	Short
ALIGNED	4.1.6 5.2.4 5.3.4

VALUE	 Promotes leadership and effective management Empowers a broad range of stakeholders Ensures continuity of critical services
QUALITY OF RESILIENCE	Robust
SHOCKS	All
STRESSES	All
SDG	11 – Sustainable cities and communities
STATUS	New
TIMESCALE	Medium
ALIGNED ACTIONS	2.2.6 5.2.3 5.3.1 5.3.2 5.3.4 5.4.1

ENABLING ACTION

ENABLING ACTION

5.2.4 Improve decision-making for systems in stress

DESIRED OUTCOME: Improved decision-making for systems in stress based on trigger points that deliberately require consideration of whether alternative strategies or action plans need to be implemented in order to ensure the integrity of such systems.

DESCRIPTION: Cape Town has many complex urban systems managed by the City government. These include public utility services like the water service, the waste management service, and the electricity generation and distribution service. Others systems include stormwater management, traffic management, and primary health care management.

Shocks and stresses can severely disrupt the normal operations of systems. For example, rapid demographic shifts due to spikes in urbanisation, severe weather-related shocks as a result of climate change, or quick rises in local poverty levels as a result of national or even global economic crises can change the functioning of systems quicker than might have been anticipated.

The past performance of systems under stress is not necessarily a good predictor of future performance under similar stresses, particularly as complexity can be heightened when multiple shocks and stresses intersect at the same time.

- Identify trigger points for the most critical urban systems that determine when alternative courses of action need to be considered for implementation; and
- Develop the measures of accountability for the nature of decisions taken and the information and assumptions used to arrive at the decisions.



5.2.5

Engage in inclusive public participation processes that empower Capetonians

DESIRED OUTCOME: Improved methods of public participation and engagement that empower Capetonians to actively contribute to City decision-making processes, and which result in the codesign and co-ownership of projects and plans that have multiple resilience dividends.

DESCRIPTION: Meaningful public engagement and public participation processes can produce multiple resilience dividends. Capetonians understand the shocks and stresses relevant to their respective communities better than anyone else, hence they are best place to co-design and co-own the initiatives, programmes and policies that affect them.

There needs to be a focus on increasing points of engagement throughout planning and project lifecycles. Trust-building is a long process, and hence the City and its officials must be prepared to invest time into achieving better outcomes at the community level.

The City will:

- Develop a framework that sets out the rationale, mechanisms, tools, institutional structure and arrangements to develop and support the building of lasting and beneficial partnerships between the City and Capetonians;
- Innovate with different engagement and participation methodologies to determine what delivers the best results in different circumstances;
- Invest in the training of staff to be skilled facilitators of engagement and participation processes; and
- Build a community of practice for engagement and participation by facilitators for reflective learning.



ENABLING ACTION	0	

RESILIENCE VALUE	 Promotes leadership and effective management Empowers a broad range of stakeholders Promotes cohesive and engaged communities
QUALITY OF RESILIENCE	Inclusive
SHOCKS	All
STRESSES	All
SDG	11 – Sustainable cities and communities
STATUS	New
TIMESCALE	Medium
ALIGNED ACTIONS	2.2.1 2.2.6 2.4.2 4.2.4



GOAL 5.3

Enhance knowledge management and data use

High quality data is essential for robust decision-making particularly in complex urban environments confronted by rapid urbanisation, climate change, globalisation and fast-moving technological change. As we seek to resolve long-standing stresses and prepare for both known and unknown shocks to our urban systems, data that generates rapid insight for decision makers will play a key role developing resilient actions.

The City has become increasingly data savvy in recent years. In 2015 it launched its Open Data Portal, joining a large number of prominent global cities that share data sets with the public for social and economic benefit. In 2018 the City approved its first Data Strategy and began to develop its competencies in data science. We now have an opportunity to develop even more sophisticated insights into changes in the urban environment, with a growing emphasis on improving our predictive capabilities.

Growing complexity in the urban environment presents a new mandate to consider possible pathways for multiple futures and their effect on the City's long-term plans. Current plans can and will be impacted upon by a range of shocks and stresses. These need to be fully considered, and plans need to be flexible enough to withstand a range of scenarios.

Similarly, when shocks do strike, we need to be prepared to reflect and learn from the events, in order to adjust plans and strategies accordingly, and to improve responses to future shocks.

5.3.1 Use data for resilient decision-making

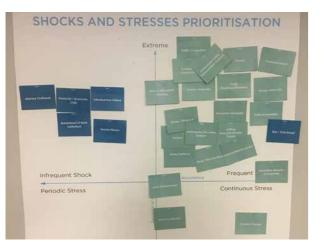
DESIRED OUTCOME: Enhanced use of data science to improve decision support systems, helping to make more informed decisions in a future which is expected to be increasingly complex with regard to the intersection of shocks and stresses.

DESCRIPTION: Data science is a multi-disciplinary field that uses scientific methods, processes, algorithms and systems to extract knowledge and insights from data in various forms, both structured and unstructured.⁸⁷ It is in the early stages of development in the City.

Data science has significant potential to complement resiliencebuilding initiatives. It can be used to determine the probability of certain outcomes - which is important when managing large systems like the water reticulation system. It can also be used to determine risks and the possible behaviour of systems, for example early warnings for abnormal flow of traffic, which can result in quicker response times from traffic officials thereby decreasing the impact of shocks and stresses.

The City will:

- Develop its data science capabilities so that multiple projects can be pursued simultaneously;
- Catalogue all data sets in the organisation and source data sets from societal partners. Data sets will be cleaned and prepared for use in predictive analytics and cost-benefit analyses;
- Build or use data driven models to understand the dynamics of urban, social, and economic conditions, helping to inform our future investment and programmatic decisions;
- Develop partnerships with research institutions to collect, clean and analyse data for decision-making; and
- Prepare its data sets for easy remote access, improving their accessibility to researchers and outside organisation, thereby improving the scope of knowledge our predictions and probability models have access to and can benefit from.



RESILIENCE VALUE	 Ensures continuity of critical services Provides and enhances natural and manmade assets Fosters long-term and integrated planning
QUALITY OF RESILIENCE	Resourceful
SHOCKS	All
STRESSES	All
SDG	11 – Sustainable cities and communities
STATUS	Pilot
TIMESCALE	Short
ALIGNED ACTIONS	2.3.2 2.4.2 2.5.2 5.2.4 5.3.2 5.4.3

VALUE	 Ensures continuity of critical services Provides and enhances natural and manmade assets Fosters long-term and integrated planning
QUALITY OF RESILIENCE	Resourceful
SHOCKS	Cyberattack, infrastructure failure, power outage
STRESSES	Insecure municipal finances
SDG	11 – Sustainable cities and communities
STATUS	New
TIMESCALE	Medium
ALIGNED ACTIONS	4.1.2 4.2.3 5.2.4 5.3.1

5.3.2

Develop resilient technology platforms to enhance service delivery and improve cyber security

DESIRED OUTCOME: Improved robustness of the transactional and analytical platforms that the City uses to conduct its business and deliver its services, in order to reduce the risk of cyberattack and promote new innovations.

DESCRIPTION: The City operates a number of legacy systems. These are computer systems or application programmes that have been in operation for a long time, and which will attract significant costs if they are to be redesigned or replaced.

The risk of multiple legacy systems makes the City more vulnerable to operational failures and exposes the City to risks of cyberattack.

It is imperative that the City consider its past and future technology platforms for transactions and data analysis.

- Conduct a risk based audit using a resilience lens of the legacy systems. The risks of neglecting the systems replacement and upgrade will be quantified and will be used to motivate for future funding proposals, especially within operating expenditure which is where future technology needs will receive a majority of their funding from; and
- Explore what the balance should be between cloud-based data sets and physical data centres, aiming to achieve a balance between transactional needs, security needs, and the capabilities required for advanced analytics.



5.3.3 Utilise robust scenario planning for improved resilience

DESIRED OUTCOME: Improved anticipation of a multitude of futures when considering the development of strategies and plans for the purpose of developing resilient actions in the urban environment.

DESCRIPTION: The best laid strategies and plans must consider a variety of plausible, possible futures. The urban environment is impacted upon by a number of global and local shocks and stresses that can impact on the achievement of organisational goals. Scenario planning can be used to guide decision making, ensuring strategies and plans are robust and stress tested against possible futures.

The City will:

- Build models of future scenarios in the urban environment, using data science and qualitative methods of analysis and interrogation. These will use parameters for potential future likelihoods which will be modelled at a relatively simple scale;
- Consider the theoretical possibilities of changes in conditions and parameters within the urban environment which may be extrapolated from without trying to build complete models; and
- Compute the effect of changes in order to assess patterns and possible eventualities at a multitude of scales, including the ward, neighbourhood or city-level, as required.



VALUE	Promotes leadership and effective management Fosters long-term and integrated planning Empowers a broad range of stakeholders
QUALITY OF RESILIENCE	Robust
SHOCKS	All
STRESSES	All
SDG	11 – Sustainable cities and communities
STATUS	New
TIMESCALE	Short

2.2.6 | 2.3.1 | 2.2.6 | 5.2.4

ALIGNED

ACTIONS

VALUE	- Empowers a broad range of stakeholder - Promotes leadership and effective management - Promotes cohesive and engaged communities
QUALITY OF RESILIENCE	Reflective
SHOCKS	All
STRESSES	All
SDG	11 – Sustainable cities and communities
STATUS	New
TIMESCALE	Short
ALIGNED	1.4.1 2.3.1 2.3.5 4.1.6 5.2.4

5.2.3

ENABLING ACTION

ACTIONS

ENT CAPE TOWN

132

5.3.4

Develop an open source reflective learning tool for deployment after shock events

DESIRED OUTCOME: A culture of reflective learning after shock events to allow decision makers and affected stakeholders to outline what happened, how decisions were made and the consequences thereof, and lessons learnt - for the purpose of improving performance next time a similar shock occurs.

DESCRIPTION: Reflection and learning are vitally important parts of building a resilient city. There is for example much that needs to be reflected upon following the recent drought, especially as our drought periods are expected to become more frequent and intense in the future.

- Develop an open source reflective learning tool with associated training methodologies on how to deploy it;
- Use the tool after shock events to allow relevant stakeholders to share their recollections of shock events and to document learnings for the purpose of amending strategies, policies and plans in preparation for future shock events. Wherever feasible, academic partners will be invited to join in reflective learning sessions;
- Develop case studies and share them with the community of practice on resilience both regionally and globally; and
- Make the reflective learnings available to organisations across Cape Town and encourage their use after shock events.



GOAL 5.4

Monitor and evaluate resilience outcomes

Monitoring and evaluation is a critical component of strategy implementation. Accompanying Cape Town's Resilience Strategy is an implementation plan that will be subject to oversight by the relevant City Council Section 79 committees. The plan will focus on both the outputs and outcomes of the individual actions in the Strategy that will contribute to building resilience in Cape Town. In addition, reports on the progress of actions will be included on the agenda of the Municipal Disaster Management Advisory Forum.

It is difficult to objectively measure resilience in any context. Resilience is best understood after a shock event, and even then it is complex, as shock events can play out in different ways. The most we can do is build resilience using the best available information. It is thus important to have innovative resilience evaluation tools available that provide insight into the resilience of systems or communities during good times and bad. These tools are mostly reflective in nature, and can be populated with both quantitative data and personal insights from community members or thematic experts.

Correctly deployed, these evaluation tools can help to build a common understanding of resilience at a multitude of scales among groups of stakeholders. They can be used to measure progression or regression, and to guide the development of new actions and investments. O ENABLING ACTION

VALUE	 Fosters long-term and integrated planning Provides leadership and effective management Empowers a broad range of stakeholders
QUALITY OF RESILIENCE	Reflective
SHOCKS	All
STRESSES	All
SDG	11 – Sustainable cities and communities
STATUS	Pre-existing
TIMESCALE	Medium
ALIGNED ACTIONS	4.2.1 5.2.4 5.4.2 5.4.3

5.4.1 Evaluate city-wide resilience by 2021

DESIRED OUTCOME: Provision of quality data and insights for the purpose of assessing progress in the attainment of resilience goals in the Resilience Strategy, to understand relative progression or regression of city-wide resilience over time, and to inform decision-making on new or amended programmes and projects.

DESCRIPTION: Cape Town has had an association with the City Resilience Index (CRI) since 2015 when it was a pilot city during the development thereof. The first full CRI for Cape Town was conducted in 2018. The next iteration of the CRI will be able to produce the first comparison over time. The CRI includes 156 qualitative and 156 quantitative indicators.

- Evaluate the city-wide urban resilience using the CRI by no later than the end of 2021 in order to assess the relative progress or regression of resilience-building outcomes;
- Ensure that the process of populating the next CRI is done through a widely consultative process;
- Amend and add relevant indicators to the CRI in the short-term to more accurately reflect the contribution that the informal sector makes to resilience in Cape Town including for the informal economy, informal transport and informal settlements. This will be done in partnership with CBOs working in informal settlements to ensure that the most appropriate qualitative and quantitative indicators are identified;
- Assess the efficacy of conducting other city-wide resilience assessments including use of ISO 37123 – Indicators for Resilient Cities – in order to work with indicator sets that are comparable with other cities.



5.4.2 Determine progress towards attainment of improved water resilience

DESIRED OUTCOME: Production of a fully populated city water resilience framework for Cape Town, outlining relative strengths and vulnerabilities of the city water system against the drivers of water resilience, for the purpose of supporting decision making.

DESCRIPTION: In 2018 Cape Town joined a group of 100RC member cities, including Mexico City, Miami, Amman, Greater Manchester, and Thessaloniki in developing the City Water Resilience Framework (CWRF). Developed by engineering consultancy Arup and funded by the Rockefeller Foundation, the cities sought to identify the drivers of water resilience.

The tool will become available for deployment in cities around the world in 2019. Once deployed in Cape Town, it will perform a necessary function of assessing changes in the urban water system during the implementation of the Cape Town Water Strategy (2019), which sets out to make Cape Town water resilient on its journey to being water sensitive by 2040.

This initiative will:

- Conduct a full assessment of Cape Town's water resilience using the CWRF, providing information on the city's relative water resilience strengths and vulnerabilities;
- Ensure that the process of completing the assessment includes stakeholders from all spheres of government, academia, community based organisation, agriculture and business;
- Share the results so that a common understanding of water resilience can be attained, and so that organisations in the city can use the information to determine their own water-related actions and investments; and
- Repeat the assessment every three years to determine changes, which will be used to inform future decision-making.



RESILIENCE VALUE	 Fosters long-term and integrated planning Ensures continuity of critical services Empowers a broad range of stakeholders
QUALITY OF RESILIENCE	Reflective
SHOCKS	Drought, rainfall flooding
STRESSES	Climate change, informal settlements, rapid urbanisation
SDG	11 – Sustainable cities and communities
STATUS	New
TIMESCALE	Short
ALIGNED ACTIONS	2.3.1 2.3.2 2.3.4 2.3.5 5.4.1

RESILIENCE VALUE	 Fosters long-term and integrated planning Ensures continuity of critical services Empowers a broad range of stakeholders
QUALITY OF RESILIENCE	Reflective
SHOCKS	All
STRESSES	All
SDG	11 – Sustainable cities and communities
STATUS	Pilot
TIMESCALE	Medium
ALIGNED ACTIONS	2.2.1 2.2.6 2.3.1 4.2.1 5.3.1 5.4.1



1

5.4.3

Develop a vulnerability index for each ward in the city

DESIRED OUTCOME: Practical, data-driven insights into ward-level determinants of relative vulnerability to shocks and stresses for the purpose of improved planning and assignment of resources.

DESCRIPTION: The extent to which a community is resilient to a range of shocks and stresses is heavily dependent on the vulnerability of that community. There are many factors which can affect a community's resilience, such as the local crime rate, the time it takes to travel to the closest hospital or police station, and the level of unemployment.

There are a range of social, economic and environmental indicators which can be used to determine degrees of vulnerability. Data sets from the National Census, the General Household Survey and the annual release of crime statistics for each police precinct, among other data sets, can be used to develop quantitative resilience assessment at a ward level.

This information can be used to improve district planning, and can offer a lens for improved targeting of disaster preparedness measures and deployment of community assistance programmes.

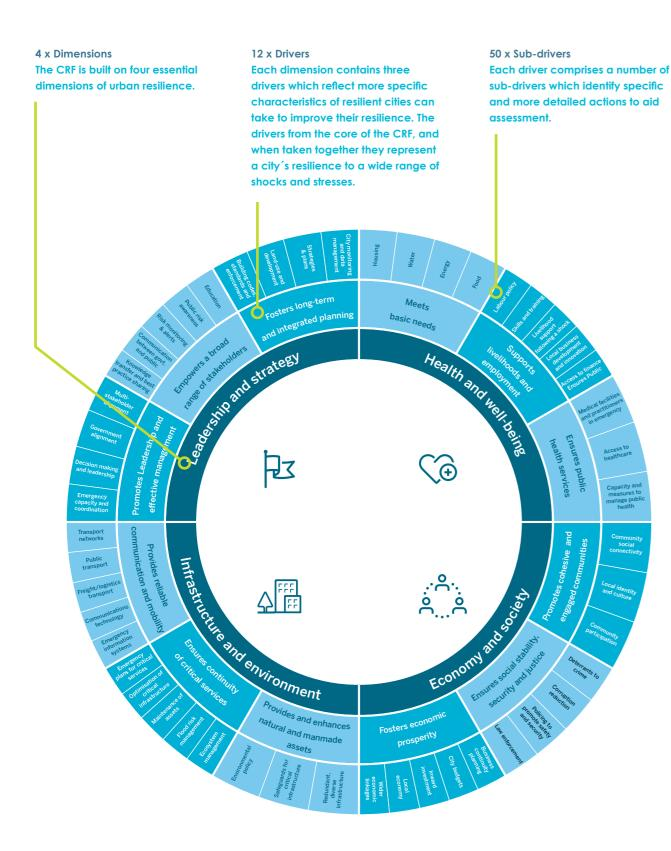
Vulnerability indices at a ward level in Cape Town have previously been completed by researchers, but a confirmed methodology for consistent use in the City government has not been concluded.

This initiative will:

- Develop a set of indicators for which quantitative data can be extracted at a ward level to be used as a basis for a resilience assessment;
- Develop, as far as possible, a selection of leading indicators which can be regularly updated and that do not solely rely on data sets such as the National Census which are updated infrequently;
- Share updated resilience assessments for the ward level with Sub-Councils to be used as a practical tool for informing ward projects to improve resilience; and
- Include feedback from these assessments to the Municipal Disaster Management Advisory Forum for consideration.

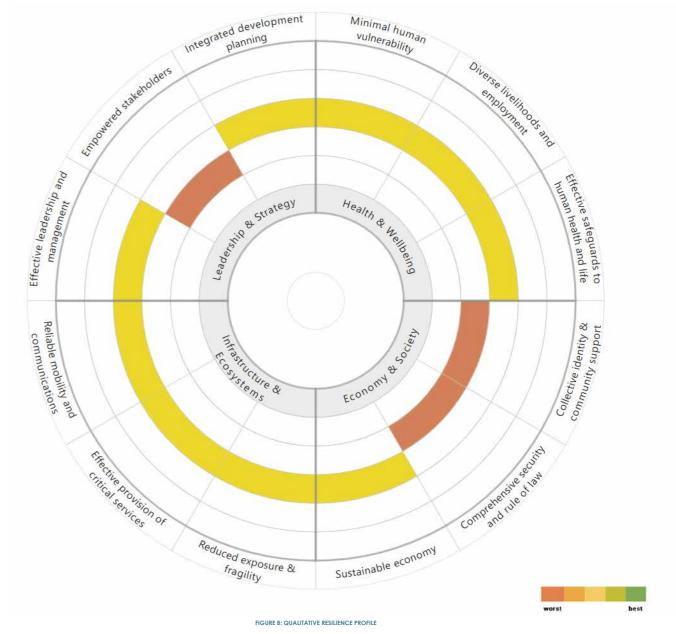
Annexure 1 The City Resilience Framework

The City Resilience Framework (CRF) comprises four dimensions and 12 drivers, which together describe the complex and interdependent issues that contribute to a resilient city.



Annexure 2 The City Resilience Index (CRI)

The CRI provides a baseline understanding of the resilience The index is not only useful for the City government - it of Cape Town at the present moment. Based on the same can also be used by business, academia and community drivers and dimensions as the CRF, outlined in the Resilience based organisation for further analysis, understanding Strategy (see image of the CRF in Annexure 1), it measures and information. While the index enables cities to assess relative performance over time in a city rather than being and measure their present-day performance, it also a comparison between cities.⁸⁸ It thus does not deliver a provides information on the areas of focus for improving single score against which cities can be rated or ranked future resilience. This is achieved by the assessment and in terms of resilience. Rather it provides a common basis of measurement of a maximum of 156 qualitative and 156 measurement and assessment to better facilitate dialogue quantitative data points. The visual outputs for Cape Town's and knowledge-sharing between cities and within cities. CRI can be seen below in figure 8 and figure 9 and should The CRI also provides an indication of the strength of each be viewed in relation to each other. dimension in relation to the qualities of resilience.



There are several insights that can be gained from the qualitative and quantitative profiles. During the phase I of the strategy development process these were reviewed along with the outputs of other tools including the perceptions of residents of informal settlements and backyards who were surveyed. These can be viewed in the PRA.⁸⁷

There is room for improvement in all drivers of resilience in Cape Town, particularly if one concentrates on the qualitative profile. While no driver of resilience is excluded from the Strategy, it is important to highlight certain drivers that present particularly high degrees of resilience vulnerability and which require a heightened focus to supplement existing plans and strategies of government and existing community and business actions.

These include:

- Livelihoods and employment
- Empowered stakeholders
- Security and rule of law
- Lack of collective identity and community support


A number of actions in the Resilience Strategy attempt to improve these drivers of resilience so that Cape Town is better able to survive, adapt and thrive no matter what acute shocks and chronic stresses are experienced.

Annexure 3 Interdependencies of the resilience-building actions in the strategy

In the analysis of the outputs of the CRI (see Annexure 2), areas of vulnerability requiring particular focus were highlighted. These include: empowered stakeholders; social stability, security and justice; livelihoods and employment; and cohesive and engagement communities. In figure 10, the interdependencies of the values of each action in the Resilience Strategy are mapped. The interdependencies map shows a broad range of actions when viewed together. The actions in the Resilience Strategy, when implemented, will contribute to building resilience across all drivers of city resilience. The map, however, also shows that the actions disproportionately respond to the four areas of particular vulnerability that are highlighted in the CRI.



FIGURE 9: QUANTITATIVE RESILIENCE PROFILE



140

FIGURE 10: MAPPING OF INTERDEPENDENCIES USING THE DRIVERS OF THE CRE

Annexure 4

Summary of actions including alignment with SDGs

NAME OF ACTION	DESIRED OUTCOME	TYPE OF ACTION	TIME FRAME	QUALITY	SDG ALIGNMENT
Goal 1.1: Increase awarer	ness, access to and uptake of me	ntal health supp	port		
Action: 1.1.1 Develop an anti-stigma, mental health public messaging campaign	Decreased stigma of mental disorders in Cape Town and more awareness, education and community support around the issue for the purpose of building psychological resilience in society	Flagship action	Short	Flexible	Target 3.4 By 2030, reduce by one third premature mortality from non-communicable diseases through prevention and treatment and promote mental health and well-being
Action: 1.1.2 Extend mental health training to include traditional healers and unlicensed herbalists	Increased mental health literacy amongst traditional healers and unlicensed herbalists, resulting in decreased stigma around non- psychotic mental illness and greater access to treatment for patients.	Enabling action	Medium	Integrated	Target 3.4 By 2030, reduce by one third premature mortality from non-communicable diseases through prevention and treatment and promote mental health and well-being
Action: 1.1.3 Expand mental health training for primary health clinics and lay counsellors	An increased number of community healthcare workers and lay counsellors who are trained and equipped to diagnose and provide support for Capetonians living with mental disorders, resulting in a reduction of the mental health treatment gap and the co-morbidity impacts of mental disorders.	Enabling action	Medium	Resourceful	Target 3.4 By 2030, reduce by one third premature mortality from non-communicable diseases through prevention and treatment and promote mental health and well-being.
Goal 1.2: Embrace a more rates and trauma	e holistic approach to policing an	d crime preven	tion to break	the cycle of vi	olence and lower recidivism
Action 1.2.1 Grow the number of neighbourhood safety teams across Cape Town	Increased safety in communities through a holistic approach to law enforcement which includes social as well as enforcement interventions and which produce multiple resilience dividends including decreased trauma.	Flagship action	Short	Integrated	Target 16.1 Significantly reduce all forms of violence and related deaths everywhere
Action 1.2.2 Re-establish the Ceasefire programme in Cape Town	Diversion of high-risk youths from gangs through social interventions and community engagement that result in increased alternate, positive opportunities for the targeted youths and a decrease in violence and trauma.	Enabling action	Short	Resourceful	Target 16.1 Significantly reduce all forms of violence and related deaths everywhere
Action: 1.2.3 Create a live database of referral networks	Easily accessible, up-to-date information of referral networks for at-risk individuals, victims or crime and Capetonians living with substance abuse or mental illness.	Enabling action	Short	Resourceful	Target 3.5 Strengthen the prevention and treatment of substance abuse, including narcotic drug abuse and harmful use of alcohol
Action: 1.2.4 Encourage cross-societal support for diversionary programmes in Cape Town	Increased support across society for CBOs and NGOs delivering diversion programmes for people at risk which create alternate pathways that can increase social cohesion and decrease violence and trauma.	Enabling action	Short	Resourceful	Target 16.1 Significantly reduce all forms of violence and related deaths everywhere
Action: 1.2.5 Increase the number of school resource officers across the city	Increased ability for children to safely access learning opportunities and increased identification and diversion of at-risk individuals from negative influences within the school environment.	Enabling action	Medium	Resourceful	Target 16.2 End abuse, exploitation, trafficking and all forms of violence against and torture of children
Action: 1.2.6 Increase the number of walking buses across the city	A greater number of children in vulnerable communities are able to safely walk to and from school without being affected by crime, gang activity, and sexual violence through joint efforts of community members to occupy space.	Enabling action	Short	Resourceful	Target 16.2 End abuse, exploitation, trafficking and all forms of violence against and torture of children
Action: 1.2.7 Maximise the resilience dividend of facility protection officers across the city	Decreased vandalism of City government facilities and improved protection of City officials offering frontline service delivery to communities while providing co-benefits to the surrounding communities in terms of crime prevention and assistance in times of shock	Enabling action	Short	Resourceful	Target 16.1 Significantly reduce all forms of violence and related deaths everywhere

Goal 1.3: Compat alscrimi	nation and build social cohesion				
Action: 1.3.1 Launch public messaging campaign and public dialogue series to address discrimination	Increased awareness of discrimination and its negative impacts on individual Capetonians and efforts to build a cohesive city, and more emboldened Capetonians willing and able to stand up against discrimination where it impacts themselves and others.	Enabling action	Short	Reflective	Target 10.3 Ensure equal op and reduce inequalities of outcome, including by elim discriminatory laws, policies and practices and promoti appropriate legislation, poli action in this regard
Action: 1.3.2 Launch a campaign to reduce violence against women and children through education and early intervention	Increased awareness of the legal rights and protections around violence against women and children, and knowledge of avenues and support available when responding to this violence.	Enabling action	Medium	Resourceful	Target 5.2 Eliminate all form violence against all womer in the public and private sp including trafficking and se other types of exploitation Target 16.2 End abuse, exp trafficking and all forms of v
Action: 1.3.3 Celebrate diversity and build cohesion and inclusion through art and community storytelling	Increased appreciation for the different cultures and histories of the diverse people of Cape Town as a contributor to greater social cohesion for the purpose of responding to acute shocks and chronic stresses that confront us.	Enabling action	Short	Inclusive	against and torture of child Target 10.2 By 2030, empow promote the social, economic and political inc all, irrespective of age, sex, disability, race, origin, religion or economic status
Action: 1.3.4 Develop programmes that foster welcoming neighbourhoods	Increased sense of belonging and acceptance for foreign nationals who choose to make Cape Town home, and a greater degree of social cohesion.	Enabling action	Medium	Inclusive	Target 10.2 By 2030, empow promote the social, econor political inclusion of all, irres of age, sex, disability, race, origin, religion or economic status
Goal 1.4: Promote a cultur	e of health that increases well-be	eing and decre	ases trauma		
Action: 1.4.1 Establish a food systems	Strengthen the Cape Town food system by focusing on improving	Flagship action	Medium	Redundant	Target 2.1 By 2030, end hu
programme to improve access to affordable and nutritious food	access to affordable and nutritious food for Capetonians, particularly those living in vulnerable communities, using high quality data and focused interventions.				in particular the poor and p in vulnerable situations, inc infants, to safe, nutritious a
programme to improve access to affordable	nutritious food for Capetonians, particularly those living in vulnerable communities, using high quality data	Enabling action	Short	Integrated	in particular the poor and t in vulnerable situations, inc infants, to safe, nutritious a sufficient food all year rour Target 3.4 By 2030, reduce third premature mortality fr communicable diseases th prevention and treatment
Action: 1.4.2 Scale up the Live Well Challenge through promotion and	nutritious food for Capetonians, particularly those living in vulnerable communities, using high quality data and focused interventions. More Capetonians participating in regular exercise and healthy eating, who thus have improved overall levels of health, with increased ability to confront the challenges of shocks	Enabling action	Short Medium	Integrated Robust	in particular the poor and p in vulnerable situations, inc infants, to sofe, nutritious ar sufficient food all year roun Target 3.4 By 2030, reduce third premature mortality fr communicable diseases th prevention and treatment promote mental health and being Target 3.5 Strengthen the p and treatment of substance
Action: 1.4.2 Scale up the Live Well Challenge through promotion and partnerships Action: 1.4.3 Increase the number of Matrix clinics in Cape To	 nutritious food for Capetonians, particularly those living in vulnerable communities, using high quality data and focused interventions. More Capetonians participating in regular exercise and healthy eating, who thus have improved overall levels of health, with increased ability to confront the challenges of shocks and stresses when they occur. Increased opportunities for Capetonians to access programmes to support treatment and recovery 	Ţ		-	Target 3.5 Strengthen the p and treatment of substanc including narcotic drug ab
programme to improve access to affordable and nutritious food Action: 1.4.2 Scale up the Live Well Challenge through promotion and partnerships Action: 1.4.3 Increase the number of Matrix clinics in Cape To wn Action 1.4.4 Utilise a screening tool to identify youth at risk	 Intritious food for Capetonians, particularly those living in vulnerable communities, using high quality data and focused interventions. More Capetonians participating in regular exercise and healthy eating, who thus have improved overall levels of health, with increased ability to confront the challenges of shocks and stresses when they occur. Increased opportunities for Capetonians to access programmes to support treatment and recovery from substance abuse. Improved information on adverse experiences affecting children, youth and their families for the purpose of identifying the most appropriate interventions that can be made to improve wellbeing and decrease trauma and prioritising scarce 	Enabling action Demonstrable action	Medium	Robust	 in particular the poor and p in vulnerable situations, inc infants, to safe, nutritious ar sufficient food all year roun Target 3.4 By 2030, reduce third premature mortality fr communicable diseases th prevention and treatment promote mental health and being Target 3.5 Strengthen the p and treatment of substance including narcotic drug ab harmful use of alcohol 16.1 Significantly reduce all of violence and related de

decreased carbon emissions.

원 142

NAME OF ACTION	DESIRED OUTCOME	TYPE OF ACTION	TIME FRAME	QUALITY	SDG ALIGNMENT	NAME OF ACTION D	DESIRED OUTCOME	TYPE OF ACTION	TIME FRAME	QUALITY	SDG ALIGNMENT
Action: 2.1.2 Collaborate with other spheres of government to ensure the safe and reliable operation of local trains	Increased confidence in a safe, reliable and efficient Metrorail as a commuting option for Capetonians and a reduction in vandalism and arson attacks, thus contributing to improved productivity, an increased number of train commuters and less traffic congestion.	Flagship action	Medium	Integrated	Target 11.2 By 2030, provide access to safe, affordable, accessible and sustainable transport systems for all, improving road safety, notably by expanding public transport, with special attention to the needs of those in vulnerable situations, women, children, persons with disabilities and older persons	Enhance partnerships for improved water governance and holistic water resilience in procession	trengthened relationships with arge water users in the Western Cape Water Supply System (WCWSS) and ongoing collaboration and engagement with civil society, academic, and business partners in the urban water system for the purpose of collective ownership of oles and responsibilities in water	Enabling action	Short	Inclusive	Target 6.5 By 2030, implement integrated water resources management at all levels, including through transboundary cooperatio as appropriate
Action: 2.1.3 Leverage data and mapping applications to improve integration of informal transportation systems	Improved integration of all forms of transport in Cape Town, with an emphasis on integrating informal minibus taxis with rail, bus, cycling and walking routes in order to bring down the cost of public transport and lure more commuters away from private cars.	Enabling action	Medium	Resourceful	Target 11.2 By 2030, provide access to safe, affordable, accessible and sustainable transport systems for all, improving road safety, notably by expanding public transport, with special attention to the needs of those in vulnerable situations, women, children, persons with disabilities and older persons	Action: 2.3.3 Ac	governance. Increased collective support by a range of stakeholders to clear ulien invasive vegetation from the catchments around the large dam ystem for the purpose of augmenting vater supply in the bulk water system.	Flagship action	Short	Resourceful	Target 6.4 By 2030, substantially increase water-use efficiency across all sectors and ensure sustainable withdrawals and supply of freshwater to address water scarcity and substantially reduce the number of people suffering from water scarcity
							he long-term health and ustainability of the Cape Flats Aquifer	Flagship action	Medium	Redundant	Target 6.4 By 2030, substantially increase water-use efficiency
Goal 2.2: Engage commu Action 2.2.1 Grow the Urban Regeneration	nities and the private sector to im Infrastructure improvements in large urban areas like CBDs, including transport linkages, safety	nprove public sp Enabling action		Integrated	Target 11.3 By 2030, enhance inclusive and sustainable urbanization and capacity for	through managed th aquifer recharge to	hrough the responsible recharge hereof as a complementary action o the limited abstraction from the aquifer to augment bulk water upplies.				across all sectors and ensure sustainable withdrawals and suppl of freshwater to address water scarcity and substantially reduce the number of people suffering fro
Programme to all parts of the city	enhancements, and trading and leisure spaces, created in partnership with local stakeholders, which result in multiple resilience dividends including improved safety and economic opportunities, and adaptive capabilities to flooding and heat waves.				participatory, integrated and sustainable human settlement planning and management in all countries	Create multiple coastal management forums n p	impowering partnerships between coastal stakeholders to co-own risks elated to impacts on the coast and surrounding infrastructure, and networks of resources able to both prepare for and respond to coastal hocks.	Enabling action	Medium	Inclusive	water scarcity Target 14.2 By 2020, sustainably manage and protect marine and coastal ecosystems to avoid significant adverse impacts, including by strengthening their resilience, and take action for their restoration in order to achieve
Action: 2.2.2 Address social ills and create opportunities in Manenberg through a youth and lifestyle campus	Increased economic opportunities and decreased social ills such as gangsterism, crime, violence, and substance abuse for the youth of Manenberg by way of improved place-making, infrastructure upgrades, and social support, which achieves multiple resilience	Flagship action	Medium	Inclusive	Target 11.3 By 2030, enhance inclusive and sustainable urbanization and capacity for participatory, integrated and sustainable human settlement planning and management in all countries	Action: 2.4.1 In Explore alternative, b	ved conditions, service delivery novative means of provision of pasic services in informal settlements	, and well-bein Demonstrable action	g in informa Medium	l settlements Resourceful	Target 11.3 By 2030, enhance inclusive and sustainable
Action 2.2.3 Roll-out the Precinct Management Model to multiple areas of Cape Town	dividends. Precincts which are improved in a sustainable manner to make them clean, safe, functional and attractive, increasing economic activity and decreasing crime in the area	Demonstrable action	Short	Innovative	Target 11.3 By 2030, enhance inclusive and sustainable urbanization and capacity for participatory, integrated and sustainable human settlement planning and management in all countries	financially feasible dia mechanisms of service re delivery in informal a	ncluding energy, water and waste ervices, that have multiple resilience dividends including empowering esidents, improving health outcomes and reducing the occurrence of hocks such as fire and flooding.				urbanization and capacity for participatory, integrated and sustainable human settlement planning and management in all countries
Action: 2.2.4 Rejuvenate our rivers and the spaces around them to create liveable urban waterways	Healthy, safe and productive urban waterways which produce multiple resilience dividends, including flood attenuation, new work and recreation opportunities, improved water quality and crime reduction.	Demonstrable action	Medium	Redundant	Target 6.6 By 2020, protect and restore water-related ecosystems, including mountains, forests, wetlands, rivers, aquifers and lakes	Co-design for informal settlement upgrading projects with local residents	impowered residents of informal ettlements working in collaboration with the City government and other societal partners to design acceptable, safe and dignified nformal settlement upgrading projects.	Enabling action	Short	Inclusive	Target 11.3 By 2030, enhance inclusive and sustainable urbanization and capacity for participatory, integrated and sustainable human settlement planning and management in all countries
Action: 2.2.5	Increased private investment and collaboration in the design and use	Enabling action	Short	Integrated	Target 11.7 By 2030, provide universal access to safe, inclusive	P	NOJOCI3.				coonnes
Establish a transversal public spaces work gr	of public spaces for the purpose of realising multiple resilience dividends,				and accessible, green and public spaces, in particular for women and	Goal 3.1: Foster green econo	omic growth				
oup	including adaptation to climate change and improved social cohesion.				children, older persons and persons with disabilities	Leverage the newly g	ncreased local manufacture of green technology by capitalising	Flagship Action	Short	Integrated	Target 8.2 Achieve higher levels of economic productivity through
Action 2.2.6 Use a resilience lens in the development of new District Plans	Improved robustness of District Plans for the purpose of better informing public and private investment initiatives that can adapt to and thrive in the context of relevant acute shocks and chronic stresses.	Enabling action	Medium	Robust	Target 11.3 By 2030, enhance inclusive and sustainable urbanization and capacity for participatory, integrated and sustainable human settlement planning and management in all countries	Special Economic C	on new local and regional market opportunities, with the associated creation of new jobs, particularly for Capetonians displaced from fading economic sectors.				diversification, technological upgrading and innovation, includi through a focus on highvalue added and labour-intensive secto
							An increase in public spending on green goods and services, ensuring	Enabling action	Medium	Resourceful	Target 12.7 Promote public procurement practices that are
Goal 2.3: Build climate res						procurement in supply	hat public procurement becomes ncreasingly environmentally and ocially responsible, thus contributing				sustainable, in accordance with national policies and priorities
Action: 2.3.1 Strengthen the capacity to interpret and integrate	Improved data and insights of likely climate change impacts and projections applicable to the	Enabling action	Short	Robust	Target 13.3 Improve education, awareness-raising and human and institutional capacity on climate	tc tr	o market innovation and potentially he increased local production and provision of green goods and				

and provision of green goods and services, with associated benefits for

job creation.

Action: 2.3.1 Strengthen the capacity to interpret and integrate climate impacts into planning Markov Climate change impacts and projections applicable to the city-region level for the purpose of improving the robustness of long-term planning, and the associated benefit of reducing vulnerability and increasing adaptive capacity to climate change.

awareness-raising and human and institutional capacity on climate change mitigation, adaptation, impact reduction and early warning

APE

NAME OF ACTION	DESIRED OUTCOME	TYPE OF ACTION	TIME FRAME	QUALITY	SDG ALIGNMENT
Action: 3.1.3 Develop eco-industrial parks using industrial symbiosis methodology	Improved resource efficiency, inclusive of materials, water, energy, logistics and expertise, within specific industrial areas using industrial symbiosis methodology, for the purpose of increasing resilience to resource constraints, and sustaining and creating jobs.	Demonstrable action	Medium	Resourceful	Target 9.4 By 2030, upgrade infrastructure and retrofit industries to make them sustainable, with increased resource-use efficiency and greater adoption of clean and environmentally sound technologies and industrial processes, with all countries taking action in accordance with their
Action: 3.1.4 Undertake a waste economy study to understand the opportunities of the circular economy	Detailed understanding of the multitude of waste streams in the city-region, including type, quantity, and projected changes over time, for the purpose of identifying risks to the sustainability of the waste service and new opportunities in the economy that can build resilience to resource constraints.	Enabling action	Short	Resourceful	respective capabilities Target 11.6 By 2030, reduce the adverse per capita environmental impact of cities, including by paying special attention to air quality and municipal and other waste management
Goal 3.2: Enable enterprise Action: 3.2.1	e development in the informal ec	onomy Flagship action	Medium	Resourceful	Target 8.3 Promote development-
Create informal economy activity hubs to support light	activity hubs which are supported by enabling zoning regulations where light manufacturing businesses can benefit from a pooling of resources.		Mealerri		oriented policies that support productive activities, decent job creation, entrepreneurship, creativity
manufacturing	benefit from a pooling of resources.				and innovation, and encourage the formalization and growth of micro-,small- and medium-sized enterprises, including through access to financial services
Action: 3.2.2 Develop an informal enterprise survey to gain richer data on the	Improved insights and knowledge about enterprise-level activity in the informal economy in Cape Town, including its value, opportunities	Enabling action	Short	Flexible	Target 8.2 Achieve higher levels of economic productivity through diversification, technological upgrading and innovation, including
informal economy	and challenges, for the purpose of designing interventions that will make the informal economy more resilient to stresses and shocks.				through a focus on highvalue added and labour-intensive sectors
Goal 3.3: Connect the wor Action: 3.3.1	rkforce with a changing econom A greater number of Capetonians	y Enabling action	Medium	Integrated	Target 4.4 By 2030, substantially
Expand the reach of digital literacy programmes so that	capable of participating in the digital economy as entrepreneurs, workers and customers, and able to adapt to		Mediom	inicgialea	increase the number of youth and adults who have relevant skills, including technical and vocational
Capetonians are able to adapt to rapid technological change Action: 3.3.2 Extend the incentivised	rapid change when it occurs, in order to build economic resilience. Increased retention of previously unemployed Capetonians through	Demonstrable action	Short	Resourceful	skills, for employment, decent jobs and entrepreneurship 8.5 By 2030, achieve full and productive employment and
employee retention programme	deliberate interventions by employers and NGOs including the provision of support networks.				decent work for all women and men, including for young people and persons with disabilities, and equal pay for work of equal value
Goal 3.4: Collaborate with	n business to achieve a resilient loo	cal economy			
Action: 3.4.1 Build a business commitment to resilience in the city	Increased commitment by businesses to partner with the City government in building resilience both for their businesses and their employees so that they can collectively and rapidly		Short	Integrated	Target 17.17 Encourage and promote effective public, public- private and civil society partnerships, building on the experience and resourcing strategies of partnerships
Action: 3.4.2 Promote Cape Town as resilient destination to visit and invest in	respond to shocks. Increased investor and visitor confidence in Cape Town as a destination as a result of global awareness of the city's efforts to understand its own risk profile and to build collective responses that strengthen urban resilience.	Enabling action	Short	Resourceful	Target 8.9 By 2030, devise and implement policies to promote sustainable tourism that creates jobs and promotes local culture and products

ISE 146

NAME OF ACTION	DESIRED OUTCOME	TYPE OF ACTION	TIME FRAME	QUALITY	SDG ALIGNMENT
Action: 4.1.6 Develop 'build back better' protocols for infrastructure damaged in shock events	Transversal commitments across City departments and other spheres of government that build infrastructure and homes in Cape Town to ensure that infrastructure damaged by shock events is built back stronger as well as supporting the recovery of vulnerable people.	Enabling action	Medium	Reflective	Target 9.4 By 2030, upgrade infrastructure and retrofit industries to make them sustainable, with increased resource-use efficiency and greater adoption of clean and environmentally sound technologies and industrial processes, with all countries taking action in accordance with their respective capabilities
Action: 4.1.7 Roll out simulations to prepare for shock events	Increased awareness of and preparation for a wide range of shock scenarios by a broad range of Capetonians resulting in improved business continuity and recovery plans.	Enabling action	Short	Robust	Target 13.3 Improve education, awareness-raising and human and institutional capacity on climate change mitigation, adaptation, impact reduction and early warning

Goal 4.2: Strengthen indivi	dual, household and community	resilience			
Action: 4.2.1 Develop and deploy the Neighbourhood Resilience Assessment	Greater awareness at a local level of shocks and vulnerabilities, more prepared communities for shock events, and the production of standardised data which will assist vulnerable groups to have a greater voice in Cape Town's resilience planning.	Flagship action	Short	Integrated	Target 1.5 By 2030, build the resilience of the poor and those in vulnerable situations and reduce their exposure and vulnerability to climate-related extreme events and other economic, social and environmental shocks and disasters
Action: 4.2.2 Expand the women and girls resilience programme	The empowerment of women and girls, particularly those living in vulnerable communities, with knowledge and skills that are important for surviving, adapting to, and thriving in the context of shock events.	Enabling action	Short	Inclusive	Target 1.5 By 2030, build the resilience of the poor and those in vulnerable situations and reduce their exposure and vulnerability to climate-related extreme events and other economic, social and environmental shocks and disasters
Action: 4.2.3 Deploy smart technology and predictive analytics to inform pre- and post- disaster planning	Better early warning systems for shock events and better information on response measures following shock events by utilising smart technology, empowered by stronger predictive analytics.	Enabling action	Medium	Integrated	Target 13.3 Improve education, awareness-raising and human and institutional capacity on climate change mitigation, adaptation, impact reduction and early warning
Action: 4.2.4 Launch the 'Be a Buddy' programme	Increased social networks, volunteerism and active citizenry that results in Capetonians pulling together in times of shock especially to support the most vulnerable residents.	Demonstrable action	Short	Redundant	Target 13.3 Improve education, awareness-raising and human and institutional capacity on climate change mitigation, adaptation, impact reduction and early warning

Goal 4.3: Encourage resp	onsible investment in household o	ind business res	ilience		
Action: 4.3.1 Launch a borehole data and owner awareness project	Responsible use of boreholes and well-points by private owners for the purpose of protecting and sustaining groundwater by using innovate data and awareness campaigns, and collective action during times of shock to leverage individual resources for the public good.	Demonstrable action	Medium	Redundant	Target 6.b Support and strengthen the participation of local communities in improving water and sanitation management
Action: 4.3.2 Launch a Property Assessed Clean Energy Project	Increased ability of households and businesses to build energy security for the purposes of improving resilience to load shedding with the associated benefit of improving Cape Town's contribution to mitigating GHG emissions.	Demonstrable action	Medium	Redundant	Target 7.2 By 2030, increase substantially the share of renewable energy in the global energy mix

Goal 4.4: Explore funding mechanisms for shock events

Action: 4.4.1 Lobby national government for budget

Increased ability of the City of Cape Enabling action Medium Town metropolitan municipality to, in cases of extreme emergency during government for budget flexibility for shock events for blowing a shock event, commit to unforeseeable and unavoidable expenditure for the purposes of protecting human life and improving adaptive responses of the city.

Target 11.b By 2020, substantially increase the number of cities and human settlements adopting and implementing integrated policies and plans towards inclusion, resource efficiency, mitigation and adaptation to climate change, resilience to disasters, and develop and implement, in line with the Sendai Framework for Disaster Risk Reduction 2015-2030, holistic disaster risk management at all levels

Resourceful

NAME OF ACTION	DESIRED OUTCOME	TYPE OF ACTION	TIME FRAME	QUALITY	SDG ALIGNMENT
Action: 4.4.2 Explore innovative insurance products for catastrophic shock events	Reach an understanding on the efficacy, viability and practicality of investing in innovative insurance products for catastrophic shock events such as long-term drought or city-wide flooding for the purpose of generating emergency funding, and use insights gained to determine whether or not such products should be pursued.	Enabling action	Medium	Resourceful	Target 11.b By 2020, substantially increase the number of cities and human settlements adopting and implementing integrated policies and plans towards inclusion, resource efficiency, mitigation and adaptation to climate change, resilience to disasters, and develop and implement, in line with the Sendai Framework for Disaster Risk Reduction 2015-2030, holistic disaster risk management at all levels
Goal 5.1: Develop and ap	prove portfolios of projects that n	naximise the res	ilience divide	end	
Action: 5.1.1 Screen for resilience in the management of capital project portfolios	Improved alignment of major infrastructure programmes so that the resilience dividend in the built urban environment is maximised over the long-term.	Flagship action	Medium	Robust	Target 11.b By 2020, substantially increase the number of cities and human settlements adopting and implementing integrated policies and plans towards inclusion, resource efficiency, mitigation and adaptation to climate change, resilience to disasters, and develop and implement, in line with the Sendai Framework for Disaster Risk Reduction 2015-2030, holistic disaster risk management at all levels
Action: 5.1.2 Maximise the resilience dividend at the project conceptualisation stage	Every project initiative in the City will have resilience planning as part of its methodological approach, thus increasing the opportunity for maximising the resilience dividends.	Enabling action	Medium	Robust	Target 11.b By 2020, substantially increase the number of cities and human settlements adopting and implementing integrated policies and plans towards inclusion, resource efficiency, mitigation and adaptation to climate change, resilience to disasters, and develop and implement, in line with the Sendai Framework for Disaster Risk Reduction 2015-2030, holistic disaster risk management at all levels
Goal 5.2: Mainstream resili	ence in decision-making				
Action: 5.2.1 Integrating resilience considerations into integrated risk management	Productive use of the data generated by the City's extensive Integrated Risk Management System to generate a multitude of new resilience-building actions and strong consideration by City risk champions of how the wide variety of shocks and stresses relevant to Cape Town can impact on operations.	Enabling action	Short	Integrated	Target 11.b By 2020, substantially increase the number of cities and human settlements adopting and implementing integrated policies and plans towards inclusion, resource efficiency, mitigation and adaptation to climate change, resilience to disasters, and develop and implement, in line with the Sendai Framework for Disaster Risk Reduction 2015-2030, holistic disaster risk management at all levels
Action: 5.2.2 Improving intergovernmental relations for resilience	Effective and streamlined intergovernmental relations for the purpose of building resilience to prioritised shocks and stresses, particularly where the effectiveness of Cape Town's responses relies on powers and competencies beyond the control of the City government.	Enabling action	Short	Integrated	Target 11.b By 2020, substantially increase the number of cities and human settlements adopting and implementing integrated policies and plans towards inclusion, resource efficiency, mitigation and adaptation to climate change, resilience to disasters, and develop and implement, in line with the Sendai Framework for Disaster Risk Reduction 2015-2030, holistic disaster risk management at all levels
Action: 5.2.3 Adaptive management capabilities for resilience	A cohort of leaders in the City government capable of managing in volatile, uncertain, complex and ambiguous environments, who are acutely aware of the shocks and stresses that confront Cape Town and how these affect their functional responsibilities, and who are committed to finding solutions to problems rooted in reflective learning and adaptation.	Enabling action	Short	Flexible	Target 11.b By 2020, substantially increase the number of cities and human settlements adopting and implementing integrated policies and plans towards inclusion, resource efficiency, mitigation and adaptation to climate change, resilience to disasters, and develop and implement, in line with the Sendai Framework for Disaster Risk Reduction 2015-2030, holistic disaster risk management at all levels

148

NAME OF ACTION	DESIRED OUTCOME	TYPE OF ACTION	TIME FRAME	QUALITY	SDG ALIGNMENT	ſ	NAME OF ACTION	DESIRED OUTCOME	TYPE OF ACTION	TIME FRAME	QUALITY	SDG ALIGNMENT
Action: 5.2.4	Improved decision-making for systems in stress based on trigger	Enabling action	Medium	Robust	Target 11.b By 2020, substantially increase the number of cities and		Goal 5.4: Monitor and eve	aluate resilience outcomes				
Improved decision- making for systems in st ress Action: 5.2.5	points that deliberately require consideration of whether alternative strategies or action plans need to be implemented in order to ensure the integrity of such systems	Enabling action	Medium	Inclusive	human settlements adopting and implementing integrated policies and plans towards inclusion, resource efficiency, mitigation and adaptation to climate change, resilience to disasters, and develop and implement, in line with the Sendai Framework for Disaster Risk Reduction 2015-2030, holistic disaster risk management at all levels Target 11.3 By 2030, enhance	E	Action: 5.4.1 Evaluate city-wide resilience by 2021	Provision of quality data and insights for the purpose of assessing progress in the attainment of resilience goals in the Resilience Strategy, to understand relative progression or regression of city-wide resilience over time, and to inform decision-making on new or amended programmes and projects.	Enabling action	Medium	Reflective	Target 11.b By 2020, subs increase the number of a human settlements adop implementing integrated and plans towards inclus resource efficiency, mitig adaptation to climate cl resilience to disasters, an and implement, in line w Sendai Framework for Di
Engage in inclusive public participation processes that empower Capetonians	participation and engagement that empower Capetonians to actively contribute to City decision-making processes, and which result in the co-design and co-ownership of projects and plans that have multiple resilience dividends.		Modorn		inclusive and sustainable urbanization and capacity for participatory, integrated and sustainable human settlement planning and management in all countries] t	Action: 5.4.2 Determine progress towards attainment of improved water resilience	Production of a fully populated city water resilience framework for Cape Town, outlining relative strengths and vulnerabilities of the city water system against the drivers of water resilience, for the purpose of supporting decision making.	Enabling action	Short	Reflective	Reduction 2015-2030, holi risk management at all le Target 11.b By 2020, subst increase the number of c human settlements adop implementing integrated and plans towards inclusiv resource efficiency, mitig adaptation to climate ch
Goal 5.3: Enhance knowled Action: 5.3.1 Use data for resilient	dge management and data-use Enhanced use of data science to improve decision support systems,	Flagship action	Short	Resourceful	Target 11.b By 2020, substantially increase the number of cities and							resilience to disasters, and c and implement, in line with Sendai Framework for Disast Reduction 2015-2030, holisti risk management at all leve
decision-making	helping to make more informed decisions in a future which is expected to be increasingly complex with regard to the intersection of shocks and stresses.				human settlements adopting and implementing integrated policies and plans towards inclusion, resource efficiency, mitigation and adaptation to climate change, resilience to disasters, and develop and implement, in line with the Sendai Framework for Disaster Risk Reduction 2015-2030, holistic disaster risk management at all levels	i	Action 5.4.3 Develop a vulnerability index for each ward in the city	Practical, data-driven insights into ward-level determinants of relative vulnerability to shocks and stresses for the purpose of improved planning and assignment of resources.	Enabling action	Medium	Reflective	Target 11.b By 2020, subs increase the number of a human settlements adop implementing integrated and plans towards inclusi resource efficiency, mitig adaptation to climate ch resilience to disasters, an and implement, in line wi Sendai Framework for Dis
Action: 5.3.2 Develop resilient technology platforms to enhance service delivery and improve cyber- security	Improved robustness of the transactional and analytical platforms that the City uses to conduct its business and deliver its services, in order to reduce the risk of cyberattack and promote new innovations.	Enabling action	Medium	Resourceful	Target 11.b By 2020, substantially increase the number of cities and human settlements adopting and implementing integrated policies and plans towards inclusion, resource efficiency, mitigation and adaptation to climate change, resilience to disasters, and develop and implement, in line with the Sendai Framework for Disaster Risk Reduction 2015-2030, holistic disaster risk management at all levels		Annexure 5					Reduction 2015-2030, hol risk management at all le
Action: 5.3.3 Utilise robust scenario planning for improved resilience	Improved anticipation of a multitude of futures when considering the development of strategies and plans for the purpose of developing resilient actions in the urban environment.	Enabling action	Short	Robust	Target 11.b By 2020, substantially increase the number of cities and human settlements adopting and implementing integrated policies and plans towards inclusion, resource efficiency, mitigation and adaptation to climate change, resilience to disasters, and develop and implement, in line with the Sendai Framework for Disaster Risk Reduction 2015-2030,holistic disaster risk management at all levels		up the urban environme important for all decision	resilient city enhance, preserve or build the be ent. Identifying the presence of t n-makers, both inside and outside v endeavours to identify and prom	hese qualities e of governme	and incorpo nt, that make	rating them in e decisions tha	to programmes and pr t impact on the city. Th
Action: 5.3.4 Conduct reflective learning after shock events	A culture of reflective learning after shock events to allow decision makers and affected stakeholders to outline what happened, how decisions were made and the consequences thereof, and lessons learnt - for the purpose of improving performance next time a similar shock occurs	Enabling action	Short	Reflective	Target 11.b By 2020, substantially increase the number of cities and human settlements adopting and implementing integrated policies and plans towards inclusion, resource efficiency, mitigation and adaptation to climate change, resilience to disasters, and develop and implement, in line with the Sendai Framework for Disaster Risk Reduction 2015-2030, holistic disaster risk management at all levels		Reflective Using past experiences to in future decisions.	oform Well-conceived, constructed managed systems.	altern	•	in response to	Integrated Bring together a range of a systems and institutions.
					ine management at an even		-``@`-	$\langle \! \! \! \! \rangle$				

Resourceful Recognising alternative ways to use resources.

Redundant Spare capacity, purposefully created to accommodate disruption.

RES 150



Inclusive Prioritise broad consultation to create a sense of shared ownership in decision-making.

Annexure 6

Alignment with other plans and strategies

	Pillar 1: Compassionate, holistically-healthy city	Pillar 2: Connected, climate-adaptive city	Pillar 3: Capable, job- creating city	Pillar 4: Collectively, shock-ready city	Pillar 5: Collaborative, forward-looking City
City Plans					
Integrated Development Plan (2017-2022)	0	0	0	0	0
Environmental Strategy (2017)		0	0	0	
Coastal Management Programme (2014)		0	0	0	
Municipal Disaster Risk Management Plan		0		0	0
Economic Growth Strategy (2013)	0		0		
Cape Town Energy and Climate Action Plan (2011)		0	0	0	
Organisational Development & Transformation Plan (2016)	0	0	0	0	0
Built Environment Performance Plan (2018/19)		0		0	0
Municipal Spatial Development Framework (2018-2023)	0	0	0	0	0
Social Development Strategy (2012)	0	0	0	0	
Integrated Waste Management Plan (2017-2022)		0	0		0
Water Services Development Plan (2017-2022)		0		0	0
Water Strategy (2019)		0	0	0	
Air Quality Management Plan (2017-2022)		0		0	
Comprehensive Integrated Transport Plan (2018-2023)		0	0	0	
Transit Orientated Development Strategic Framework (2016)		0	0	0	0
Medium Term Revenue and Expenditure Framework (2018/19 – 2021/2022)	0	0	0	0	0
Electricity Generation and Distribution Plan (2017 – 2022)		0	0	0	0
Alcohol and other Drug Strategy (2014 – 2017)	0				
Integrated Human Settlements Plan	0	0		0	0
Transversal Youth Development Strategy (2015)	0		0		
Travel Demand Management Strategy (2017)		0	0		

			Diller 2. Consolution into		
	Pillar 1: Compassionate, holistically-healthy city	Pillar 2: Connected, climate-adaptive city	Pillar 3: Capable, job- creating city	Pillar 4: Collectively, shock-ready city	Pillar 5: Collaborative, forward-looking City
Provincial Plans					
Cape Metro District Health Plan (2018/19- 2020/21)	0			0	0
Healthcare 2030 Framework (2014)					
OneCape2040 (2012)	0	0	0		0
Project Khulisa (2015)		0	0		0
Western Cape Climate Change Response Strategy (2014)	0	0		0	0
Western Cape Disaster Management Framework (2007)	0	0		0	0
Western Cape Government Green Economy Strategy Framework		0	0		0
Western Cape Provincial Strategic Plan (2014-2019)	0	0	0	0	0
Western Cape Strategic Framework for Fire and Burn Injury Prevention	0	0		0	0
National Plans					
(draft) National Climate Adaptation Strategy (2019)	0	0	0	0	0
National Development Plan (2012)	0	0	0	0	0
National Disaster Management Framework (2005)	0	0		0	0
New Growth Path Framework (2010)		0	0		0
International Plans					
UN Sendai Framework for Disaster Risk Reduction (2015)	0	0		0	0
UN Sustainable Development Goals (2015)	0	0	0	0	0

Several strategies and plans that contribute to building resilience in Cape Town are already being implemented. These strategies and plans emanate from all three spheres of government, National, Provincial and Local. Besides newly identified resilience-building actions, the Strategy in some cases augments resilience-building actions identified in other plans by elevating them to demonstrable or "flagship" actions. Significantly, the Resilience Strategy attempts to influence future iterations of current plans and strategies to ensure that they account for building resilience. This is done by identifying certain actions intended to mainstream resilience in decision-making. The table above shows the alignment between the Resilience Strategy and the City's most relevant strategies and plans.

Annexure 8 List of abbreviations

100RC	100 Resilient Cities
ACE	adverse childhood experience
BEPP	Built Environment Performance Plan
CAP	Community Action Plan
CBO	community-based organisation
CBD	central business district
CID	city improvement district
CoLab	Collaboration Laboratory
CRF	City Resilience Framework
CRI	City Resilience Index
CRO	Chief Resilience Officer
CWRF	City Water Resilience Framework
DRM	Disaster Risk Management/ Disaster Response Management
ECD	early childhood development
EPWP	Expanded Public Works Programme
FPO	facility protection officer
GBV	gender-based violence
GHG	greenhouse gas
GIS	Geospatial Information System
IDP	Integrated Development Plan
IPP	independent power producer
IPV	inter-personal violence
KTU	Knowledge Translation Unit
MFMA	Municipal Finance Management Act
MURP	Mayoral Urban Regeneration Programme
NCD	non-communicable disease
NGO	non-governmental organisation
NST	Neighbourhood Safety Team
PACE	Property Assessed Clean Energy
PACK	Practical Approach to Care Kit
PRA	Preliminary Resilience Assessment
PRASA	Passenger Rail Agency of South Africa
RFI	request for information
SAPS	South African Police Service
SDG	Sustainable Development Goals
SEZ	special economic zone
SMME	small, medium and micro-sized enterprises
SRA	Special Ratings Area
SRO	school resource officer
SSEG	Small-scale embedded generation
StatsSA	Statistics South Africa
TOD	transit oriented development
WCG	Western Cape Provincial Government
WCWSS	Western Cape Water Supply System

Annexure 9 End notes

- New, M; Otto, F; & Wolski, P. (2018), 'Global warming has already raised the risk of more severe droughts in Cape Town'. Conversation, 19 December. Available at: http://theconversation.com/globalwarming-has-already-raised-the-risk-of-more-severe-droughts-in-capetown-107625. [Accessed 7 March 2019].
- 2 "Vulnerable households or communities" means the households or communities that are most likely to be impacted severely by a particular stress or shock experienced in the city.
- 3 The IDP definition refers to 'grow'. After consideration of inputs during stakeholder consultation during the development of this strategy it was decided that the word 'thrive' was more appropriate. In future iterations of the IDP it will be recommended that the IDP definition falls line with the definition in the Resilience Strategy
- 4 100 Resilient Cities (2019). Home Page. Available at: http:// www.100resilientcities.org (Accessed 11 January 2019)
- 5 Ibid
- 6 City of Cape Town (2017). 'Five-year Integrated Development Plan: July 2017 to June 2022'. City of Cape Town.
- 7 Bridgett-Jones, S (2017). 'Valuing the resilience dividend: A new way forward'. Zilient.org, 2 August. Available at: https://www.zilient.org/article/ valuing-resilience-dividend-new-way-forward (Accessed 14 January 2019)
- 8 City of Cape Town, (2018), 'Preliminary Resilience Assessment for Cape Town'. Available at: http://resource.capetown.gov.za/documentcentre/ Documents/City%20research%20reports%20and%20review/CCT%20 PreliminaryResilienceAssessment.pdf. [Accessed: 27 June 2019].
- 9 Woody, C. (2019), 'These were the 50 most violent cities in the world in 2019', BusinessInsider. 12 March. Available at: https://www.businessinsider. com/most-violent-cities-in-the-world-in-2018-2019-3?IR=T [Accessed: 27 June 2019]
- 10 Poverty in this context refers to households earning less than R3500 per month. This excludes households with an unspecified income.
- 11 City of Cape Town (2000). '2018 State of Cape Town'. Available at: http://resource.capetown.gov.za/documentcentre/Documents/City%20 research%20reports%20and%20review/State%20of%20Cape%20Town%20 2018.pdf. [Accessed: 23 June 2019]
- 12 Tom Tom (2016). 'Tom Tom Traffic Index'. Available at: https://www.tomtom.com/en_gb/trafficindex/ list?citySize=LARGE&continent=ALL&country=ALL [Accessed: 20 January 2019]
- 13 De Villiers, J. (2018), 'How Cape Town avoided Day Zero and cut its water usage by 50% in 3 years – it took Melbourne 12 years to do the same', Business Insider, 7 March. Available at: https://www.businessinsider.co.za/ how-cape-town-cut-its-water-usage-by-50-in-3-years-it-took-melbourne-12-years-to-do-the-same-2018-3 [Accessed: 21 January 2019]
- 14 Wolski, P (2018), 'Fact are few, opinions are plenty...on drought severity again', CSAG. 22 January. Available at: http://www.csag.uct. ac.za/2018/01/22/facts-are-few-opinions-plenty-on-drought-severityagain/ [Accessed 20 January 2019].
- 15 City of Cape Town (2016). 'City's Mayco recommends implementation of Level 3 water restrictions', City of Cape Town, 18 October. Available at: http://www.capetown.gov.za/Media-and-news/City's%20Mayco%20 recommends%20implementation%20of%20Level%203%20water%20 restrictions. [Accessed 21 January 2019]
- 16 Moody's 2018. 'Moody's confirms ratings for City of Cape Town with a negative outlook', Moneyweb. https://www.moneyweb.co.za/mny_sens/ city-of-cape-town-metr-municipality-moodys-confirms-ratings-for-city-ofcape-town-with-a-negative-outlook/ [Accessed 28 June 2019]
- 17 StatsA (2018), '2018 Mid-year Population Estimates', Statistics South Africa. Available at: http://www.statssa.gov.za/publications/P0302/ P03022018.pdf. [Accessed: 21 January 2019].
- 18 This is the percentage of households with a monthly income of R3 500 or less. Source: 2017 General Household Survey, Statistics South Africa
- StatsSA (2018), '2017 General Household Survey', Statistics South Africa. Available at: http://www.statssa.gov.za/publications/P0318/P03182017. pdf. [Accessed 21 January 2019].
- 20 StatsSA (2018), 'Quarterly Labour Force Survey Quarter 4: 2018', Statistics South Africa, 31 July. Available at: http://www.statssa.gov.za/ publications/P0211/P02114thQuarter2018.pdf [Accessed: 28 February 2019]
- 21 StatsSA (2018), '2018 Mid-year Population Estimates', Statistics South Africa. Available at: http://www.statssa.gov.za/publications/P0302/ P03022018.pdf. [Accessed: 21 January 2019].
- 22 New7Wonders (2019), 'New Seven Wonder of Nature'. Available at: https://nature.new7wonders.com/ [Accessed 20 January 2019].
- 23 Stats SA (2018), 'Mid-year population estimates 2018', Statistics South Africa. Available at: http://www.statssa.gov.za/publications/P0302/ P03022018.pdf [Accessed 20 January 2019]
- 24 After reflecting on the data emanating from our extensive engagement sessions with citizens and experts from across the city in Phase we identified four Enablers and four Discovery Areas which would underpin

the development of Cape Town's Resilience Strategy. These Enablers and Discovery Areas cover a variety of themes but were framed in order to focus on the connections between the themes in order to build resilience. Importantly the Enablers are seen as transversal issues which each have an impact in some way on each of the individual Discovery Areas. As such, each Discovery Area was considered during Phase 2 taking into consideration the empowering possibilities of the relevant Enabler or Enablers.

- 25 MentalHealth.gov (2019), 'What is mental health?', MentalHealth.gov. Available at: https://www.mentalhealth.gov/basics/what-is-mentalhealth. [Accessed 29 January 2019].
- 26 Health Systems Trust. (2016). South African Health Review 2016. Cape Town. https://pmhp.za.org/wp.../SAHR2016_chapter13_Integrating_ mental_health.pdf. This study remains the main source of mental health prevalence data for South Africa. There is limited Western Cape or Cape Town specific prevalence data.
- 27 For more recent study see health Systems Trust, "Integrating mental health into South Africa's health system: current status and way forward." In the South African Health Review 2016, pp153-163
- 28 In 2018 especially, the plight of depression among Black African males was highlighted by two suicides – that of Prof Mayosi at UCT and local hiphop artist HHP.
- 29 Patrick Corrigan et al, 2015. Do the Effects of Antistigma Programs Persist Over Time? Findings From a Meta-Analysis. Psychiatric Services 2015; 66:543–546; doi: 10.1176/appi.ps.201400291
- 30 Freeman et al., 1994; Ensink and Robertson, 1999.
- 31 Sorsdahl KR, et al. 2010, Explanatory models of mental disorders and treatment practices among traditional healers in Mpumulanga, South Africa. African Journal of Psychiatry • September 2010
- 32 For more recent study see health Systems Trust, "Integrating mental health into South Africa's health system: current status and way forward." In the South African Health Review 2016, pp153-163
- 33 SAHistory Online (2019), 'Xenophobic violence in democratic South Africa'. Available: https://www.sahistory.org.za/article/xenophobicviolence-democratic-south-africa. [Accessed 28 June 2019].
- 34 Sheik, S, Evans, J, Morden, E. & Coetzee, D. (2016). 'Non-communicable diseases in the Western Cape: Burden of disease update', Available at: https://www.westerncape.gov.za/assets/departments/health/burden_of_ disease_update_ncds_.pdf. [Accessed: 4 March 2019].
- 35 Tom Tom (2016). 'Tom Tom Traffic Index'. Available at: https://www.tomtom.com/en_gb/trafficindex/ list?citySize=LARGE&continent=ALL&country=ALL [Accessed: 20 January 2019]
- 36 City of Cape Town (2019), 'Rail enforcement unit on the right track'. City of Cape Town, 9 January. Available at: http://www.capetown.gov.za/ Media-and-news/Rail%20Enforcement%20Unit%20on%20the%20right%20 track [Accessed: 21 January 2019]
- 37 Isaacs, L. & Smith (2018), G-L, 'Metrorail resumes limited service on CT Central Line after six-week suspension', EWN website, 21 February. Available at: http://ewn.co.za/2018/02/21/metrorail-resumes-limitedservice-on-ct-central-line-after-6-week-suspension. [Accessed: 21 January 2019]
- 38 City of Cape Town (2019), 'Rail enforcement unit on the right track'. City of Cape Town, 9 January. Available at: http://www.capetown.gov.za/ Media-and-news/Rail%20Enforcement%20Unit%20on%20the%20right%20 track [Accessed: 21 January 2019]
- 39 City of Cape Town (2017), 'Cape Town's transport picture 2016', TDA website. Available at: https://www.tda.gov.za/docs/ categories/1759/6978_Transport_Picture_2017_05122017.pdf. [Accessed 21 January 2019].
- 40 City of Cape Town (2015), 'Capetonians' future mobility relies on integration of MyCiti service, trains, GABS and minibus-taxis', TDA website, 19 October. Available at: https://www.tda.gov.za/en/news-and-events/ press-releases/articles/capetonians-future-mobility-relies-on-integrationof-myciti-service-trains-gabs-and-minibus-taxis/article-copy/ [Accessed: 21 January 2019]
- 41 Taylor, A. (2019), 'Climate information for building climate resilient cities in South Africa', A report prepared under the partnership between African Centre for Cities and National Treasury's City Support Programme.
- 42 Cooney, C. (2012), 'Downscaling climate models: Sharpening the focus on high level changes', Environmental Health Perspect, 1 January. Available at: https://www.ncbi.nlm.nih.gov/pmc/articles/PMC3261962/ [Accessed: 2 March 2019].
- 43 The Nature Conservancy (2018), 'The Greater Cape Town Water Fund: Assessing the Return on Investment for Ecological Infrastructure Restoration', November. Available at: https://www.nature.org/content/ dam/tnc/nature/en/documents/GCTWF-Business-Case_2018-11-14_Web. pdf [Accessed: 2 March 2019].
- 44 Ibid
- 45 City of Cape Town (2014), 'Integrated Coastal Management Policy of City of Cape Town', Available at: http://resource.capetown.gov.

za/documentcentre/Documents/Bylaws%20and%20policies/CCT_ Integrated_Coastal_Management_Policy_2014-09.pdf. [Accessed: 3 March 2019].

46 Ibid

- 47 StatsSA (2018), 'Quarterly Labour Force Survey Quarter 4: 2018', Statistics South Africa, 31 July. Available at: http://www.statssa.gov.za/ publications/P0211/P02114thQuarter2018.pdf [Accessed: 28 February 2019]
- 48 Ibid
- 49 Economist (2016), 'The dollar's strength is a problem for the world', Economist, 3 December. Available at: https://www.economist.com/ finance-and-economics/2016/12/03/the-dollars-strength-is-a-problem-forthe-world. [Accessed: 28 January 2019].
- 50 Zumbrun, J. (2018), 'IMF lowers global growth forecasts for 2018 and 2019', The Wall Street Journal, 8 October. Available at: https://www.wsj.com/ articles/imf-lowers-global-growth-forecasts-for-2018-and-2019-1539048878 [Accessed: 29 January 2019].
- 51 BizNews (2018), 'The trade war: what is means for emerging markets'. BizNews, 6 December. Available at: https://www.biznews.com/ sponsored/2018/12/06/china-trade-war-emerging-market. [Accessed: 29 January 2019].
- 52 Ibid
- 53 Sustainable Livelihood Consultants (2015), 'City of Cape Town informal economy development study and output review'.
- 54 SALGA (2012), 'Making the informal economy visible'
- 55 Damania, R, et al (2017). 'Unchartered waters: The new economy of water scarcity and variability', World Bank, Washington DC. Available at: https://openknowledge.worldbank.org/handle/10986/28096. [Accessed: 3 March 2019]
- 56 Naidoo, R. (2019), 'Capacity building programme for employment promotion – To be report: Digital skills for the future', A report commissioned for the Western Cape digital skills shared agenda for action.
- 57 WEF (2018), 'Readiness for the future of production report 2018', WEF, Available at: http://www3.weforum.org/docs/FOP_Readiness_ Report_2018.pdf. [Accessed: 10 March 2019]
- 58 Unconventional Economist (2017), 'The biggest risk from technological change is inequality', Macrobusiness. Available at: https://www. macrobusiness.com.au/2017/01/biggest-risk-technological-changeinequality/. [Accessed: 10 March 2018]
- 59 Craffert, L. & Visser, K. (eds) (2018), 'Western Cape Digital Skills Shared Agenda for Action'.
- 60 Sicetsha, A. (2018), 'The winning city: Cape Town voted as Africa's technology capital', The South African, 1 August. Available at: https:// www.thesouthafrican.com/cape-town-voted-tech-capital/. [Accessed: 10 March 2019].
- 61 Craffert, L. & Visser, K. (eds) (2018), 'Western Cape Digital Skills Shared Agenda for Action'.
- 62 Smith, C. (2018), 'Drought impact already reflects in hotel bookings – survey', Fin24, 25 March. Available at: https://www.fin24.com/ Economy/drought-impact-already-reflects-in-cape-town-hotel-bookingssurvey-20180322. [Accessed 6 March 2019]
- 63 Reuters (2018), 'Cape Town faces severe economic troubles over drought – Moody's', EWN, 12 March. Available at: https://ewn.co.za/2018/03/12/ cape-town-faces-severe-economic-troubles-over-drought-moody-s [Accessed: 6 March 2019]
- 64 Winde, A. (2018), 'Western Cape shows positive business confidence sentiment', Statement by the WC Minister of Economic Opportunities, 14 March. Available at: https://www.westerncape.gov.za/news/westerncape-shows-positive-business-confidence-sentiment. [Accessed: 6 March 2019].
- 65 Bosman, K. (2019), 'The four Brexit scenarios for South African exports', Daily Maverick. 5 April 2019. Available at: https://www.dailymaverick. co.za/article/2019-04-05-the-four-brexit-scenarios-for-south-africanexports/ [Accessed: 27 June 2019].
- 66 The specific plans are: Wildfire; Human Communicable Disease Outbreak; Pest Infestation; Earthquake; Cosmic Impact; Flooding and storms; Climate change and coastal zone process; Social Disorder; Aerial cableway incident; Koeberg Nuclear Power Station radiological release; Accidental hazmat release; Coastal oil spill.
- 67 City of Cape Town (2015), 'Municipal Disaster Risk Management Plan', City of Cape Town. Available at: http://resource.capetown.gov.za/ documentcentre/Documents/City%20strategies,%20plans%20and%20 frameworks/Municipal%20Disaster%20Risk%20Management%20(DRM)%20 Plan.pdf. [Accessed: 12 March 2019].
- 68 WEF (2018), 'Global Risks Report 2018: 13th edition', Word Economic Forum. Available at: http://www3.weforum.org/docs/WEF_GRR18_Report. pdf. [Accessed: 4 March 2019]
- 69 Wikipedia (2018), '2018 Atlanta cyberattack', Wikipedia. Available at: https://en.wikipedia.org/wiki/2018_Atlanta_cyberattac. [Accessed: 4 March 2019]
- 70 Regan, H & Westcott, B. (2018). 'Australia suffers through searing temperatures as heatwave reach its peak', CNN, 18 January. Available at: https://edition.cnn.com/2019/01/18/australia/australia-heat-wavepeak-intl/index.html. [Accessed: 5 March 2019].
- 71 Engelbrecht, F. & Malherbe, J. (2019), 'Projects of future climate change over the southwestern Cape', a presentation as part of the project update on the Hazard, Vulnerability and Risk Assessment Study for Cape Town, 18 January 2019.

- 72 IOL reporter (2018). 'South Africans losing R2.2bn a year to cyberattacks', IOL, 21 June. Available at: https://www.iol.co.za/capeargus/news/southafricans-losing-r22-billion-a-year-to-cyber-attacks-15601682 [Accessed 5 March 2019].
- 73 Fin24 reporter (2016), De Lille: Let Cape Town buy Eskom's unwanted IPP energy', Fin24, 26 July. Available at: https://www.fin24.com/Economy/ de-lille-let-cape-town-buy-eskoms-unwanted-ipp-energy-20160726 [Accessed: 7 March 2019].
- 74 Yelland, C. (2017), 'Cape Town takes government to court in bid to buy electricity from IPPs', Fin24, 7 August. Available at: https://www.fin24. com/Economy/Eskom/cape-town-takes-govt-to-court-in-bid-to-buyelectricity-from-ipps-20170807. [Accessed 7 March 2019].
- 75 Reynolds, G. (2017). 'Hurricane Harvey revealed the awesome power of real America' USA Today, 5 September, Available at: https://www. usatoday.com/story/opinion/2017/09/05/hurricane-harvey-houstonflood-demonstrates-power-ordinary-americans-glenn-harlan-reynoldscolumn/631375001/. [Accessed: 6 March 2019].
- 76 Singh, A. (2009) Speech at the International Conference on Gender and Disaster Risk Reduction. April 20-22, 2009. Beijing, China.
- 77 Aguilar, L. (2009), 'How natural disasters affect women', IUCN, 17 June. Available at: https://www.iucn.org/content/how-natural-disasters-affectwomen. [Accessed: 6 March 2019].
- 78 Sterrett, C. (2016), 'Enhancing resilience through Gender Equality', Care. Available at: https://www.care.org.au/wp-content/uploads/2016/06/ REPORT_Gender_Equality_Enhancing_Resiliance.pdf [Accessed: 7 March 2019]
- Jack, K, Visser, m, Robertson, E & Berger K. (2019), 'Day Zero understanding responses to the water crisis', a report published by J-Pal and UCT.
- 80 IFRC (2007), 'Addressing discrimination in disasters', IFRC, Available at: http://www.ifrc.org/en/news-and-media/opinions-and-positions/opinionpieces/2007/addressing-discrimination-in-disasters/. [Accessed: 7 March 2019].
- 81 Jack, K, Visser, m, Robertson, E & Berger K. (2019), 'Day Zero understanding responses to the water crisis', a report published by J-Pal and UCT.
- 82 GreenCape (2018), 'Guidelines for small scale embedded generation in Western Cape municipalities', GreenCape, Available at: https://www. greencape.co.za/content/small-scale-embedded-generation-ssegresource-pack/. [Accessed: 10 March 2019].
- 83 US Department of Energy (2019), 'Property Assessed Clean Energy Programs', Department of Energy. Available at: https://www.energy. gov/eere/slsc/property-assessed-clean-energy-programs. [Accessed 10 March 2019].
- 84 Ralph, O. (2018), 'Catastrophe bond losses force investors to reassess risk', FT, 29 November. Available at: https://www.ft.com/ content/9dc2441c-f23a-11e8-9623-d7f9881e729f. [Accessed: 9 March 2019].
- 85 Republic of South Africa (2005), 'Intergovernmental Framework Act (No. 13 of 2005)', Government Gazette (Vol 482, 15 August 2005).
- 86 Holling, C.S. (1978). 'Adaptive Environmental Assessment and Management'. Wiley, London. Reprinted by Blackburn Press in 2005
- 87 Wikipedia (2019), 'Data science', Wikipedia. Available at: https:// en.wikipedia.org/wiki/Data_science. [Accessed: 10 March 2019].
- 88 The CRI shares the same drivers of resilience as the CRF, although the descriptions are slightly different.
- 89 City of Cape Town (2018), 'Preliminary Resilience Assessment for Cape Town'. City of Cape Town. Available at: https://resource.capetown.gov. za/documentcentre/Documents/City%20research%20reports%20and%20 review/CCT%20PreliminaryResilienceAssessment.pdf. [Accessed 20 January 2019]



